

INTERNATIONAL TELECOMMUNICATION UNION



OF ITU



SERIES X: DATA NETWORKS AND OPEN SYSTEM COMMUNICATIONS

OSI networking and system aspects – Abstract Syntax Notation One (ASN.1)

Information technology – ASN.1 encoding rules: Specification of Basic Encoding Rules (BER), Canonical Encoding Rules (CER) and Distinguished Encoding Rules (DER)

ITU-T Recommendation X.690

ITU-T X-SERIES RECOMMENDATIONS DATA NETWORKS AND OPEN SYSTEM COMMUNICATIONS

PUBLIC DATA NETWORKSServices and facilitiesX.1–X.19InterfacesX.20–X.49Transmission, signalling and switchingX.50–X.89Network aspectsX.90–X.149MaintenanceX.150–X.179Administrative arrangementsX.180–X.199OPEN SYSTEMS INTERCONNECTIONModel and notationX.200–X.209Service definitionsX.210–X.219Connection-mode protocol specificationsX.220–X.229Connectionless-mode protocol specificationsX.240–X.259Protocol IdentificationX.260–X.269Securice definitionsX.210–X.219Connection-mode protocol specificationsX.240–X.259Protocol IdentificationX.260–X.269Security ProtocolsX.270–X.279Layer Managed ObjectsX.280–X.289Conformance testingX.290–X.299INTERWORKING BETWEEN NETWORKSX.300–X.349Satellite data transmission systemsX.350–X.369IP-based networksX.370–X.399DIRESAGE HANDLING SYSTEMS SOPX.400–X.629EfficiencyX.600–X.629EfficiencyX.600–X.629SettificincyX.600–X.629Solt MANGEMENTX.680–X.639OSI MANGEMENTX.680–X.639Systems Management framework and architectureX.700–X.709Management Communication Service and ProtocolX.710–X.719Management functions and ODMA functionsX.730–X.739		
InterfacesX.20–X.49Transmission, signalling and switchingX.50–X.89Network aspectsX.90–X.149MaintenanceX.150–X.179Administrative arrangementsX.180–X.199OPEN SYSTEMS INTERCONNECTIONX.200–X.209Service definitionsX.210–X.219Connection-mode protocol specificationsX.220–X.229Connection-mode protocol specificationsX.220–X.229Connection-mode protocol specificationsX.230–X.239PICS proformasX.240–X.259Protocol IdentificationX.270–X.279Layer Managed ObjectsX.280–X.289Conformance testingX.290–X.299INTERWORKING BETWEEN NETWORKSUGeneralX.300–X.349Satellite data transmission systemsX.350–X.369IP-based networksX.370–X.399DIRECTORYX.600–X.629Solt HANDLING SYSTEM ASPECTSUNetworkingX.600–X.629EfficiencyX.601–X.639Quality of serviceX.640–X.649Naming, Addressing and RegistrationX.650–X.679Abstract Syntax Notation One (ASN.1)X.680–X.699OSI MANAGEMENTUSystems Management framework and architectureX.700–X.709Management Ommunication Service and ProtocolX.710–X.719Structure of Management InformationX.720–X.729		
Transmission, signalling and switchingX.50–X.89Network aspectsX.90–X.149MaintenanceX.150–X.179Administrative arrangementsX.180–X.199OPEN SYSTEMS INTERCONNECTIONX.200–X.209Service definitionsX.210–X.219Connection-mode protocol specificationsX.220–X.229Connectionless-mode protocol specificationsX.230–X.239PICS proformasX.240–X.259Protocol IdentificationX.260–X.269Security ProtocolsX.270–X.279Layer Managed ObjectsX.280–X.288Conformance testingX.290–X.299INTERWORKING BETWEEN NETWORKSX.300–X.349GeneralX.300–X.349Satellite data transmission systemsX.350–X.366IP-based networksX.300–X.399MESSAGE HANDLING SYSTEMS ASPECTSX.400–X.499OSI NETWORKING AND SYSTEM ASPECTSX.600–X.629EfficiencyX.600–X.629EfficiencyX.600–X.629OSI MANAGEMENTX.600–X.619OSI MANAGEMENTX.600–X.619Maning, Addressing and RegistrationX.650–X.679Management famework and architectureX.700–X.709Management formation Service and ProtocolX.710–X.719Structure of Management InformationX.720–X.729	Services and facilities	X.1–X.19
Network aspectsX.90–X.149MaintenanceX.150–X.179Administrative arrangementsX.180–X.199OPEN SYSTEMS INTERCONNECTIONWodel and notationModel and notationX.200–X.209Service definitionsX.210–X.219Connection-mode protocol specificationsX.220–X.229Connection-mode protocol specificationsX.240–X.259Protocol IdentificationX.260–X.269Security ProtocolsX.270–X.279Layer Managed ObjectsX.280–X.289Conformance testingX.280–X.289INTERWORKING BETWEEN NETWORKSX.300–X.349GeneralX.300–X.349Satellite data transmission systemsX.350–X.369IP-based networksX.370–X.399MESSAGE HANDLING SYSTEMSX.400–X.499DIRECTORYX.600–X.629Sol INETWORKING AND SYSTEM ASPECTSX.600–X.629NetworkingX.600–X.629EfficiencyX.640–X.649Quality of serviceX.640–X.649Naming, Addressing and RegistrationX.650–X.679 MASTAC Syntax Notation One (ASN.1) X.680–X.699OSI MANAGEMENTTSystems Management framework and architectureX.700–X.709Management Ommunication Service and ProtocolX.710–X.719Structure of Management InformationX.720–X.729	Interfaces	X.20–X.49
MaintenanceX.150-X.179Administrative arrangementsX.180-X.199OPEN SYSTEMS INTERCONNECTIONModel and notationX.200-X.209Service definitionsX.210-X.219Connection-mode protocol specificationsX.220-X.229Connectionless-mode protocol specificationsX.230-X.239PICS proformasX.240-X.259Protocol IdentificationX.260-X.269Security ProtocolsX.270-X.279Layer Managed ObjectsX.280-X.289Conformance testingX.200-X.269NTERWORKING BETWEEN NETWORKSX.200-X.269GeneralX.300-X.349Satellite data transmission systemsX.350-X.369IP-based networksX.370-X.399MESSAGE HANDLING SYSTEMSX.400-X.499DIRECTORYX.500-X.629OSI NETWORKING AND SYSTEM ASPECTSX.600-X.629RetworkingX.600-X.629EfficiencyX.630-X.639Quality of serviceX.640-X.649Naming, Addressing and RegistrationX.650-X.679OSI MANAGEMENTX.680-X.699OSI MANAGEMENTX.680-X.699OSI MANAGEMENTX.680-X.699OSI MANAGEMENTX.680-X.699OSI MANAGEMENTX.600-X.709Management framework and architectureX.700-X.709Management framework and architectureX.700-X.709Management framework and architectureX.700-X.719Structure of Management InformationX.720-X.729	Transmission, signalling and switching	X.50–X.89
Administrative arrangementsX.180–X.199OPEN SYSTEMS INTERCONNECTIONVModel and notationX.200–X.209Service definitionsX.210–X.219Connection-mode protocol specificationsX.220–X.229Connectionless-mode protocol specificationsX.230–X.239PICS proformasX.240–X.259Protocol IdentificationX.260–X.269Security ProtocolsX.270–X.279Layer Managed ObjectsX.280–X.288Conformance testingX.280–X.289Conformance testingX.230–X.239INTERWORKING BETWEEN NETWORKSVGeneralX.300–X.349Satellite data transmission systemsX.350–X.369IP-based networksX.370–X.399MESSAGE HANDLING SYSTEMSX.400–X.499DIRECTORYX.500–X.639OSI NETWORKING AND SYSTEM ASPECTSX.600–X.629EfficiencyX.600–X.649Naming, Addressing and RegistrationX.650–X.679Abstract Syntax Notation One (ASN.1)X.680–X.699OSI MANAGEMENTVSystems Management framework and architectureX.700–X.709Management framework and architectureX.700–X.709Management InformationX.720–X.729	Network aspects	X.90-X.149
OPEN SYSTEMS INTERCONNECTIONModel and notationX.200-X.209Service definitionsX.210-X.219Connection-mode protocol specificationsX.220-X.229Connectionless-mode protocol specificationsX.230-X.230PICS proformasX.240-X.259Protocol IdentificationX.260-X.269Security ProtocolsX.270-X.279Layer Managed ObjectsX.280-X.289Conformance testingX.200-X.299INTERWORKING BETWEEN NETWORKSX.300-X.349GeneralX.300-X.349Satellite data transmission systemsX.350-X.369IP-based networksX.370-X.399MESSAGE HANDLING SYSTEMSX.400-X.499DIRECTORYX.600-X.629EfficiencyX.600-X.639Quality of serviceX.640-X.649Naming, Addressing and RegistrationX.650-X.679 Abstract Syntax Notation One (ASN.1) X.680-X.699OSI MANAGEMENTTSystems Management framework and architectureX.700-X.709Management Communication Service and ProtocolX.710-X.719Structure of Management InformationX.720-X.729	Maintenance	X.150-X.179
Model and notationX.200–X.209Service definitionsX.210–X.219Connection-mode protocol specificationsX.220–X.229Connectionless-mode protocol specificationsX.230–X.239PICS proformasX.240–X.259Protocol IdentificationX.260–X.269Security ProtocolsX.270–X.279Layer Managed ObjectsX.280–X.289Conformance testingX.280–X.289Conformance testingX.200–X.299INTERWORKING BETWEEN NETWORKSX.200–X.349GeneralX.300–X.349Satellite data transmission systemsX.350–X.369IP-based networksX.370–X.399MESSAGE HANDLING SYSTEMSX.400–X.499DIRECTORYX.500–X.599OSI NETWORKING AND SYSTEM ASPECTSX.600–X.629EfficiencyX.630–X.639Quality of serviceX.640–X.649Naming, Addressing and RegistrationX.650–X.679Abstract Syntax Notation One (ASN.1)X.680–X.699OSI MANAGEMENTStremework and architectureSystems Management framework and architectureX.700–X.709Management LiformationX.700–X.729	Administrative arrangements	X.180–X.199
Service definitionsX.210–X.219Connection-mode protocol specificationsX.220–X.229Connectionless-mode protocol specificationsX.230–X.239PICS proformasX.240–X.259Protocol IdentificationX.260–X.269Security ProtocolsX.270–X.279Layer Managed ObjectsX.280–X.289Conformance testingX.290–X.299INTERWORKING BETWEEN NETWORKSX.200–X.299INTERWORKING BETWEEN NETWORKSX.300–X.349Satellite data transmission systemsX.350–X.369IP-based networksX.370–X.399MESSAGE HANDLING SYSTEMSX.400–X.499DIRECTORYX.500–X.599OSI NETWORKING AND SYSTEM ASPECTSX.600–X.629EfficiencyX.630–X.639Quality of serviceX.640–X.649Naming, Addressing and RegistrationX.650–X.679 Abstract Syntax Notation One (ASN.1)X.600–X.709 OSI MANAGEMENTX.700–X.709Management framework and architectureX.700–X.709Systems Management InformationX.700–X.729	OPEN SYSTEMS INTERCONNECTION	
Connection-mode protocol specificationsX.220-X.229Connectionless-mode protocol specificationsX.230-X.239PICS proformasX.240-X.259Protocol IdentificationX.260-X.269Security ProtocolsX.270-X.279Layer Managed ObjectsX.280-X.289Conformance testingX.280-X.289Conformance testingX.200-X.299INTERWORKING BETWEEN NETWORKSVGeneralX.300-X.349Satellite data transmission systemsX.350-X.369IP-based networksX.370-X.399MESSAGE HANDLING SYSTEMSX.400-X.499DIRECTORYX.600-X.629EfficiencyX.630-X.639Quality of serviceX.640-X.649Naming, Addressing and RegistrationX.650-X.679OSI MANAGEMENTVOSI MANAGEMENTX.500-X.709Management framework and architectureX.700-X.709Management InformationX.710-X.719Structure of Management InformationX.720-X.729	Model and notation	X.200-X.209
Connectionless-mode protocol specificationsX.230-X.239PICS proformasX.240-X.259Protocol IdentificationX.260-X.269Security ProtocolsX.270-X.279Layer Managed ObjectsX.280-X.289Conformance testingX.280-X.289Conformance testingX.200-X.299INTERWORKING BETWEEN NETWORKSTGeneralX.300-X.349Satellite data transmission systemsX.350-X.369IP-based networksX.370-X.399MESSAGE HANDLING SYSTEMSX.400-X.499DIRECTORYX.500-X.599OSI NETWORKING AND SYSTEM ASPECTSX.600-X.629EfficiencyX.630-X.639Quality of serviceX.640-X.649Naming, Addressing and RegistrationX.650-X.679Abstract Syntax Notation One (ASN.1)X.680-X.699OSI MANAGEMENTTSystems Management framework and architectureX.700-X.709Management Communication Service and ProtocolX.710-X.719Structure of Management InformationX.720-X.729	Service definitions	X.210-X.219
PICS proformasX.240–X.259Protocol IdentificationX.260–X.269Security ProtocolsX.270–X.279Layer Managed ObjectsX.280–X.289Conformance testingX.290–X.299INTERWORKING BETWEEN NETWORKSTGeneralX.300–X.349Satellite data transmission systemsX.350–X.369IP-based networksX.370–X.399MESSAGE HANDLING SYSTEMSX.400–X.499DIRECTORYX.600–X.629Sitellite data framework and architectureX.630–X.639Quality of serviceX.630–X.639Quality of serviceX.640–X.649Naming, Addressing and RegistrationX.650–X.679OSI MANAGEMENTX.500–X.679Systems Management framework and architectureX.700–X.709Management Communication Service and ProtocolX.710–X.719Structure of Management InformationX.720–X.729	Connection-mode protocol specifications	X.220–X.229
PICS proformasX.240–X.259Protocol IdentificationX.260–X.269Security ProtocolsX.270–X.279Layer Managed ObjectsX.280–X.289Conformance testingX.290–X.299INTERWORKING BETWEEN NETWORKSTGeneralX.300–X.349Satellite data transmission systemsX.350–X.369IP-based networksX.370–X.399MESSAGE HANDLING SYSTEMSX.400–X.499DIRECTORYX.600–X.629Sitellite data framework and architectureX.630–X.639Quality of serviceX.630–X.639Quality of serviceX.640–X.649Naming, Addressing and RegistrationX.650–X.679OSI MANAGEMENTX.500–X.679Systems Management framework and architectureX.700–X.709Management Communication Service and ProtocolX.710–X.719Structure of Management InformationX.720–X.729	Connectionless-mode protocol specifications	X.230–X.239
Protocol IdentificationX.260–X.269Security ProtocolsX.270–X.279Layer Managed ObjectsX.280–X.289Conformance testingX.290–X.299INTERWORKING BETWEEN NETWORKSGeneralX.300–X.349Satellite data transmission systemsX.350–X.369IP-based networksX.370–X.399MESSAGE HANDLING SYSTEMSX.400–X.499DIRECTORYX.260–X.599OSI NETWORKING AND SYSTEM ASPECTSX.600–X.629PetficiencyX.630–X.639Quality of serviceX.640–X.649Naming, Addressing and RegistrationX.650–X.679OSI MANAGEMENTX.500–X.709Systems Management framework and architectureX.700–X.709Management Communication Service and ProtocolX.710–X.719Structure of Management InformationX.720–X.729		X.240-X.259
Layer Managed ObjectsX.280–X.289Conformance testingX.290–X.299INTERWORKING BETWEEN NETWORKSGeneralX.300–X.349Satellite data transmission systemsX.350–X.369IP-based networksX.370–X.399MESSAGE HANDLING SYSTEMSX.400–X.499DIRECTORYX.500–X.599OSI NETWORKING AND SYSTEM ASPECTSNetworkingX.600–X.629EfficiencyX.630–X.639Quality of serviceX.640–X.649Naming, Addressing and RegistrationX.650–X.679OSI MANAGEMENTSystems Management framework and architectureX.700–X.709Management Communication Service and ProtocolX.710–X.719Structure of Management InformationX.720–X.729		X.260-X.269
Conformance testingX.290–X.299INTERWORKING BETWEEN NETWORKS	Security Protocols	X.270-X.279
Conformance testingX.290–X.299INTERWORKING BETWEEN NETWORKS	Layer Managed Objects	X.280-X.289
GeneralX.300-X.349Satellite data transmission systemsX.350-X.369IP-based networksX.370-X.399MESSAGE HANDLING SYSTEMSX.400-X.499DIRECTORYX.500-X.599OSI NETWORKING AND SYSTEM ASPECTSVNetworkingX.600-X.629EfficiencyX.630-X.639Quality of serviceX.640-X.649Naming, Addressing and RegistrationX.650-X.679 Abstract Syntax Notation One (ASN.1)X.680-X.699 OSI MANAGEMENTSystems Management framework and architectureX.700-X.709Management Communication Service and ProtocolX.710-X.719Structure of Management InformationX.720-X.729		X.290-X.299
Satellite data transmission systemsX.350–X.369IP-based networksX.370–X.399MESSAGE HANDLING SYSTEMSX.400–X.499DIRECTORYX.500–X.599OSI NETWORKING AND SYSTEM ASPECTSVNetworkingX.600–X.629EfficiencyX.630–X.639Quality of serviceX.640–X.649Naming, Addressing and RegistrationX.650–X.679OSI MANAGEMENTVSystems Management framework and architectureX.700–X.709Management Communication Service and ProtocolX.710–X.719Structure of Management InformationX.720–X.729	INTERWORKING BETWEEN NETWORKS	
IP-based networksX.370–X.399MESSAGE HANDLING SYSTEMSX.400–X.499DIRECTORYX.500–X.599OSI NETWORKING AND SYSTEM ASPECTSVNetworkingX.600–X.629EfficiencyX.630–X.639Quality of serviceX.640–X.649Naming, Addressing and RegistrationX.650–X.679Abstract Syntax Notation One (ASN.1)X.680–X.699OSI MANAGEMENTX.700–X.709Systems Management framework and architectureX.700–X.709Management Communication Service and ProtocolX.710–X.719Structure of Management InformationX.720–X.729	General	X.300-X.349
IP-based networksX.370–X.399MESSAGE HANDLING SYSTEMSX.400–X.499DIRECTORYX.500–X.599OSI NETWORKING AND SYSTEM ASPECTSVNetworkingX.600–X.629EfficiencyX.630–X.639Quality of serviceX.640–X.649Naming, Addressing and RegistrationX.650–X.679Abstract Syntax Notation One (ASN.1)X.680–X.699OSI MANAGEMENTX.700–X.709Systems Management framework and architectureX.700–X.709Management Communication Service and ProtocolX.710–X.719Structure of Management InformationX.720–X.729	Satellite data transmission systems	X.350-X.369
DIRECTORYX.500-X.599OSI NETWORKING AND SYSTEM ASPECTSVNetworkingX.600-X.629EfficiencyX.630-X.639Quality of serviceX.640-X.649Naming, Addressing and RegistrationX.650-X.679Abstract Syntax Notation One (ASN.1)X.680-X.699OSI MANAGEMENTX.700-X.709Systems Management framework and architectureX.700-X.709Management Communication Service and ProtocolX.710-X.719Structure of Management InformationX.720-X.729		X.370-X.399
OSI NETWORKING AND SYSTEM ASPECTSX.600–X.629NetworkingX.630–X.639EfficiencyX.630–X.639Quality of serviceX.640–X.649Naming, Addressing and RegistrationX.650–X.679Abstract Syntax Notation One (ASN.1)X.680–X.699OSI MANAGEMENTX.700–X.709Systems Management framework and architectureX.700–X.709Management Communication Service and ProtocolX.710–X.719Structure of Management InformationX.720–X.729	MESSAGE HANDLING SYSTEMS	X.400-X.499
NetworkingX.600–X.629EfficiencyX.630–X.639Quality of serviceX.640–X.649Naming, Addressing and RegistrationX.650–X.679Abstract Syntax Notation One (ASN.1)X.680–X.699OSI MANAGEMENTX.700–X.709Systems Management framework and architectureX.700–X.709Management Communication Service and ProtocolX.710–X.719Structure of Management InformationX.720–X.729	DIRECTORY	X.500-X.599
EfficiencyX.630–X.639Quality of serviceX.640–X.649Naming, Addressing and RegistrationX.650–X.679Abstract Syntax Notation One (ASN.1)X.680–X.699OSI MANAGEMENTX.700–X.709Systems Management framework and architectureX.700–X.709Management Communication Service and ProtocolX.710–X.719Structure of Management InformationX.720–X.729	OSI NETWORKING AND SYSTEM ASPECTS	
Quality of serviceX.640–X.649Naming, Addressing and RegistrationX.650–X.679Abstract Syntax Notation One (ASN.1)X.680–X.699OSI MANAGEMENTX.700–X.709Systems Management framework and architectureX.700–X.709Management Communication Service and ProtocolX.710–X.719Structure of Management InformationX.720–X.729	Networking	X.600-X.629
Naming, Addressing and RegistrationX.650–X.679Abstract Syntax Notation One (ASN.1)X.680–X.699OSI MANAGEMENTSystems Management framework and architectureX.700–X.709Management Communication Service and ProtocolX.710–X.719Structure of Management InformationX.720–X.729	Efficiency	X.630-X.639
Naming, Addressing and RegistrationX.650–X.679Abstract Syntax Notation One (ASN.1)X.680–X.699OSI MANAGEMENTSystems Management framework and architectureX.700–X.709Management Communication Service and ProtocolX.710–X.719Structure of Management InformationX.720–X.729	Quality of service	X.640-X.649
OSI MANAGEMENTX.700-X.709Systems Management framework and architectureX.700-X.709Management Communication Service and ProtocolX.710-X.719Structure of Management InformationX.720-X.729	Naming, Addressing and Registration	X.650-X.679
Systems Management framework and architectureX.700–X.709Management Communication Service and ProtocolX.710–X.719Structure of Management InformationX.720–X.729		X.680-X.699
Management Communication Service and ProtocolX.710–X.719Structure of Management InformationX.720–X.729	OSI MANAGEMENT	
Structure of Management Information X.720–X.729	Systems Management framework and architecture	X.700-X.709
	Management Communication Service and Protocol	X.710–X.719
Management functions and ODMA functions X.730–X.799	Structure of Management Information	X.720–X.729
	Management functions and ODMA functions	X.730–X.799
SECURITY X.800–X.849	SECURITY	X.800-X.849
OSI APPLICATIONS	OSI APPLICATIONS	
Commitment, Concurrency and Recovery X.850–X.859		X.850-X.859
Transaction processing X.860–X.879		
Remote operations X.880–X.899	1 0	
OPEN DISTRIBUTED PROCESSING X.900–X.999		

For further details, please refer to the list of ITU-T Recommendations.

INTERNATIONAL STANDARD ISO/IEC 8825-1 ITU-T RECOMMENDATION X.690

Information technology – ASN.1 encoding rules: Specification of Basic Encoding Rules (BER), Canonical Encoding Rules (CER) and Distinguished Encoding Rules (DER)

Summary

This Recommendation | International Standard defines a set of Basic Encoding Rules (BER) that may be applied to values of types defined using the ASN.1 notation. Application of these encoding rules produces a transfer syntax for such values. It is implicit in the specification of these encoding rules that they are also used for decoding. This Recommendation | International Standard defines also a set of Distinguished Encoding Rules (DER) and a set of Canonical Encoding Rules (CER) both of which provide constraints on the Basic Encoding Rules (BER). The key difference between them is that DER uses the definite length form of encoding while CER uses the indefinite length form. DER is more suitable for the small encoded values, while CER is more suitable for the large ones. It is implicit in the specification of these encoding.

Source

ITU-T Recommendation X.690 was prepared by ITU-T Study Group 17 (2001-2004) and approved on 14 July 2002. An identical text is also published as ISO/IEC 8825-1.

i

FOREWORD

The International Telecommunication Union (ITU) is the United Nations specialized agency in the field of telecommunications. The ITU Telecommunication Standardization Sector (ITU-T) is a permanent organ of ITU. ITU-T is responsible for studying technical, operating and tariff questions and issuing Recommendations on them with a view to standardizing telecommunications on a worldwide basis.

The World Telecommunication Standardization Assembly (WTSA), which meets every four years, establishes the topics for study by the ITU-T study groups which, in turn, produce Recommendations on these topics.

The approval of ITU-T Recommendations is covered by the procedure laid down in WTSA Resolution 1.

In some areas of information technology which fall within ITU-T's purview, the necessary standards are prepared on a collaborative basis with ISO and IEC.

NOTE

In this Recommendation, the expression "Administration" is used for conciseness to indicate both a telecommunication administration and a recognized operating agency.

INTELLECTUAL PROPERTY RIGHTS

ITU draws attention to the possibility that the practice or implementation of this Recommendation may involve the use of a claimed Intellectual Property Right. ITU takes no position concerning the evidence, validity or applicability of claimed Intellectual Property Rights, whether asserted by ITU members or others outside of the Recommendation development process.

As of the date of approval of this Recommendation, ITU [had/had not] received notice of intellectual property, protected by patents, which may be required to implement this Recommendation. However, implementors are cautioned that this may not represent the latest information and are therefore strongly urged to consult the TSB patent database.

© ITU 2003

All rights reserved. No part of this publication may be reproduced, by any means whatsoever, without the prior written permission of ITU.

T	1			Page
intro 1				
	-		rences	
2	2.1		Recommendations International Standards	
	2.1		al references	
2				
3				
4				
5	Notat	ion		
6	Conve	ention		
7	Confo	ormance		
8	Basic	encoding	rules	
	8.1	General r	rules for encoding	
		8.1.1	Structure of an encoding	
		8.1.2	Identifier octets	
		8.1.3	Length octets	
		8.1.4 8.1.5	Contents octets End-of-contents octets	
	8.2		g of a boolean value	
	8.3		g of an integer value	
	8.4	-	g of an enumerated value	
	8.5		g of a real value	
	8.6	-	g of a bitstring value	
	8.7		g of an octetstring value	
	8.8		g of a null value	
	8.9		g of a sequence value	
	8.10		g of a sequence-of value	
	8.11	Encoding	g of a set value	
	8.12	Encoding	g of a set-of value	
	8.13	Encoding	g of a choice value	1
	8.14	Encoding	g of a tagged value	1
	8.15		g of an open type	
	8.16		g of an instance-of value	
	8.17	-	g of a value of the embedded-pdv type	
	8.18		g of a value of the external type	
	8.19		g of an object identifier value	
	8.20		g of a relative object identifier value	
	8.21		g for values of the restricted character string types	
	8.22	-	g for values of the unrestricted character string type	
9			ding rules	
	9.1		orms	
	9.2	-	acoding forms	
	9.3	Set comp	ponents	
10	Distin		ncoding rules	
	10.1		orms	
	10.2		neoding forms	
	10.3	Set comp	ponents	
11	Restri		BER employed by both CER and DER	
	11.1		values	
	11.2		bits	
	11.3	Real valu	ues	

CONTENTS

	11.4	GeneralString values	19
	11.5 Set and sequence components with default value		
	11.6	Set-of components	19
	11.7	Generalized Time	19
	11.8	UTCTime	20
		11.8.4 Examples of valid representations	20
		11.8.5 Examples of invalid representations	20
12	Use of	BER, CER and DER in transfer syntax definition	20
Annex		xample of encodings	22
	A.1	ASN.1 description of the record structure	22
		ASN.1 description of a record value	22
	A.3	Representation of this record value	22
Annex	B - As	ssignment of object identifier values	24
Annex	C – Ill	lustration of real value encoding	25

Introduction

ITU-T Rec. X.680 | ISO/IEC 8824-1, ITU-T Rec. X.681 | ISO/IEC 8824-2, ITU-T Rec. X.682 | ISO/IEC 8824-3, ITU-T Rec. X.683 | ISO/IEC 8824-4 (Abstract Syntax Notation One or ASN.1) together specify a notation for the definition of abstract syntaxes, enabling application standards to define the types of information they need to transfer. It also specifies a notation for the specification of values of a defined type.

This Recommendation | International Standard defines encoding rules that may be applied to values of types defined using the ASN.1 notation. Application of these encoding rules produces a transfer syntax for such values. It is implicit in the specification of these encoding rules that they are also to be used for decoding.

There may be more than one set of encoding rules that can be applied to values of types that are defined using the ASN.1 notation. This Recommendation | International Standard defines three sets of encoding rules, called *basic encoding rules*, *canonical encoding rules* and *distinguished encoding rules*. Whereas the basic encoding rules give the sender of an encoding various choices as to how data values may be encoded, the canonical and distinguished encoding rules select just one encoding from those allowed by the basic encoding rules, eliminating all of the sender's options. The canonical and distinguished encoding rules differ from each other in the set of restrictions that they place on the basic encoding rules.

The distinguished encoding rules is more suitable than the canonical encoding rules if the encoded value is small enough to fit into the available memory and there is a need to rapidly skip over some nested values. The canonical encoding rules is more suitable than the distinguished encoding rules if there is a need to encode values that are so large that they cannot readily fit into the available memory or it is necessary to encode and transmit a part of a value before the entire value is available. The basic encoding rules is more suitable than the canonical or distinguished encoding rules if the encoding contains a set value or set-of value and there is no need for the restrictions that the canonical and distinguished encoding rules impose. This is due to the memory and CPU overhead that the latter encoding rules exact in order to guarantee that set values and set-of values have just one possible encoding.

Annex A gives an example of the application of the basic encoding rules. It does not form an integral part of this Recommendation | International Standard.

Annex B summarizes the assignment of object identifier values made in this Recommendation | International Standard. It does not form an integral part of this Recommendation | International Standard.

Annex C gives examples of applying the basic encoding rules for encoding reals. It does not form an integral part of this Recommendation | International Standard.

INTERNATIONAL STANDARD

ITU-T RECOMMENDATION

Information technology – ASN.1 encoding rules: Specification of Basic Encoding Rules (BER), Canonical Encoding Rules (CER) and Distinguished Encoding Rules (DER)

1 Scope

This Recommendation | International Standard specifies a set of basic encoding rules that may be used to derive the specification of a transfer syntax for values of types defined using the notation specified in ITU-T Rec. X.680 | ISO/IEC 8824-1, ITU-T Rec. X.681 | ISO/IEC 8824-2, ITU-T Rec. X.682 | ISO/IEC 8824-3, and ITU-T Rec. X.683 | ISO/IEC 8824-4, collectively referred to as Abstract Syntax Notation One or ASN.1. These basic encoding rules are also to be applied for decoding such a transfer syntax in order to identify the data values being transferred. It also specifies a set of canonical and distinguished encoding rules that restrict the encoding of values to just one of the alternatives provided by the basic encoding rules.

2 Normative references

The following Recommendations and International Standards contain provisions which, through reference in this text, constitute provisions of this Recommendation | International Standard. At the time of publication, the editions indicated were valid. All Recommendations and Standards are subject to revision, and parties to agreements based on this Recommendation | International Standard are encouraged to investigate the possibility of applying the most recent edition of the Recommendations and Standards listed below. Members of IEC and ISO maintain registers of currently valid International Standards. The Telecommunication Standardization Bureau of the ITU maintains a list of currently valid ITU-T Recommendations.

2.1 Identical Recommendations | International Standards

- ITU-T Recommendation X.680 (2002) | ISO/IEC 8824-1:2002, Information technology Abstract Syntax Notation One (ASN.1): Specification of basic notation.
- ITU-T Recommendation X.681 (2002) | ISO/IEC 8824-2:2002, Information technology Abstract Syntax Notation One (ASN.1): Information object specification.
- ITU-T Recommendation X.682 (2002) | ISO/IEC 8824-3:2002, Information technology Abstract Syntax Notation One (ASN.1): Constraint specification.
- ITU-T Recommendation X.683 (2002) | ISO/IEC 8824-4:2002, Information technology Abstract Syntax Notation One (ASN.1): Parameterization of ASN.1 specifications.

2.2 Additional references

- ISO International Register of Coded Character Sets to be used with Escape Sequences.
- ISO/IEC 2022:1994, Information technology Character code structure and extension techniques.
- ISO 2375:1985, Data processing Procedure for registration of escape sequences.
- ISO 6093:1985, Information processing Representation of numerical values in character strings for information interchange.
- ISO/IEC 6429:1992, Information technology Control functions for coded character sets.
- ISO/IEC 10646-1:2000, Information technology Universal Multiple-Octet Coded Character Set (UCS)
 Part 1: Architecture and Basic Multilingual Plane.

3 Definitions

For the purposes of this Recommendation | International Standard, the definitions of ITU-T Rec. X.200 | ISO/IEC 7498-1 and ITU-T Rec. X.680 | ISO/IEC 8824-1 and the following definitions apply.

3.1 canonical encoding: A complete encoding of an abstract value obtained by the application of encoding rules that have no implementation-dependent options. Such rules result in the definition of a 1-1 mapping between unambiguous and unique encodings and values in the abstract syntax.

3.2 constructed encoding: A data value encoding in which the contents octets are the complete encoding of one or more data values.

3.3 contents octets: That part of a data value encoding which represents a particular value, to distinguish it from other values of the same type.

3.4 data value: Information specified as the value of a type; the type and the value are defined using ASN.1.

3.5 dynamic conformance: A statement of the requirement for an implementation to adhere to the prescribed behaviour in an instance of communication.

3.6 encoding (of a data value): The complete sequence of octets used to represent the data value.

3.7 end-of-contents octets: Part of a data value encoding, occurring at its end, which is used to determine the end of the encoding.

NOTE - Not all encodings require end-of-contents octets.

3.8 identifier octets: Part of a data value encoding which is used to identify the type of the value.

NOTE – Some ITU-T Recommendations use the term "data element" for this sequence of octets, but the term is not used in this Recommendation | International Standard, as other Recommendations | International Standards use it to mean "data value".

3.9 length octets: Part of a data value encoding following the identifier octets which is used to determine the end of the encoding.

3.10 primitive encoding: A data value encoding in which the contents octets directly represent the value.

3.11 receiver: An implementation decoding the octets produced by a sender, in order to identify the data value which was encoded.

3.12 sender: An implementation encoding a data value for transfer.

3.13 static conformance: A statement of the requirement for support by an implementation of a valid set of features from among the defined features.

3.14 trailing 0 bit: A 0 in the last position of a bitstring value.

NOTE - The 0 in a bitstring value consisting of a single 0 bit is a trailing 0 bit. Its removal produces an empty bitstring.

4 Abbreviations

For the purposes of this Recommendatrion | International Standard, the following abbreviations apply:

- ASN.1 Abstract Syntax Notation One
- BER Basic Encoding Rules of ASN.1
- CER Canonical Encoding Rules of ASN.1
- DER Distinguished Encoding Rules of ASN.1
- ULA Upper Layer Architecture

5 Notation

This Recommendation | International Standard references the notation defined by ITU-T Rec. X.680 | ISO/IEC 8824-1.

6 Convention

6.1 This Recommendation | International Standard specifies the value of each octet in an encoding by use of the terms "most significant bit" and "least significant bit".

NOTE – Lower layer specifications use the same notation to define the order of bit transmission on a serial line, or the assignment of bits to parallel channels.

6.2 For the purposes of this Recommendation | International Standard only, the bits of an octet are numbered from 8 to 1, where bit 8 is the "most significant bit", and bit 1 is the "least significant bit".

6.3 For the purpose of this Recommendation | International Standard, two octet strings can be compared. One octet string is equal to another if they are of the same length and are the same at each octet position. An octet string, S_1 , is greater than another, S_2 , if and only if either:

- a) S_1 and S_2 have identical octets in every position up to and including the final octet in S_2 , but S_1 is longer; or
- b) S_1 and S_2 have different octets in one or more positions, and in the first such position, the octet in S_1 is greater than that in S_2 , considering the octets as unsigned binary numbers whose bit n has weight 2^{n-1} .

7 Conformance

7.1 Dynamic conformance is specified by clauses 8 to 12 inclusive.

7.2 Static conformance is specified by those standards which specify the application of one or more of these encoding rules.

7.3 Alternative encodings are permitted by the basic encoding rules as a sender's option. Receivers who claim conformance to the basic encoding rules shall support all alternatives.

NOTE – Examples of such alternative encodings appear in 8.1.3.2 b) and Table 3.

7.4 No alternative encodings are permitted by the Canonical Encoding Rules or Distinguished Encoding Rules.

8 Basic encoding rules

8.1 General rules for encoding

8.1.1 Structure of an encoding

8.1.1.1 The encoding of a data value shall consist of four components which shall appear in the following order:

- a) identifier octets (see 8.1.2);
- b) length octets (see 8.1.3);
- c) contents octets (see 8.1.4);
- d) end-of-contents octets (see 8.1.5).

8.1.1.2 The end-of-contents octets shall not be present unless the value of the length octets requires them to be present (see 8.1.3).

8.1.1.3 Figure 1 illustrates the structure of an encoding (primitive or constructed). Figure 2 illustrates an alternative constructed encoding.

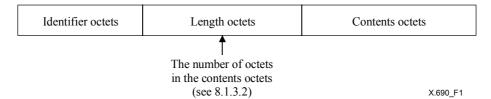


Figure 1 – Structure of an encoding




Figure 2 – An alternative constructed encoding

8.1.1.4 Encodings specified in this Recommendation | International Standard are not affected by either the ASN.1 subtype notation or the ASN.1 type extensibility notation.

NOTE – This means that all constraint notation is ignored when determining encodings, and all extensibility markers in **CHOICE**, **SEQUENCE** and **SET** are ignored, with the extensions treated as if they were in the extension root of the type.

8.1.2 Identifier octets

8.1.2.1 The identifier octets shall encode the ASN.1 tag (class and number) of the type of the data value.

8.1.2.2 For tags with a number ranging from zero to 30 (inclusive), the identifier octets shall comprise a single octet encoded as follows:

- a) bits 8 and 7 shall be encoded to represent the class of the tag as specified in Table 1;
- b) bit 6 shall be a zero or a one according to the rules of 8.1.2.5;
- c) bits 5 to 1 shall encode the number of the tag as a binary integer with bit 5 as the most significant bit.

Class	Bit 8	Bit 7
Universal	0	0
Application	0	1
Context-specific	1	0
Private	1	1

Table 1 - Encoding of class of tag

8.1.2.3 Figure 3 illustrates the form of an identifier octet for a type with a tag whose number is in the range zero to 30 (inclusive).

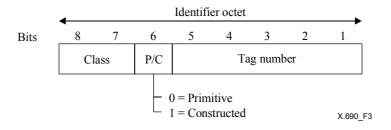


Figure 3 – Identifier octet (low tag number)

8.1.2.4 For tags with a number greater than or equal to 31, the identifier shall comprise a leading octet followed by one or more subsequent octets.

8.1.2.4.1 The leading octet shall be encoded as follows:

- a) bits 8 and 7 shall be encoded to represent the class of the tag as listed in Table 1;
- b) bit 6 shall be a zero or a one according to the rules of 8.1.2.5;
- c) bits 5 to 1 shall be encoded as 11111_2 .

8.1.2.4.2 The subsequent octets shall encode the number of the tag as follows:

a) bit 8 of each octet shall be set to one unless it is the last octet of the identifier octets;

- b) bits 7 to 1 of the first subsequent octet, followed by bits 7 to 1 of the second subsequent octet, followed in turn by bits 7 to 1 of each further octet, up to and including the last subsequent octet in the identifier octets shall be the encoding of an unsigned binary integer equal to the tag number, with bit 7 of the first subsequent octet as the most significant bit;
- c) bits 7 to 1 of the first subsequent octet shall not all be zero.

8.1.2.4.3 Figure 4 illustrates the form of the identifier octets for a type with a tag whose number is greater than 30.

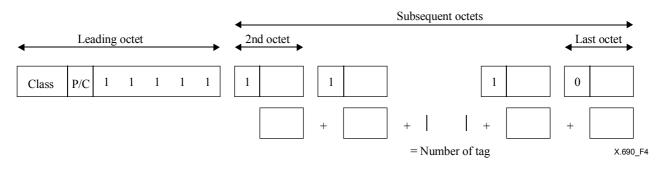


Figure 4 – Identifier octets (high tag number)

8.1.2.5 Bit 6 shall be set to zero if the encoding is primitive, and shall be set to one if the encoding is constructed. NOTE – Subsequent subclauses specify whether the encoding is primitive or constructed for each type.

8.1.2.6 ITU-T Rec. X.680 | ISO/IEC 8824-1 specifies that the tag of a type defined using the **CHOICE** keyword takes the value of the tag of the type from which the chosen data value is taken.

8.1.2.7 ITU-T Rec. X.681 | ISO/IEC 8824-2, 14.2 and 14.4, specifies that the tag of a type defined using "ObjectClassFieldType" is indeterminate if it is a type field, a variable-type value field, or a variable-type value set field. This type is subsequently defined to be an ASN.1 type, and the complete encoding is then identical to that of a value of the assigned type (including the identifier octets).

8.1.3 Length octets

- **8.1.3.1** Two forms of length octets are specified. These are:
 - a) the definite form (see 8.1.3.3); and
 - b) the indefinite form (see 8.1.3.6).
- **8.1.3.2** A sender shall:
 - a) use the definite form (see 8.1.3.3) if the encoding is primitive;
 - b) use either the definite form (see 8.1.3.3) or the indefinite form (see 8.1.3.6), a sender's option, if the encoding is constructed and all immediately available;
 - c) use the indefinite form (see 8.1.3.6) if the encoding is constructed and is not all immediately available.

8.1.3.3 For the definite form, the length octets shall consist of one or more octets, and shall represent the number of octets in the contents octets using either the short form (see 8.1.3.4) or the long form (see 8.1.3.5) as a sender's option.

NOTE - The short form can only be used if the number of octets in the contents octets is less than or equal to 127.

8.1.3.4 In the short form, the length octets shall consist of a single octet in which bit 8 is zero and bits 7 to 1 encode the number of octets in the contents octets (which may be zero), as an unsigned binary integer with bit 7 as the most significant bit.

EXAMPLE

L = 38 can be encoded as 00100110_2

8.1.3.5 In the long form, the length octets shall consist of an initial octet and one or more subsequent octets. The initial octet shall be encoded as follows:

- a) bit 8 shall be one;
- b) bits 7 to 1 shall encode the number of subsequent octets in the length octets, as an unsigned binary integer with bit 7 as the most significant bit;
- c) the value 11111111_2 shall not be used.

NOTE 1 - This restriction is introduced for possible future extension.

Bits 8 to 1 of the first subsequent octet, followed by bits 8 to 1 of the second subsequent octet, followed in turn by bits 8 to 1 of each further octet up to and including the last subsequent octet, shall be the encoding of an unsigned binary integer equal to the number of octets in the contents octets, with bit 8 of the first subsequent octet as the most significant bit.

EXAMPLE

L = 201 can be encoded as:

10000012

110010012

NOTE 2 – In the long form, it is a sender's option whether to use more length octets than the minimum necessary.

8.1.3.6 For the indefinite form, the length octets indicate that the contents octets are terminated by end-of-contents octets (see 8.1.5), and shall consist of a single octet.

8.1.3.6.1 The single octet shall have bit 8 set to one, and bits 7 to 1 set to zero.

8.1.3.6.2 If this form of length is used, then end-of-contents octets (see 8.1.5) shall be present in the encoding following the contents octets.

8.1.4 Contents octets

The contents octets shall consist of zero, one or more octets, and shall encode the data value as specified in subsequent clauses.

NOTE – The contents octets depend on the type of the data value; subsequent clauses follow the same sequence as the definition of types in ASN.1.

8.1.5 End-of-contents octets

The end-of-contents octets shall be present if the length is encoded as specified in 8.1.3.6, otherwise they shall not be present.

The end-of-contents octets shall consist of two zero octets.

NOTE – The end-of-contents octets can be considered as the encoding of a value whose tag is universal class, whose form is primitive, whose number of the tag is zero, and whose contents are absent, thus:

End-of-contents	Length	Contents
0016	0016	Absent

8.2 Encoding of a boolean value

8.2.1 The encoding of a boolean value shall be primitive. The contents octets shall consist of a single octet.

8.2.2 If the boolean value is:

FALSE

the octet shall be zero.

If the boolean value is

TRUE

the octet shall have any non-zero value, as a sender's option.

EXAMPLE

If of type **BOOLEAN**, the value **TRUE** can be encoded as:

Boolean	Length	Contents
01 ₁₆	01 ₁₆	FF ₁₆

8.3 Encoding of an integer value

8.3.1 The encoding of an integer value shall be primitive. The contents octets shall consist of one or more octets.

8.3.2 If the contents octets of an integer value encoding consist of more than one octet, then the bits of the first octet and bit 8 of the second octet:

- a) shall not all be ones; and
- b) shall not all be zero.

NOTE - These rules ensure that an integer value is always encoded in the smallest possible number of octets.

8.3.3 The contents octets shall be a two's complement binary number equal to the integer value, and consisting of bits 8 to 1 of the first octet, followed by bits 8 to 1 of the second octet, followed by bits 8 to 1 of each octet in turn up to and including the last octet of the contents octets.

NOTE – The value of a two's complement binary number is derived by numbering the bits in the contents octets, starting with bit 1 of the last octet as bit zero and ending the numbering with bit 8 of the first octet. Each bit is assigned a numerical value of 2^{N} , where N is its position in the above numbering sequence. The value of the two's complement binary number is obtained by summing the numerical values assigned to each bit for those bits which are set to one, excluding bit 8 of the first octet, and then reducing this value by the numerical value assigned to bit 8 of the first octet if that bit is set to one.

8.4 Encoding of an enumerated value

The encoding of an enumerated value shall be that of the integer value with which it is associated. NOTE – It is primitive.

8.5 Encoding of a real value

8.5.1 The encoding of a real value shall be primitive.

8.5.2 If the real value is the value zero, there shall be no contents octets in the encoding.

8.5.3 For a non-zero real value, if the base of the abstract value is 10, then the base of the encoded value shall be 10, and if the base of the abstract value is 2 the base of the encoded value shall be 2, 8 or 16 as a sender's option.

8.5.4 If the real value is non-zero, then the base used for the encoding shall be B' as specified in 8.5.3. If B' is 2, 8 or 16, a binary encoding, specified in 8.5.6, shall be used. If B' is 10, a character encoding, specified in 8.5.7, shall be used.

- 8.5.5 Bit 8 of the first contents octet shall be set as follows:
 - a) if bit 8 = 1, then the binary encoding specified in 8.5.6 applies;
 - b) if bit 8 = 0 and bit 7 = 0, then the decimal encoding specified in 8.5.7 applies;
 - c) if bit 8 = 0 and bit 7 = 1, then a "SpecialRealValue" (see ITU-T Rec. X.680 | ISO/IEC 8824-1) is encoded as specified in 8.5.8.

8.5.6 When binary encoding is used (bit 8 = 1), then if the mantissa M is non-zero, it shall be represented by a sign S, a positive integer value N and a binary scaling factor F, such that:

$$M = S \times N \times 2^{I}$$
$$0 \le F < 4$$
$$S = +1 \text{ or } -1$$

NOTE – The binary scaling factor F is required under certain circumstances in order to align the implied point of the mantissa to the position required by the encoding rules of this subclause. This alignment cannot always be achieved by modification of the exponent E. If the base B' used for encoding is 8 or 16, the implied point can only be moved in steps of 3 or 4 bits, respectively, by changing the component E. Therefore, values of the binary scaling factor F other than zero may be required in order to move the implied point to the required position.

- **8.5.6.1** Bit 7 of the first contents octets shall be 1 if S is -1 and 0 otherwise.
- **8.5.6.2** Bits 6 to 5 of the first contents octets shall encode the value of the base B' as follows:

Bits 6 to 5	Base
00	base 2
01	base 8
10	base 16
11	Reserved for further editions of this Recommendation International Standard.

8.5.6.3 Bits 4 to 3 of the first contents octet shall encode the value of the binary scaling factor F as an unsigned binary integer.

8.5.6.4 Bits 2 to 1 of the first contents octet shall encode the format of the exponent as follows:

- a) if bits 2 to 1 are 00, then the second contents octet encodes the value of the exponent as a two's complement binary number;
- b) if bits 2 to 1 are 01, then the second and third contents octets encode the value of the exponent as a two's complement binary number;
- c) if bits 2 to 1 are 10, then the second, third and fourth contents octets encode the value of the exponent as a two's complement binary number;
- d) if bits 2 to 1 are 11, then the second contents octet encodes the number of octets, X say, (as an unsigned binary number) used to encode the value of the exponent, and the third up to the (X plus 3)th (inclusive) contents octets encode the value of the exponent as a two's complement binary number; the value of X shall be at least one; the first nine bits of the transmitted exponent shall not be all zeros or all ones.

8.5.6.5 The remaining contents octets encode the value of the integer N (see 8.5.6) as an unsigned binary number.

NOTE 1 - For non-canonical BER there is no requirement for floating point normalization of the mantissa. This allows an implementor to transmit octets containing the mantissa without performing shift functions on the mantissa in memory. In the Canonical Encoding Rules and the Distinguished Encoding Rules normalization is specified and the mantissa (unless it is 0) needs to be repeatedly shifted until the least significant bit is a 1.

NOTE 2 – This representation of real numbers is very different from the formats normally used in floating point hardware, but has been designed to be easily converted to and from such formats (see Annex C).

8.5.7 When decimal encoding is used (bits 8 to 7 = 00), all the contents octets following the first contents octet form a field, as the term is used in ISO 6093, of a length chosen by the sender, and encoded according to ISO 6093. The choice of ISO 6093 number representation is specified by bits 6 to 1 of the first contents octet as follows:

Bits 6 to 1	Number representation
00 0001	ISO 6093 NR1 form
00 0010	ISO 6093 NR2 form
00 0011	ISO 6093 NR3 form

The remaining values of bits 6 to 1 are reserved for further edition of this Recommendation | International Standard.

There shall be no use of scaling factors specified in accompanying documentation (see ISO 6093).

NOTE 1 – The recommendations in ISO 6093 concerning the use of at least one digit to the left of the decimal mark are also recommended in this Recommendation | International Standard, but are not mandatory.

NOTE 2 – Use of the normalized form (see ISO 6093) is a sender's option, and has no significance.

8.5.8 When "SpecialRealValues" are to be encoded (bits 8 to 7 = 01), there shall be only one contents octet, with values as follows:

01000000 Value is **plus-infinity**

01000001 Value is **MINUS-INFINITY**

All other values having bits 8 and 7 equal to 0 and 1 respectively are reserved for addenda to this Recommendation | International Standard.

8.6 Encoding of a bitstring value

8.6.1 The encoding of a bitstring value shall be either primitive or constructed at the option of the sender.

NOTE – Where it is necessary to transfer part of a bit string before the entire bitstring is available, the constructed encoding is used.

8.6.2 The contents octets for the primitive encoding shall contain an initial octet followed by zero, one or more subsequent octets.

8.6.2.1 The bits in the bitstring value, commencing with the leading bit and proceeding to the trailing bit, shall be placed in bits 8 to 1 of the first subsequent octet, followed by bits 8 to 1 of the second subsequent octet, followed by bits 8 to 1 of each octet in turn, followed by as many bits as are needed of the final subsequent octet, commencing with bit 8.

NOTE - The terms "leading bit" and "trailing bit" are defined in ITU-T Rec. X.680 | ISO/IEC 8824-1, 21.2.

8.6.2.2 The initial octet shall encode, as an unsigned binary integer with bit 1 as the least significant bit, the number of unused bits in the final subsequent octet. The number shall be in the range zero to seven.

8.6.2.3 If the bitstring is empty, there shall be no subsequent octets, and the initial octet shall be zero.

8.6.2.4 Where ITU-T Rec. X.680 | ISO/IEC 8824-1, 21.7, applies a BER encoder/decoder can add or remove trailing 0 bits from the value.

NOTE – If a bitstring value has no 1 bits, then an encoder (as a sender's option) may encode the value with a length of 1 and with an initial octet set to 0 or may encode it as a bit string with one or more 0 bits following the initial octet.

8.6.3 The contents octets for the constructed encoding shall consist of zero, one, or more nested encodings.

NOTE - Each such encoding includes identifier, length, and contents octets, and may include end-of-contents octets if it is constructed.

8.6.4 To encode a bitstring value in this way, it is segmented. Each segment shall consist of a series of consecutive bits of the value, and with the possible exception of the last, shall contain a number of bits which is a multiple of eight. Each bit in the overall value shall be in precisely one segment, but there shall be no significance placed on the segment boundaries.

NOTE - A segment may be of size zero, i.e. contain no bits.

8.6.4.1 Each encoding in the contents octets shall represent a segment of the overall bitstring, the encoding arising from a recursive application of this subclause. In this recursive application, each segment is treated as if it were a bitstring value. The encodings of the segments shall appear in the contents octets in the order in which their bits appear in the overall value.

NOTE 1 – As a consequence of this recursion, each encoding in the contents octets may itself be primitive or constructed. However, such encodings will usually be primitive.

NOTE 2 - In particular, the tags in the contents octets are always universal class, number 3.

8.6.4.2 Example

If of type **BIT STRING**, the value **'OA3B5F291CD'H** can be encoded as shown below. In this example, the bit string is represented as a primitive:

BitString	Length	Contents
0316	07 ₁₆	040A3B5F291CD0 ₁₆

The value shown above can also be encoded as shown below. In this example, the bit string is represented as a constructor:

BitString	g Length	Contents		
23 ₁₆	8016			
		BitString	Length	Contents
		0316	0316	000A3B ₁₆
		0316	0516	045F291CD0 ₁₆
EOC	Length			
0016	0016			

8.7 Encoding of an octetstring value

8.7.1 The encoding of an octetstring value shall be either primitive or constructed at the option of the sender.

NOTE – Where it is necessary to transfer part of an octet string before the entire octetstring is available, the constructed encoding is used.

8.7.2 The primitive encoding contains zero, one or more contents octets equal in value to the octets in the data value, in the order they appear in the data value, and with the most significant bit of an octet of the data value aligned with the most significant bit of an octet of the contents octets.

8.7.3 The contents octets for the constructed encoding shall consist of zero, one, or more encodings.

NOTE - Each such encoding includes identifier, length, and contents octets, and may include end-of-contents octets if it is constructed.

8.7.3.1 To encode an octetstring value in this way, it is segmented. Each segment shall consist of a series of consecutive octets of the value. There shall be no significance placed on the segment boundaries.

NOTE - A segment may be of size zero, i.e. contain no octets.

ISO/IEC 8825-1:2002 (E)

8.7.3.2 Each encoding in the contents octets shall represent a segment of the overall octetstring, the encoding arising from a recursive application of this subclause. In this recursive application, each segment is treated as if it were a octetstring value. The encodings of the segments shall appear in the contents octets in the order in which their octets appear in the overall value.

NOTE 1 - As a consequence of this recursion, each encoding in the contents octets may itself be primitive or constructed. However, such encodings will usually be primitive.

NOTE 2 – In particular, the tags in the contents octets are always universal class, number 4.

8.8 Encoding of a null value

8.8.1 The encoding of a null value shall be primitive.

8.8.2 The contents octets shall not contain any octets.

NOTE - The length octet is zero.

EXAMPLE

If of type NULL, the NULL value can be encoded as:

Null Length 05₁₆ 00₁₆

8.9 Encoding of a sequence value

8.9.1 The encoding of a sequence value shall be constructed.

8.9.2 The contents octets shall consist of the complete encoding of one data value from each of the types listed in the ASN.1 definition of the sequence type, in the order of their appearance in the definition, unless the type was referenced with the keyword **OPTIONAL** or the keyword **DEFAULT**.

8.9.3 The encoding of a data value may, but need not, be present for a type which was referenced with the keyword **DEFAULT**. If present, it shall appear in the encoding at the point corresponding to the appearance of the type in the ASN.1 definition.

EXAMPLE

If of type:

SEQUENCE {name IA5String, ok BOOLEAN}

the value:

{name "Smith", ok TRUE}

can be encoded as:

Length 0A ₁₆	Contents		
	IA5String 16 ₁₆	Length 05 ₁₆	Contents "Smith"
	Boolean	Length	Contents
	01 ₁₆	01 ₁₆	FF_{16}
	U	0A ₁₆ IA5String 16 ₁₆ Boolean	$0A_{16}$ IA5String Length 16_{16} 05_{16} Boolean Length

8.10 Encoding of a sequence-of value

8.10.1 The encoding of a sequence-of value shall be constructed.

8.10.2 The contents octets shall consist of zero, one or more complete encodings of data values from the type listed in the ASN.1 definition.

8.10.3 The order of the encodings of the data values shall be the same as the order of the data values in the sequence-of value to be encoded.

8.11 Encoding of a set value

8.11.1 The encoding of a set value shall be constructed.

8.11.2 The contents octets shall consist of the complete encoding of a data value from each of the types listed in the ASN.1 definition of the set type, in an order chosen by the sender, unless the type was referenced with the keyword **OPTIONAL** or the keyword **DEFAULT**.

8.11.3 The encoding of a data value may, but need not, be present for a type which was referenced with the keyword **DFTIONAL** or the keyword **DEFAULT**.

NOTE - The order of data values in a set value is not significant, and places no constraints on the order during transfer.

8.12 Encoding of a set-of value

- **8.12.1** The encoding of a set-of value shall be constructed.
- **8.12.2** The text of 8.10.2 applies.
- 8.12.3 The order of data values need not be preserved by the encoding and subsequent decoding.

8.13 Encoding of a choice value

The encoding of a choice value shall be the same as the encoding of a value of the chosen type.

NOTE 1 – The encoding may be primitive or constructed depending on the chosen type.

NOTE 2 - The tag used in the identifier octets is the tag of the chosen type, as specified in the ASN.1 definition of the choice type.

8.14 Encoding of a tagged value

8.14.1 The encoding of a tagged value shall be derived from the complete encoding of the corresponding data value of the type appearing in the "TaggedType" notation (called the base encoding) as specified in 8.14.2 and 8.14.3.

8.14.2 If implicit tagging (see ITU-T Rec. X.680 | ISO/IEC 8824-1, 30.6) was not used in the definition of the type, the encoding shall be constructed and the contents octets shall be the complete base encoding.

8.14.3 If implicit tagging was used in the definition of the type, then:

- a) the encoding shall be constructed if the base encoding is constructed, and shall be primitive otherwise; and
- b) the contents octets shall be the same as the contents octets of the base encoding.

EXAMPLE

With ASN.1 type definitions (in an explicit tagging environment) of:

```
Type1 ::= VisibleString

Type2 ::= [APPLICATION 3] IMPLICIT Type1

Type3 ::= [2] Type2

Type4 ::= [APPLICATION 7] IMPLICIT Type3

Type5 ::= [2] IMPLICIT Type2
```

a value of:

"Jones"

is encoded as follows:

For Type1:				
VisibleString	Length	Contents		
1A ₁₆	05 ₁₆	4A6F6E6573 ₁₆		
For Type2:				
[Application 3]	Length	Contents		
43 ₁₆	05 ₁₆	4A6F6E6573 ₁₆		
For Type3:				
[2]	Length	Contents		
A2 ₁₆	07 ₁₆			

[APPLICATION 3] Length

Contents

		43 ₁₆	05 ₁₆	4A6F6E6573 ₁₆
For Type4:				
[Application 7] 67 ₁₆	Length 07 ₁₆	Contents		
- 10		[APPLICATION 3] 43 ₁₆	Length 05 ₁₆	Contents 4A6F6E6573 ₁₆
For Type5:				
[2] 82 ₁₆	Length 05 ₁₆	Contents 4A6F6E6573 ₁₆		

8.15 Encoding of an open type

The value of an open type is also a value of some (other) ASN.1 type. The encoding of such a value shall be the complete encoding herein specified for the value considered as being of that other type.

8.16 **Encoding of an instance-of value**

8.16.1 The encoding of the instance-of type shall be the BER encoding of the following sequence type with the value as specified in 8.16.2:

```
[UNIVERSAL 8] IMPLICIT SEQUENCE {
                     <DefinedObjectClass>.&id,
           type-id
           value [0] EXPLICIT <DefinedObjectClass>.&Type
     }
```

where "<DefinedObjectClass>" is replaced by the particular "DefinedObjectClass" used in the "InstanceOfType" notation.

NOTE – When the value is a value of a single ASN.1 type and BER encoding is used for it, the encoding of this type is identical to an encoding of a corresponding value of the external type, where the syntax alternative is in use for representing the abstract value.

The value of the components of the sequence type in 8.16.1 shall be the same as the values of the 8.16.2 corresponding components of the associated type in ITU-T Rec. X.681 | ISO/IEC 8824-2, C.7.

8.17 Encoding of a value of the embedded-pdv type

8.17.1 The encoding of a value of the embedded-pdv type shall be the BER encoding of the type as defined in 33.5 of ITU-T Rec. X.680 | ISO/IEC 8824-1.

The contents of the data-value OCTET STRING shall be the encoding of the abstract data value of the 8.17.2 embedded-pdv type [see 33.3 a) in ITU-T Rec. X.680 | ISO/IEC 8824-1] using the identified transfer syntax, and the value of all other fields shall be the same as the values appearing in the abstract value.

8.18 Encoding of a value of the external type

The encoding of a value of the external type shall be the BER encoding of the following sequence type, 8.18.1 assumed to be defined in an environment of **EXPLICIT TAGS**, with a value as specified in the subclauses below:

[UNIVERSAL 8] IMPLICIT SEQUENCE {	
direct-reference	OBJECT IDENTIFIER OPTIONAL,
indirect-reference	INTEGER OPTIONAL,
data-value-descriptor	ObjectDescriptor OPTIONAL,
encoding	CHOICE {
single-ASN1-type	<pre>[0] ABSTRACT-SYNTAX.&Type,</pre>
octet-aligned	<pre>[1] IMPLICIT OCTET STRING,</pre>
arbitrary	<pre>[2] IMPLICIT BIT STRING } }</pre>

NOTE - This sequence type differs from that in ITU-T Rec. X.680 | ISO/IEC 8824-1 for historical reasons.

8.18.2 The value of the fields depends on the abstract value being transmitted, which is a value of the type specified in 33.5 of ITU-T Rec. X.680 | ISO/IEC 8824-1.

8.18.3 The data-value-descriptor above shall be present if and only if the data-value-descriptor is present in the abstract value, and shall have the same value.

8.18.4 Values of **direct-reference** and **indirect-reference** above shall be present or absent in accordance with Table 2. Table 2 maps the external type alternatives of **identification** defined in ITU-T Rec. X.680 | ISO/IEC 8824-1, 33.5, to the external type components **direct-reference** and **indirect-reference** defined in 8.18.1.

identification	direct-reference	indirect-reference		
syntaxes	*** CANNOT OCCUR ***	*** CANNOT OCCUR ***		
syntax	syntax	ABSENT		
presentation-context-id	ABSENT	presentation-context-id		
context-negotiation	transfer-syntax	presentation-context-id		
transfer-syntax	*** CANNOT OCCUR ***	*** CANNOT OCCUR ***		
fixed	*** CANNOT OCCUR ***	*** CANNOT OCCUR ***		

Table 2 –	Alternative	encodings f	for "ide	entification"
	Alternative	cheoungsi	ioi iu	muncation

8.18.5 The data value shall be encoded according to the transfer syntax identified by the encoding, and shall be placed in an alternative of the **encoding** choice as specified below.

8.18.6 If the data value is the value of a single ASN.1 data type, and if the encoding rules for this data value are one of those specified in this Recommendation | International Standard, then the sending implementation shall use any of the **encoding** choices:

- single-ASN1-type;
- octet-aligned;
- arbitrary.

as an implementation option.

8.18.7 If the encoding of the data value, using the agreed or negotiated encoding, is an integral number of octets, then the sending implementation shall use any of the **encoding** choices:

octet-aligned;

arbitrary.

as an implementation option.

NOTE - A data value which is a series of ASN.1 types, and for which the transfer syntax specifies simple concatenation of the octet strings produced by applying the ASN.1 Basic Encoding Rules to each ASN.1 type, falls into this category, not that of 8.18.6.

8.18.8 If the encoding of the data value, using the agreed or negotiated encoding, is not an integral number of octets, the **encoding** choice shall be:

arbitrary.

8.18.9 If the **encoding** choice is chosen as **single-ASN1-type**, then the ASN.1 type shall replace the open type, with a value equal to the data value to be encoded.

NOTE – The range of values which might occur in the open type is determined by the registration of the object identifier value associated with the **direct-reference**, and/or the integer value associated with the **indirect-reference**.

8.18.10 If the **encoding** choice is chosen as **octet-aligned**, then the data value shall be encoded according to the agreed or negotiated transfer syntax, and the resulting octets shall form the value of the octetstring.

8.18.11 If the **encoding** choice is chosen as **arbitrary**, then the data value shall be encoded according to the agreed or negotiated transfer syntax, and the result shall form the value of the bitstring.

8.19 Encoding of an object identifier value

8.19.1 The encoding of an object identifier value shall be primitive.

8.19.2 The contents octets shall be an (ordered) list of encodings of subidentifiers (see 8.19.3 and 8.19.4) concatenated together.

Each subidentifier is represented as a series of (one or more) octets. Bit 8 of each octet indicates whether it is the last in the series: bit 8 of the last octet is zero; bit 8 of each preceding octet is one. Bits 7 to 1 of the octets in the series

ISO/IEC 8825-1:2002 (E)

collectively encode the subidentifier. Conceptually, these groups of bits are concatenated to form an unsigned binary number whose most significant bit is bit 7 of the first octet and whose least significant bit is bit 1 of the last octet. The subidentifier shall be encoded in the fewest possible octets, that is, the leading octet of the subidentifier shall not have the value 80_{16} .

8.19.3 The number of subidentifiers (N) shall be one less than the number of object identifier components in the object identifier value being encoded.

8.19.4 The numerical value of the first subidentifier is derived from the values of the first *two* object identifier components in the object identifier value being encoded, using the formula:

(X*40) + Y

where X is the value of the first object identifier component and Y is the value of the second object identifier component.

NOTE – This packing of the first two object identifier components recognizes that only three values are allocated from the root node, and at most 39 subsequent values from nodes reached by X = 0 and X = 1.

8.19.5 The numerical value of the *i*th subidentifier, $(2 \le i \le N)$ is that of the (i + 1)th object identifier component.

EXAMPLE

An **OBJECT IDENTIFIER** value of:

{joint-iso-itu-t 100 3}

which is the same as:

 $\{2\ 100\ 3\}$

has a first subidentifier of 180 and a second subidentifier of 3. The resulting encoding is:

OBJECT		
IDENTIFIER	Length	Contents
06 ₁₆	0316	813403 ₁₆

8.20 Encoding of a relative object identifier value

NOTE – The encoding of the object identifier components in a relative object identifier is the same as the encoding of components (after the second) in an object identifier.

8.20.1 The encoding of a relative object identifier value shall be primitive.

8.20.2 The contents octets shall be an (ordered) list of encodings of sub-identifiers (see 8.20.3 and 8.20.4) concatenated together. Each sub-identifier is represented as a series of (one or more) octets. Bit 8 of each octet indicates whether it is the last in the series: bit 8 of the last octet is zero; bit 8 of each preceding octet is one. Bits 7-1 of the octets in the series collectively encode the sub-identifier. Conceptually, these groups of bits are concatenated to form an unsigned binary number whose most significant bit is bit 7 of the first octet and whose least significant bit is bit 1 of the last octet. The sub-identifier shall be encoded in the fewest possible octets, that is, the leading octet of the sub-identifier shall not have the value 80_{16} .

8.20.3 The number of sub-identifiers (N) shall be equal to the number of object identifier arcs in the relative object identifier value being encoded.

8.20.4 The numerical value of the ith sub-identifier $(1 \le i \le N)$ is that of the ith object identifier arc in the relative object identifier value being encoded.

8.20.5 EXAMPLE – A relative object identifier value of:

{8571 3 2}

has sub-identifiers of 8571, 3, and 2. The resulting encoding is:

RELATIVE OID	Length	Contents
0D ₁₆	0416	C27B0302 ₁₆

8.21 Encoding for values of the restricted character string types

8.21.1 The data value consists of a string of characters from the character set specified in the ASN.1 type definition.

- **8.21.2** Each data value shall be encoded independently of other data values of the same type.
- **8.21.3** Each character string type shall be encoded as if it had been declared:

[UNIVERSAL x] IMPLICIT OCTET STRING

where x is the number of the universal class tag assigned to the character string type in ITU-T Rec. X.680 | ISO/IEC 8824-1. The value of the octet string is specified in 8.21.4 and 8.21.5.

8.21.4 Where a character string type is specified in ITU-T Rec. X.680 | ISO/IEC 8824-1 by direct reference to an enumerating table (NumericString and PrintableString), the value of the octet string shall be that specified in 8.21.5 for a VisibleString type with the same character string value.

8.21.5 For restricted character strings apart from **UniversalString** and **BMPString**, the octet string shall contain the octets specified in ISO/IEC 2022 for encodings in an 8-bit environment, using the escape sequence and character codings registered in accordance with ISO 2375.

8.21.5.1 An escape sequence shall not be used unless it is one of those specified by one of the registration numbers used to define the character string type in ITU-T Rec. X.680 | ISO/IEC 8824-1.

8.21.5.2 At the start of each string, certain registration numbers shall be assumed to be designated as G0 and/or C0 and/or C1, and invoked (using the terminology of ISO/IEC 2022). These are specified for each type in Table 3, together with the assumed escape sequence they imply.

Туре	Assumed G0 (Registration number)	Assumed C0 & C1 (Registration number)	Assumed escape sequence(s) and locking shift (where applicable)	Explicit escape sequences allowed?	
NumericString	6	None	ESC 2/8 4/2 LS0	No	
PrintableString	6	None	ESC 2/8 4/2 LS0	No	
TeletexString (T61String)	102	106 (C0) 107 (C1)	ESC 2/8 7/5 LS0 ESC 2/1 4/5 ESC 2/2 4/8	Yes	
VideotexString	102	1 (C0) 73 (C1)	ESC 2/8 7/5 LS0 ESC 2/1 4/0 ESC 2/2 4/1	Yes	
VisibleString (ISO646String)	6	None	ESC 2/8 4/2 LS0	No	
IA5String	6	1 (C0)	ESC 2/8 4/2 LS0 ESC 2/1 4/0	No	
GraphicString	6	None	ESC 2/8 4/2 LS0	Yes	
GeneralString	6	1 (C0)	ESC 2/8 4/2 LS0 ESC 2/1 4/0	Yes	

NOTE – Many of the commonly used characters (for example, A-Z) appear in a number of character repertoires with individual registration numbers and escape sequences. Where ASN.1 types allow escape sequences, a number of encodings may be possible for a particular character string (see also 7.3).

8.21.5.3 Certain character string types shall not contain explicit escape sequences in their encodings; in all other cases, any escape sequence allowed by 8.21.5.1 can appear at any time, including at the start of the encoding. Table 3 lists the types for which explicit escape sequences are allowed.

8.21.5.4 Announcers shall not be used unless explicitly permitted by the user of ASN.1.

NOTE – The choice of ASN.1 type provides a limited form of announcer functionality. Specific application protocols may choose to carry announcers in other protocol elements, or to specify in detail the manner of use of announcers.

EXAMPLE

With the ASN.1 type definition:

Name ::= VisibleString

a value:

"Jones"

can be ei	ncoded (primitive	form) as:			
	VisibleString 1A ₁₆	Length 05 ₁₆	Contents 4A6F6E6573 ₁₆		
or (const	ructor form, defin	ite length) as:			
	VisibleString 3A ₁₆	Length 09 ₁₆	Contents		
			OctetString 04 ₁₆	Length 03 ₁₆	Contents 4A6F6E ₁₆
			OctetString 04 ₁₆	Length 02 ₁₆	Contents 6573 ₁₆
or (const	ructor form, indef	inite length) as	3:		
	VisibleString 3A ₁₆	Length 80 ₁₆	Contents		
			OctetString 04_{16} OctetString 04_{16} EOC 00_{16}	Length 03_{16} Length 02_{16} Length 00_{16}	Contents $4A6F6E_{16}$ Contents 6573_{16}

8.21.6 The above example illustrates three of the (many) possible forms available as a sender's option. Receivers are required to handle all permitted forms (see 7.3).

For the UniversalString type, the octet string shall contain the octets specified in ISO/IEC 10646-1, using 8.21.7 the 4-octet canonical form (see 13.2 of ISO/IEC 10646-1). Signatures shall not be used. Control functions may be used provided they satisfy the restrictions imposed by 8.21.9.

8.21.8 For the BMPstring type, the octet string shall contain the octets specified in ISO/IEC 10646-1, using the 2-octet BMP form (see 13.1 of ISO/IEC 10646-1). Signatures shall not be used. Control functions may be used provided they satisfy the restrictions imposed by 8.21.9.

The C0 and C1 control functions of ISO/IEC 6429 may be used with the following exceptions. 8.21.9

NOTE 1 - The effect of this subclause is to allow the useful control functions such as LF, CR, TAB, etc., while forbidding the use of escapes to other character sets.

NOTE 2 - The C0 and C1 control functions are each encoded in two octets for BMPString and four for UniversalString.

- Announcer escape sequences defined in ISO/IEC 2022 shall not be used. a)
 - NOTE 3 The assumed character coding environment is ISO/IEC 10646-1.
- Designating or identifying escape sequences defined in ISO/IEC 2022 shall not be used, including the identifying b) escape sequences permitted by ISO/IEC 10646-1, 17.2 and 17.4.
 - NOTE 4 ASN.1 allows the use of the PermittedAlphabet subtype notation to select the set of allowed characters. PermittedAlphabet is also used to select the level of implementation of ISO/IEC 10646-1. BMPString is always used for the two-octet form and UniversalString for the four-octet form.
- Invoking escape sequence or control sequences of ISO/IEC 2022 shall not be used, such as SHIFT IN (SI), SHIFT c) OUT (SO), or LOCKING SHIFT FOR G3 (SS3)
- d) The coding shall conform to ISO/IEC 10646-1 and remain in that code set.
- Control sequences for identifying subsets of graphic characters according to ISO/IEC 10646-1, 16.3, shall not be used. e) NOTE 5 - ASN.1 applications use subtyping to indicate subsets of the graphic characters of ISO/IEC 10646-1 and to select the ISO/IEC 10646-1 cells that correspond to the control characters of ISO/IEC 6429.
- The escape sequences of ISO/IEC 10646-1, 16.5, shall not be used to switch to ISO/IEC 2022 codes. f)

8.21.10 For the **UTF8string** type, the octet string shall contain the octets specified in ISO/IEC 10646-1, Annex D. Announcers and escape sequences shall not be used, and each character shall be encoded in the smallest number of octets available for that character.

8.22 Encoding for values of the unrestricted character string type

8.22.1 The encoding of a value of the unrestricted character string type shall be the BER encoding of the type as defined in 40.5 of ITU-T Rec. X.680 | ISO/IEC 8824-1.

8.22.2 The contents of the **string-value OCTET STRING** shall be the encoding of the abstract character string value of the unrestricted character string type [see 40.3 a) of ITU-T Rec. X.680 | ISO/IEC 8824-1] using the identified character transfer syntax, and the value of all other fields shall be the same as the values appearing in the abstract value.

8.23 The following "useful types" shall be encoded as if they had been replaced by their definitions given in clauses 42-44 of ITU-T Rec. X.680 | ISO/IEC 8824-1:

- generalized time;
- universal time;
- object descriptor.

9 Canonical encoding rules

The encoding of a data values employed by the canonical encoding rules is the basic encoding described in clause 8, together with the following restrictions and those also listed in clause 11.

9.1 Length forms

If the encoding is constructed, it shall employ the indefinite length form. If the encoding is primitive, it shall include the fewest length octets necessary. [Contrast with 8.1.3.2 b).]

9.2 String encoding forms

Bitstring, octetstring, and restricted character string values shall be encoded with a primitive encoding if they would require no more than 1000 contents octets, and as a constructed encoding otherwise. The string fragments contained in the constructed encoding shall be encoded with a primitive encoding. The encoding of each fragment, except possibly the last, shall have 1000 contents octets. (Contrast with 8.21.6.)

9.3 Set components

The encodings of the component values of a set value shall appear in an order determined by their tags as specified in 8.6 of ITU-T Rec. X.680 | ISO/IEC 8824-1. Additionally, for the purposes of determining the order in which components are encoded when one or more component is an untagged choice type, each untagged choice type is ordered as though it has a tag equal to that of the smallest tag in that choice type or any untagged choice types nested within.

EXAMPLE

In the following which assumes a tagging environment of **IMPLICIT TAGS**:

```
A ::= SET
      {
             [3] INTEGER,
      а
      h
             [1] CHOICE
                    {
                          [2] INTEGER,
                   С
                   d
                          [4] INTEGER
                    },
             CHOICE
      e
                    {
                          CHOICE
                    f
                          {
                                 [5] INTEGER,
                          g
                          h
                                 [6] INTEGER
                          },
                    i
                          CHOICE
                          {
                          j
                                 [0] INTEGER
```

}

}

the order in which the components of the set are encoded will always be e, b, a, since the tag [0] sorts lowest, then [1], then [3].

10 Distinguished encoding rules

}

The encoding of a data values employed by the distinguished encoding rules is the basic encoding described in clause 8, together with the following restrictions and those also listed in clause 11.

10.1 Length forms

The definite form of length encoding shall be used, encoded in the minimum number of octets. [Contrast with 8.1.3.2 b).]

10.2 String encoding forms

For bitstring, octetstring and restricted character string types, the constructed form of encoding shall not be used. (Contrast with 8.21.6.)

10.3 Set components

The encodings of the component values of a set value shall appear in an order determined by their tags as specified in 8.6 of ITU-T Rec. X.680 | ISO/IEC 8824-1.

NOTE – Where a component of the set is an untagged choice type, the location of that component in the ordering will depend on the tag of the choice component being encoded.

11 Restrictions on BER employed by both CER and DER

References in clause 8 and its subclauses to "shall be the BER encoding" shall be interpreted as "shall be the CER or DER encoding, as appropriate". (See 8.16.1, 8.17.1, 8.18.1 and 8.22.1.)

11.1 Boolean values

If the encoding represents the boolean value **TRUE**, its single contents octet shall have all eight bits set to one. (Contrast with 8.2.2.)

11.2 Unused bits

11.2.1 Each unused bit in the final octet of the encoding of a bit string value shall be set to zero.

11.2.2 Where ITU-T Rec. X.680 | ISO/IEC 8824-1, 21.7, applies, the bitstring shall have all trailing 0 bits removed before it is encoded.

NOTE 1 - In the case where a size constraint has been applied, the abstract value delivered by a decoder to the application will be one of those satisfying the size constraint and differing from the transmitted value only in the number of trailing 0 bits.

NOTE 2 – If a bitstring value has no 1 bits, then an encoder shall encode the value with a length of 1 and an initial octet set to 0.

11.3 Real values

11.3.1 If the encoding represents a real value whose base B is 2, then binary encoding employing base 2 shall be used. Before encoding, the mantissa M and exponent E are chosen so that M is either 0 or is odd.

NOTE – This is necessary because the same real value can be regarded as both $\{M, 2, E\}$ and $\{M', 2, E'\}$ with $M \neq M'$ if, for some non-zero integer n:

$$M' = M \times 2^{-n}$$
$$E' = E + n$$

In encoding the value, the binary scaling factor F shall be zero, and M and E shall each be represented in the fewest octets necessary.

11.3.2 If the encoding represents a real value whose base B is 10, then decimal encoding shall be used. In forming the encoding, the following applies:

11.3.2.1 The ISO 6093 NR3 form shall be used (see 8.5.7).

11.3.2.2 SPACE shall not be used within the encoding.

11.3.2.3 If the real value is negative, then it shall begin with a MINUS SIGN (-), otherwise, it shall begin with a digit.

11.3.2.4 Neither the first nor the last digit of the mantissa may be a 0.

11.3.2.5 The last digit in the mantissa shall be immediately followed by FULL STOP (.), followed by the exponent-mark "E".

11.3.2.6 If the exponent has the value 0, it shall be written "+0", otherwise the exponent's first digit shall not be zero, and PLUS SIGN shall not be used.

11.4 GeneralString values

The encoding of values of the **GeneralString** type (and all other restricted character string types defined by reference to the International Register of Coded Character Sets) shall generate escape sequences to designate and invoke a new register entry only when the register entry for the character is not currently designated as the G0, G1, G2, G3, C0, or C1 set. All designations and invocations shall be into the smallest numbered G or C set for which there is an escape sequence defined in the entry of the International Register of Coded Character Sets to be used with Escape Sequences.

NOTE 1 – For the purposes of the above clause, G0 is the smallest numbered G set, followed by G1, G2, and G3 in order. C0 is the smallest numbered C set, followed by C1.

NOTE 2 – Each character in a character string value is associated with a particular entry in the International Register of Coded Character Sets.

11.5 Set and sequence components with default value

The encoding of a set value or sequence value shall not include an encoding for any component value which is equal to its default value.

11.6 Set-of components

The encodings of the component values of a set-of value shall appear in ascending order, the encodings being compared as octet strings with the shorter components being padded at their trailing end with 0-octets.

NOTE – The padding octets are for comparison purposes only and do not appear in the encodings.

11.7 GeneralizedTime

11.7.1 The encoding shall terminate with a "Z", as described in the ITU-T Rec. X.680 | ISO/IEC 8824-1 clause on GeneralizedTime.

11.7.2 The seconds element shall always be present.

11.7.3 The fractional-seconds elements, if present, shall omit all trailing zeros; if the elements correspond to 0, they shall be wholly omitted, and the decimal point element also shall be omitted.

EXAMPLE

A seconds element of "26.000" shall be represented as "26"; a seconds element of "26.5200" shall be represented as "26.52".

11.7.4 The decimal point element, if present, shall be the point option ".".

11.7.5 Midnight (GMT) shall be represented in the form: "YYYYMMDD000000Z"

where "YYYYMMDD" represents the day following the midnight in question.

EXAMPLE

Examples of valid representations:

- "19920521000002"
- "19920622123421Z"
- "19920722132100.3Z"

Examples of invalid representations:

"9207221321Z"

"19920520240000Z"	(midnight represented incorrectly)
"19920622123421.0Z"	(spurious trailing zeros)
"19920722132100.30Z"	(spurious trailing zeros)

11.8 UTCTime

11.8.1 The encoding shall terminate with "Z", as described in the ITU-T X.680 | ISO/IEC 8824-1 clause on UTCTime.

11.8.2 The seconds element shall always be present.

11.8.3 Midnight (GMT) shall be represented in the form: "YYMMDD000000Z"

where "YYMMDD" represents the day following the midnight in question.

rrectly)
)

12 Use of BER, CER and DER in transfer syntax definition

12.1 The encoding rules specified in this Recommendation | International Standard can be referenced and applied whenever there is a need to specify an unambiguous, undivided and self-delimiting octet string representation for all of the values of a single ASN.1 type.

(seconds of "00" omitted)

NOTE – All such octet strings are unambiguous within the scope of the single ASN.1 type. They would not necessarily be unambiguous if mixed with encodings of a different ASN.1 type.

12.2 The following object identifier and object descriptor values are assigned to identify and describe the basic encoding rules specified in this Recommendation | International Standard:

```
{joint-iso-itu-t asn1 (1) basic-encoding (1)}
```

and:

"Basic Encoding of a single ASN.1 type".

12.3 The following object identifier and object descriptor values are assigned to identify and describe the canonical encoding rules specified in this Recommendation | International Standard:

{joint-iso-itu-t asn1(1) ber-derived(2) canonical-encoding(0)}

and:

"Canonical encoding of a single ASN.1 type".

12.4 The following object identifier and object descriptor values are assigned to identify and describe the distinguished encoding rules specified in this Recommendation | International Standard:

{joint-iso-itu-t asn1(1) ber-derived(2) distinguished-encoding(1)}

and

"Distinguished encoding of a single ASN.1 type".

12.5 Where an unambiguous specification defines an abstract syntax as a set of abstract values, each of which is a value of some specifically named ASN.1 type, usually (but not necessarily) a choice type, then one of the object identifier values specified in 12.2, 12.3 or 12.4 may be used with the abstract syntax name to identify the basic encoding rules, canonical encoding rules or distinguished encoding rules, respectively, to the specifically named ASN.1 type used in defining the abstract syntax.

12.6 The names specified in 12.2, 12.3 and 12.4 shall not be used with an abstract syntax name to identify a transfer syntax unless the conditions of 12.5 for the definition of the abstract syntax are met.

Annex A

Example of encodings

(This annex does not form an integral part of this Recommendation | International Standard)

This annex illustrates the basic encoding rules specified in this Recommendation | International Standard by showing the representation in octets of a (hypothetical) personnel record which is defined using ASN.1.

A.1 ASN.1 description of the record structure

The structure of the hypothetical personnel record is formally described below using ASN.1 specified in ITU-T Rec. X.680 | ISO/IEC 8824-1 for defining types.

```
PersonnelRecord ::= [APPLICATION 0] IMPLICIT SET {
     Name
                       Name,
     title
                       [0] VisibleString,
     number
                       EmployeeNumber,
     dateOfHire
                       [1] Date,
     nameOfSpouse
                       [2] Name,
      children
                       [3] IMPLICIT
           SEQUENCE OF ChildInformation DEFAULT {} }
ChildInformation ::= SET
      { name
                       Name,
       dateOfBirth
                       [0] Date}
Name ::= [APPLICATION 1] IMPLICIT SEQUENCE
      { givenName
                       VisibleString,
        initial
                       VisibleString,
        familyName
                       VisibleString}
EmployeeNumber ::= [APPLICATION 2] IMPLICIT INTEGER
Date ::= [APPLICATION 3] IMPLICIT VisibleString -- YYYYMMDD
```

A.2 ASN.1 description of a record value

The value of John Smith's personnel record is formally described below using ASN.1.

```
{ name {givenName "John", initial "P", familyName "Smith"},
     title
                       "Director",
     number
                        51,
     dateOfHire
                        "19710917",
                        {givenName "Mary", initial "T", familyName "Smith"},
     nameOfSpouse
     children
           {
                  {name {givenName "Ralph",initial "T",familyName "Smith"},
                        dateOfBirth "19571111"
                  {name {givenName "Susan",initial "B",familyName "Jones"},
                        dateOfBirth "19590717"
                 }
           }
     }
```

A.3 Representation of this record value

The representation in octets of the record value given above (after applying the basic encoding rules defined in this Recommendation | International Standard) is shown below. The values of identifiers, lengths, and the contents of integers are shown in hexadecimal, two hexadecimal digits per octet. The values of the contents of character strings are shown as text, one character per octet.

Personl.	т1									
record	Length	N	T		Center	- Contents	1			\longrightarrow
60	8185	Name	Length				_			
		61	10	VisibleString		n Contents "John"				
				1A	04		_			
				VisibleString 1A	g Length 01	n Contents "P"				
				VisibleString						
				1A	, Lengu 05	"Smith"				
		Title	Length		- Conten		_			
		A0	0A	VisibleString						
		710	04	1A	, Lengu 08	"Director"				
		Employee		174	00	Director				
		number	Length	Contents						
		42	01	33						
IÍ		Date of								
IÍ		hire	Length	·	- Conten		_			
		A1	0A	Date	Length					
				43	08	"19710917"			•	
		Spouse	Length	·		Contents -		\longrightarrow		
		A2	12	Name	Length	·				
				61	10	VisibleString	-	Contents		
						1A	04	"Mary"		
						VisibleString	-	Contents		
						1A	01	"T"	4	
						VisibleString		Contents "Smith"		
		[2]	Lanath			1A	05 — Conter			
		[3] A3	Length 42	Set	Longth	,		Contents -		\rightarrow
		AS	42	31	Length 1F	Name	Length		- Contents	\longrightarrow
				51	11	61	11	VisibleString		Contents
						01	11	1A	05	"Ralph"
								VisibleString		Contents
								1A	01	"T"
								VisibleString		Contents
								1A 8	05	"Smith"
						Date of birth	Length	· · · · · · · · · · · · · · · · · · ·	- Contents	>
						A0	0Ă	Date	Length	Contents
IÍ								43	08	"19571111"
				Set	Length	<i>(</i>		- Contents -		\longrightarrow
IÍ				31	1F	Name	Length	<i>←</i>	- Contents	\longrightarrow
						61	11	VisibleString	Length	Contents
								1A	05	"Susan"
								VisibleString	Length	Contents
IÍ								1A	01	"B"
IÍ								VisibleString	Length	Contents
								1A	05	"Jones"
						Date of birth	Length	·	- Contents	\longrightarrow
						A0	0A	Date	Length	Contents
								43	08	"19590717"

Annex B

Assignment of object identifier values

(This annex does not form an integral part of this Recommendation | International Standard)

The following values are assigned in this Recommendation | International Standard:

Subclause Object Identifier Value

12.2 {joint-iso-itu-t asn1 (1) basic-encoding (1)}

Object Descriptor Value

"Basic Encoding of a single ASN.1 type"

Subclause Object Identifier Value

12.3 {joint-iso-itu-t asn1(1) ber-derived(2) canonical-encoding(0)}

Object Descriptor Value

"Canonical encoding of a single ASN.1 type"

Subclause Object Identifier Value

12.4 {joint-iso-itu-t asn1(1) ber-derived(2) distinguished-encoding(1)}

Object Descriptor Value

"Distinguished encoding of a single ASN.1 type"

Annex C

Illustration of real value encoding

(This annex does not form an integral part of this Recommendation | International Standard)

C.1 A sender will normally examine his own hardware floating point representation to determine the (value-independent) algorithms to be used to transfer values between this floating-point representation and the length and contents octets of the encoding of an ASN.1 real value. This annex illustrates the steps which could be taken in such a process by using the (artificial) hardware floating point representation of the mantissa shown in Figure C.1.

It is assumed that the exponent can easily be obtained from the floating point hardware as an integer value E.




Figure C.1 – Floating point representation

C.2 The contents octets which need to be generated for sending a non-zero value using binary encoding (as specified in the body of this Recommendation | International Standard) are:

1 S bb ff ee Octets for E Octets for N

where S (the mantissa sign) is dependent on the value to be converted, bb is a fixed value (say 10) to represent the base (in this case let us assume base 16), ff is the fixed F value calculated as described in C.3, and ee is a fixed length of exponent value calculated as described in C.4. (This annex does not treat the case where E needs to exceed three octets.)

C.3 The algorithm will transmit octets 1 to 5 of the hardware representation as the value of N, after forcing bits 8 to 3 of octet 1 and bits 4 to 1 of octet 5 to zero. The implied decimal point is assumed to be positioned between bits 2 and 1 of octet 1 in the hardware representation which delivers the value of E. Its implied position can be shifted to the nearest point after the end of octet 5 by reducing the value of E before transmission. In our example system we can shift by four bits for every exponent decrement (because we are assuming base 16), so a decrement of 9 will position the implied point between bits 6 and 5 of octet 6. Thus the value of M is N multiplied by 2^3 to position the point correctly in M. (The implied position in N, the octets transferred, is after bit 1 of octet 5.) Thus we have the crucial parameters:

F = 3 (so ff is 11)

exponent decrement = 9

C.4 The length needed for the exponent is now calculated by working out the maximum number of octets needed to represent the values:

 E_{min} – excess – exponent decrement

E_{max} - excess - exponent decrement

where E_{min} and E_{max} are minimum and maximum integer values of the exponent representation, excess is any value which needs subtracting to produce the true exponent value, and the exponent decrement is as calculated in C.3. Let us assume this gives a length of 3 octets. Then ee is 10. Let us also assume excess is zero.

- **C.5** The transmission algorithm is now:
 - a) Transmit the basic encoding rules identifier octets field with a tag for ASN.1 type real.
 - b) Test for zero, and if so, transmit an ASN.1 basic encoding rules length field with value of zero (no contents octets), and end the algorithm.
 - c) Test and remember the mantissa sign, and negate the mantissa if negative.
 - d) Transmit an ASN.1 basic encoding rules length field with value of 9, then:
 - 11101110, if negative; or

- 10101110, if positive.
- e) Produce and transmit the 3 octet exponent with value:

E – 9

f) Zero bits 8 to 3 of octet 1 and bits 4 to 1 of octet 5, then transmit the 5 octet mantissa.

C.6 The receiving algorithm has to be prepared to handle any ASN.1 basic encoding, but here the floating point unit can be directly used. We proceed as follows:

- a) Check octet 1 of the contents; if it is 1x101110 we have a transmission compatible with ours, and can simply reverse the sending algorithm.
- b) Otherwise, for character encoding, invoke standard character decimal to floating point conversion software, and deal with a "SpecialRealValue" according to the application semantics (perhaps setting the largest and smallest number the hardware floating point can handle).
- c) For a binary transmission, put N into the floating point unit, losing octets at the least significant end if necessary, multiply by 2^F, and by B^E, then negate if necessary. Implementors may find optimization possible in special cases, but may find (apart from the optimization relating to transmissions from a compatible machine) that testing for them loses more than they gain.
- C.7 The above algorithms are illustrative only. Implementors will, of course, determine their own best strategies.

SERIES OF ITU-T RECOMMENDATIONS

- Series A Organization of the work of ITU-T
- Series B Means of expression: definitions, symbols, classification
- Series C General telecommunication statistics
- Series D General tariff principles
- Series E Overall network operation, telephone service, service operation and human factors
- Series F Non-telephone telecommunication services
- Series G Transmission systems and media, digital systems and networks
- Series H Audiovisual and multimedia systems
- Series I Integrated services digital network
- Series J Cable networks and transmission of television, sound programme and other multimedia signals
- Series K Protection against interference
- Series L Construction, installation and protection of cables and other elements of outside plant
- Series M TMN and network maintenance: international transmission systems, telephone circuits, telegraphy, facsimile and leased circuits
- Series N Maintenance: international sound programme and television transmission circuits
- Series O Specifications of measuring equipment
- Series P Telephone transmission quality, telephone installations, local line networks
- Series Q Switching and signalling
- Series R Telegraph transmission
- Series S Telegraph services terminal equipment
- Series T Terminals for telematic services
- Series U Telegraph switching
- Series V Data communication over the telephone network
- Series X Data networks and open system communications
- Series Y Global information infrastructure and Internet protocol aspects
- Series Z Languages and general software aspects for telecommunication systems