ITU-T

X.509

TELECOMMUNICATION STANDARDIZATION SECTOR OF ITU (10/2019)

SERIES X: DATA NETWORKS, OPEN SYSTEM COMMUNICATIONS AND SECURITY Directory

Information technology – Open Systems
Interconnection – The Directory: Public-key and attribute certificate frameworks

Recommendation ITU-T X.509



## ITU-T X-SERIES RECOMMENDATIONS

## DATA NETWORKS, OPEN SYSTEM COMMUNICATIONS AND SECURITY

PUBLIC DATA NETWORKS	
Services and facilities	X.1-X.19
Interfaces	X.20-X.49
Transmission, signalling and switching	X.50-X.89
Network aspects	X.90-X.149
Maintenance	X.150-X.179
Administrative arrangements	X.180-X.199
OPEN SYSTEMS INTERCONNECTION	
Model and notation	X.200-X.209
Service definitions	X.210-X.219
Connection-mode protocol specifications	X.220-X.229
Connectionless-mode protocol specifications	X.230-X.239
PICS proformas	X.240-X.259
Protocol Identification	X.260-X.269
Security Protocols	X.270-X.279
Layer Managed Objects	X.280-X.289
Conformance testing	X.290-X.299
INTERWORKING BETWEEN NETWORKS	
General	X.300-X.349
Satellite data transmission systems	X.350-X.369
IP-based networks	X.370-X.379
MESSAGE HANDLING SYSTEMS	X.400-X.499
DIRECTORY	X.500-X.599
OSI NETWORKING AND SYSTEM ASPECTS	
Networking	X.600-X.629
Efficiency	X.630-X.639
Quality of service	X.640-X.649
Naming, Addressing and Registration	X.650-X.679
Abstract Syntax Notation One (ASN.1)	X.680-X.699
OSI MANAGEMENT	
Systems management framework and architecture	X.700-X.709
Management communication service and protocol	X.710-X.719
Structure of management information	X.720-X.729
Management functions and ODMA functions	X.730-X.799
SECURITY	X.800-X.849
OSI APPLICATIONS	
Commitment, concurrency and recovery	X.850-X.859
Transaction processing	X.860-X.879
Remote operations	X.880-X.889
Generic applications of ASN.1	X.890-X.899
OPEN DISTRIBUTED PROCESSING	X.900-X.999
INFORMATION AND NETWORK SECURITY	X.1000-X.1099
SECURE APPLICATIONS AND SERVICES (1)	X.1100-X.1199
CYBERSPACE SECURITY	X.1200-X.1299
SECURE APPLICATIONS AND SERVICES (2)	X.1300-X.1499
CYBERSECURITY INFORMATION EXCHANGE	X.1500-X.1599
CLOUD COMPUTING SECURITY	X.1600-X.1699
QUANTUM COMMUNICATION	X.1700-X.1729

 $For {\it further details, please refer to the list of ITU-T Recommendations.}$ 

## INTERNATIONAL STANDARD ISO/IEC 9594-8 RECOMMENDATION ITU-T X.509

# Information technology – Open Systems Interconnection – The Directory: Public-key and attribute certificate frameworks

#### **Summary**

Recommendation ITU-T X.509 | ISO/IEC 9594-8 defines frameworks for public-key infrastructure (PKI) and privilege management infrastructure (PMI). It introduces the basic concept of asymmetric cryptographic techniques. It specifies the following data types: public-key certificate, attribute certificate, certificate revocation list (CRL) and attribute certificate revocation list (ACRL). It also defines several certificates and CRL extensions, and it defines directory schema information allowing PKI and PMI related data to be stored in a directory. In addition, it defines entity types, such as certification authority (CA), attribute authority (AA), relying party, privilege verifier, trust broker and trust anchor. It specifies the principles for certificate validation, validation path, certificate policy, etc. It also includes a specification for authorization validation lists that allow for fast validation and restrictions on communications.

#### History

Edition	Recommendation	Approval	Study Group	Unique ID*
1.0	ITU-T X.509	1988-11-25		11.1002/1000/2999
2.0	ITU-T X.509	1993-11-16	7	11.1002/1000/3000
3.0	ITU-T X.509	1997-08-09	7	11.1002/1000/4123
3.1	ITU-T X.509 (1997) Technical Cor. 1	2000-03-31	7	11.1002/1000/5033
3.2	ITU-T X.509 (1997) Technical Cor. 2	2001-02-02	7	11.1002/1000/5311
3.3	ITU-T X.509 (1997) Technical Cor. 3	2001-10-29	7	11.1002/1000/5559
3.4	ITU-T X.509 (1997) Technical Cor. 4	2002-04-13	17	11.1002/1000/6025
3.5	ITU-T X.509 (1997) Technical Cor. 5	2003-02-13	17	11.1002/1000/6236
3.6	ITU-T X.509 (1997) Technical Cor. 6	2004-04-29	17	11.1002/1000/7285
4.0	ITU-T X.509	2000-03-31	7	11.1002/1000/5034
4.1	ITU-T X.509 (2000) Technical Cor. 1	2001-10-29	7	11.1002/1000/5560
4.2	ITU-T X.509 (2000) Technical Cor. 2	2002-04-13	17	11.1002/1000/6026
4.3	ITU-T X.509 (2000) Technical Cor. 3	2004-04-29	17	11.1002/1000/7284
4.4	ITU-T X.509 (2000) Technical Cor. 4	2007-01-13	17	11.1002/1000/8637
5.0	ITU-T X.509	2005-08-29	17	11.1002/1000/8501
5.1	ITU-T X.509 (2005) Cor. 1	2007-01-13	17	11.1002/1000/9051
5.2	ITU-T X.509 (2005) Cor. 2	2008-11-13	17	11.1002/1000/9591
5.3	ITU-T X.509 (2005) Cor. 3	2011-02-13	17	11.1002/1000/11042
5.4	ITU-T X.509 (2005) Cor. 4	2012-04-13	17	11.1002/1000/11577
6.0	ITU-T X.509	2008-11-13	17	11.1002/1000/9590
6.1	ITU-T X.509 (2008) Cor. 1	2011-02-13	17	11.1002/1000/11043
6.2	ITU-T X.509 (2008) Cor. 2	2012-04-13	17	11.1002/1000/11578
6.3	ITU-T X.509 (2008) Cor. 3	2012-10-14	17	11.1002/1000/11736
7.0	ITU-T X.509	2012-10-14	17	11.1002/1000/11735
7.1	ITU-T X.509 (2012) Cor. 1	2015-05-29	17	11.1002/1000/12474
7.2	ITU-T X.509 (2012) Cor. 2	2016-04-29	17	11.1002/1000/12844
7.3	ITU-T X.509 (2012) Cor. 3	2016-10-14	17	11.1002/1000/13032
8.0	ITU-T X.509	2016-10-14	17	11.1002/1000/13031
9.0	ITU-T X.509	2019-10-14	17	11.1002/1000/14033

## Keywords

Attribute, attribute authority, certificate, certification authority, distinguished name, PKI, PMI, trust anchor, validation.

<sup>\*</sup> To access the Recommendation, type the URL http://handle.itu.int/ in the address field of your web browser, followed by the Recommendation's unique ID. For example, <a href="http://handle.itu.int/11.1002/1000/11830-en">http://handle.itu.int/11.1002/1000/11830-en</a>.

#### **FOREWORD**

The International Telecommunication Union (ITU) is the United Nations specialized agency in the field of telecommunications, information and communication technologies (ICTs). The ITU Telecommunication Standardization Sector (ITU-T) is a permanent organ of ITU. ITU-T is responsible for studying technical, operating and tariff questions and issuing Recommendations on them with a view to standardizing telecommunications on a worldwide basis.

The World Telecommunication Standardization Assembly (WTSA), which meets every four years, establishes the topics for study by the ITU-T study groups which, in turn, produce Recommendations on these topics.

The approval of ITU-T Recommendations is covered by the procedure laid down in WTSA Resolution 1.

In some areas of information technology which fall within ITU-T's purview, the necessary standards are prepared on a collaborative basis with ISO and IEC.

#### **NOTE**

In this Recommendation, the expression "Administration" is used for conciseness to indicate both a telecommunication administration and a recognized operating agency.

Compliance with this Recommendation is voluntary. However, the Recommendation may contain certain mandatory provisions (to ensure, e.g., interoperability or applicability) and compliance with the Recommendation is achieved when all of these mandatory provisions are met. The words "shall" or some other obligatory language such as "must" and the negative equivalents are used to express requirements. The use of such words does not suggest that compliance with the Recommendation is required of any party.

## INTELLECTUAL PROPERTY RIGHTS

ITU draws attention to the possibility that the practice or implementation of this Recommendation may involve the use of a claimed Intellectual Property Right. ITU takes no position concerning the evidence, validity or applicability of claimed Intellectual Property Rights, whether asserted by ITU members or others outside of the Recommendation development process.

As of the date of approval of this Recommendation, ITU had received notice of intellectual property, protected by patents, which may be required to implement this Recommendation. However, implementers are cautioned that this may not represent the latest information and are therefore strongly urged to consult the TSB patent database at <a href="http://www.itu.int/ITU-T/ipr/">http://www.itu.int/ITU-T/ipr/</a>.

## © ITU 2019

All rights reserved. No part of this publication may be reproduced, by any means whatsoever, without the prior written permission of ITU.

## **CONTENTS**

1	Scope	3
2	Norm	native references
_	2.1	Identical Recommendations   International Standards
	2.2	Paired Recommendations   International Standards equivalent in technical content
	2.3	Recommendations
	2.4	Other references
3		itions
,	3.1	OSI Reference Model security architecture definitions
	3.1	Baseline identity management terms and definitions
	3.3	Directory model definitions
	3.4	Access control framework definitions
	3.5	Public-key and attribute certificate definitions.
		•
1		eviations
5	Conv	entions
5	Fram	eworks overview
	6.1	Digital signatures
	6.2	Public-key cryptography and cryptographic algorithms
	6.3	Distinguished encoding of basic encoding rules
	6.4	Applying distinguished encoding
	6.5	Using repositories
SEC	TION 2	– PUBLIC-KEY CERTIFICATE FRAMEWORK
7		c keys and public-key certificates
'	7.1	Introduction
	7.1	Public-key certificate
	7.2	Public-key certificate extensions
	7.3 7.4	Types of public-key certificates
	7.4	Trust anchor
	7.5 7.6	Entity relationship
	7.0	•
	7.7	Certification path Generation of key pairs
	7.8 7.9	· ·
	7.9	Public-key certificate creation
	7.11	Uniqueness of names.
	7.12 7.13	Indirect CRLs
		Repudiation of a digital signing
3		models
	8.1	Three-cornered trust model
	8.2	Four cornered trust model
)	Publi	c-key certificate and CRL extensions
	9.1	Policy handling
	9.2	Key and policy information extensions
	9.3	Subject and issuer information extensions
	9.4	Certification path constraint extensions
	9.5	Basic CRL extensions
	9.6	CRL distribution points and delta CRL extensions
	9.7	Authorization and validation list extensions
	9.8	Alternative cryptographic algorithms and digital signature extensions
10	Delta	CRL relationship to base
11		orization and validation lists
-	11.1	Authorization and validation list concept

	11.2	The authorizer
	11.3 11.4	Authorization and validation list syntax
12		ication path processing procedure
12	12.1	Path processing inputs
	12.1	Path processing outputs
	12.2	Path processing variables
	12.3	Initialization step
	12.5	Public-key certificate processing
10		
13		lirectory schema
	13.1	PKI directory object classes and name forms
	13.2	PKI directory attributes
	13.3	PKI directory matching rules
	13.4	PKI directory syntax definitions
SECT	ION 3	– ATTRIBUTE CERTIFICATE FRAMEWORK
14		oute certificates
	14.1	General
	14.2	Attribute certificate syntax
	14.3	Multiple cryptographic algorithms for attribute certificates
	14.4	Delegation paths
	14.5	Attribute certificate revocation lists
15	Attrib	oute authority, source of authority and certification authority relationship
	15.1	Privilege in attribute certificates
	15.2	Privilege in public-key certificates
16	PMI r	nodels
	16.1	General model
	16.2	Control model
	16.3	Delegation model
	16.4	Group assignment model
	16.5	Roles model
	16.6	Recognition of Authority Model
	16.7	XML privilege information attribute
	16.8	Permission attribute and matching rule
17		oute certificate and attribute certificate revocation list extensions
. /	17.1	Basic privilege management extensions
	17.1	Privilege revocation extensions
	17.2	Source of authority extensions
	17.3	Role extensions
	17.4	Delegation extensions
	17.5	Recognition of authority extensions
	17.7	Use of alternative digital signature algorithm and digital signature extensions
10		
18	_	gation path processing procedure
	18.1	Basic processing procedure
	18.2	Role processing procedure
	18.3	Delegation processing procedure
19		lirectory schema
	19.1	PMI directory object classes
	19.2	PMI directory attributes
	19.3	PMI general directory matching rules
Annex	x A – P	Public-key and attribute certificate frameworks
Anne	к B – R	eference definition of cryptographic algorithms
		rtificate extension attribute types

		Pag
C.1	Certificate extension attribute concept	16
C.2	Formal specification for certificate extension attribute types	16
Annex D -	External ASN.1 modules	17
Annex E –	CRL generation and processing rules	18
E.1	Introduction	18
E.2	Determine parameters for CRLs	18
E.3	Determine CRLs required	18
E.4	Obtain CRLs	18
E.5	Process CRLs	18
Annex F – l	Examples of delta CRL issuance	18
Annex G -	Privilege policy and privilege attribute definition examples	18
G.1	Introduction	18
G.2	Sample syntaxes	18
G.3	Privilege attribute example	19
Annex H –	An introduction to public key cryptography <sup>2)</sup>	19
	Examples of use of certification path constraints	19
I.1	Example 1: Use of basic constraints	19
I.2	Example 2: Use of policy mapping and policy constraints	19
I.3	Use of name constraints extension	19
Annex J – (	Guidance on determining for which policies a certification path is valid	20
J.1	Certification path valid for a user-specified policy required	20
J.2	Certification path valid for any policy required	20
J.3	Certification path valid regardless of policy	20
J.4	Certification path valid for a user-specific policy desired, but not required	20
Annex K –	Key usage certificate extension issues	20
	Deprecated extensions	20
L.1	CRL scope extension.	20
	•	
	Directory concepts	21
M.1	Scope	21
M.2	The directory attribute concept.	21
M.3	Basic directory concepts	21
M.4	Subtrees	21
M.5	Directory distinguished names	21
M.6	Directory schema	21
	Considerations on strong authentication	21
N.1	Introduction	21
N.2	One-way authentication	21
N.3	Two-way authentication	21
N.4	Three-way authentication	21
N.5	Five-way authentication (initiated by A)	21
N.6	Five-way authentication (initiated by B)	21
Annex O –	Alphabetical list of information item definitions	22
Annex P –	Amendments and corrigenda	22
Bibliograph	y	22

#### Introduction

Many applications have requirements for security to protect against threats to the communication of information. Virtually all security services are dependent upon the identities of the communicating parties being reliably known, i.e., authenticated.

This Recommendation | International Standard defines a framework for public-key certificates. This framework includes the specification of data objects used to represent the public-key certificates themselves, as well as revocation notices for issued public-key certificates that should no longer be trusted. It defines some critical components of a public-key infrastructure (PKI), but it does not define a PKI in its entirety. However, this Recommendation | International Standard provides the foundation upon which full PKIs and their specifications can be built.

Similarly, this Recommendation | International Standard defines a framework for attribute certificates. This framework includes the specification of data objects used to represent the attribute certificates themselves, as well as revocation notices for issued attribute certificates that should no longer be trusted. It defines some critical components of a privilege management infrastructure (PMI), but it does not define a PMI in its entirety. However, this Recommendation | International Standard provides the foundation upon which full PMIs and their specifications can be built.

Directory schema definitions allow PKI and PMI information to be represented in a directory according to the specification found in the Directory Specifications (Rec. ITU-T X.500 | ISO/IEC 9594-1, Rec. ITU-T X.501 | ISO/IEC 9594-2, Rec. ITU-T X.511 | ISO/IEC 9594-3, Rec. ITU-T X.518 | ISO/IEC 9594-4, Rec. ITU-T X.519 | ISO/IEC 9594-5, Rec. ITU-T X.520 | ISO/IEC 9594-6, Rec ITU-T X.521 | ISO/IEC 9594-7 and Rec. ITU-T X.525 | ISO/IEC 9594-9) or according to the lightweight directory access protocol (LDAP) specification.

This Recommendation | International Standard provides the foundation frameworks upon which industry profiles can be defined by other standards groups and industry forums. Many of the features defined as optional in these frameworks may be mandated for use in certain environments through profiles. This ninth edition technically revises and enhances the eighth edition of this Recommendation | International Standard.

This ninth edition specifies versions 1, 2 and 3 of public-key certificates, versions 1 and 2 of certificate revocation lists and version 2 of attribute certificates.

The extensibility function was added in an earlier edition with version 3 of the public-key certificate and with version 2 of the certificate revocation list and was incorporated into the attribute certificate from its initial inception.

Annex A, which is an integral part of this Recommendation | International Standard, provides the ASN.1 modules which contain all of the definitions associated with the frameworks.

Annex B, which is not an integral part of this Recommendation | International Standard, lists object identifiers assigned to cryptographic algorithms defined by other specifications. It is provided for easy reference and import into other ASN.1 modules.

Annex C, which is an integral part of this Recommendation | International Standard, provides definitions for how certificate extension types may be represented by directory attribute types.

Annex D, which is not an integral part of this Recommendation | International Standard, includes extracts of external ASN.1 modules referenced by this Recommendation | International Standard.

Annex E, which is an integral part of this Recommendation | International Standard, provides rules for generating and processing certificate revocation lists (CRLs).

Annex F, which is not an integral part of this Recommendation | International Standard, provides examples of delta certificate revocation list (CRL) issuance.

Annex G, which is not an integral part of this Recommendation | International Standard, provides examples of privilege policy syntaxes and privilege attributes.

Annex H, which is not an integral part of this Recommendation | International Standard, is an introduction to public-key cryptography.

Annex I, which is not an integral part of this Recommendation | International Standard, contains examples of the use of certification path constraints.

Annex J, which is not an integral part of this Recommendation | International Standard, provides guidance for public-key infrastructure (PKI) enabled applications on the processing of certificate policy while in the certification path validation process.

Annex K, which is not an integral part of this Recommendation | International Standard, provides guidance on the use of the contentCommitment bit in the keyUsage certificate extension.

Annex L, which is not an integral part of this Recommendation | International Standard, includes public-key and attribute certificate extensions that have been deprecated.

Annex M, which is not an integral part of this Recommendation | International Standard, gives a short introduction to directory and distinguished name concepts.

Annex N, which is not an integral part of this Recommendation | International Standard, provides some general considerations on strong authentication.

Annex O, which is not an integral part of this Recommendation | International Standard, contains an alphabetical list of information item definitions in this Recommendation | International Standard.

Annex P, which is not an integral part of this Recommendation | International Standard, lists the amendments and defect reports that have been incorporated to form this edition of this Recommendation | International Standard.

## INTERNATIONAL STANDARD ITU-T RECOMMENDATION

# Information technology – Open Systems Interconnection – The Directory: Public-key and attribute certificate frameworks

## SECTION 1 – GENERAL

## 1 Scope

This Recommendation | International Standard addresses some of the security requirements in the areas of authentication and other security services through the provision of a set of frameworks upon which full services can be based. Specifically, this Recommendation | International Standard defines frameworks for:

- public-key certificates; and
- attribute certificates.

The public-key certificate framework defined in this Recommendation | International Standard specifies the information objects and data types for a public-key infrastructure (PKI), including public-key certificates, certificate revocation lists (CRLs), trust broker and authorization and validation lists (AVLs). The attribute certificate framework specifies the information objects and data types for a privilege management infrastructure (PMI), including attribute certificates, and attribute certificate revocation lists (ACRLs). This Recommendation | International Standard also provides the framework for issuing, managing, using and revoking certificates. An extensibility mechanism is included in the defined formats for both certificate types and for all revocation list schemes. This Recommendation | International Standard also includes a set of extensions, which is expected to be generally useful across a number of applications of PKI and PMI. The schema components (including object classes, attribute types and matching rules) for storing PKI and PMI information in a directory, are included in this Recommendation | International Standard.

This Recommendation | International Standard specifies the framework for strong authentication, involving credentials formed using cryptographic techniques. It is not intended to establish this as a general framework for authentication, but it can be of general use for applications which consider these techniques adequate.

Authentication (and other security services) can only be provided within the context of a defined security policy. It is a matter for users of an application to define their own security policy.

## 2 Normative references

The following Recommendations and International Standards contain provisions which, through reference in this text, constitute provisions of this Recommendation | International Standard. At the time of publication, the editions indicated were valid. All Recommendations and Standards are subject to revision, and parties to agreements based on this Recommendation | International Standard are encouraged to investigate the possibility of applying the most recent edition of the Recommendations and Standards listed below. Members of IEC and ISO maintain registers of currently valid International Standards. The Telecommunication Standardization Bureau of the ITU maintains a list of currently valid ITU-T Recommendations.

## 2.1 Identical Recommendations | International Standards

- Recommendation ITU-T X.411 (1999) | ISO/IEC 10021-4:2003, Information technology Message Handling Systems (MHS) – Message Transfer System: Abstract Service Definition and Procedures.
- Recommendation ITU-T X.500 (2019) | ISO/IEC 9594-1:2019, Information technology Open Systems Interconnection The Directory: Overview of concepts, models and services.
- Recommendation ITU-T X.501 (2019) | ISO/IEC 9594-2:2019, Information technology Open Systems Interconnection – The Directory: Models.
- Recommendation ITU-T X.511 (2019) | ISO/IEC 9594-3:2019, Information technology Open Systems Interconnection – The Directory: Abstract service definition.
- Recommendation ITU-T X.518 (2019) | ISO/IEC 9594-4:2019, Information technology Open Systems Interconnection The Directory: Procedures for distributed operation.
- Recommendation ITU-T X.519 (2019) | ISO/IEC 9594-5:2019, Information technology Open Systems Interconnection The Directory: Protocol specifications.

- Recommendation ITU-T X.520 (2019) | ISO/IEC 9594-6:2019, Information technology Open Systems Interconnection – The Directory: Selected attribute types.
- Recommendation ITU-T X.521 (2019) | ISO/IEC 9594-7:2019, Information technology Open Systems Interconnection – The Directory: Selected object classes.
- Recommendation ITU-T X.525 (2019) | ISO/IEC 9594-9:2019, Information technology Open Systems Interconnection – The Directory: Replication.
- Recommendation ITU-T X.660 (2011) | ISO/IEC 9834-1:2012, Information technology Open Systems
   Interconnection Procedures for the operation of OSI Registration Authorities: General procedures and
   top arcs of the International Object Identifier tree.
- Recommendation ITU-T X.680 (2015) | ISO/IEC 8824-1:2015, Information technology Abstract Syntax Notation One (ASN.1): Specification of basic notation.
- Recommendation ITU-T X.681 (2015) | ISO/IEC 8824-2:2015, Information technology Abstract Syntax Notation One (ASN.1): Information object specification.
- Recommendation ITU-T X.682 (2015) | ISO/IEC 8824-3:2015, Information technology Abstract Syntax Notation One (ASN.1): Constraint specification.
- Recommendation ITU-T X.683 (2015) | ISO/IEC 8824-4:2015, Information technology Abstract Syntax Notation One (ASN.1): Parameterization of ASN.1 specifications.
- Recommendation ITU-T X.690 (2015) | ISO/IEC 8825-1:2015, Information technology ASN.1 encoding rules: Specification of Basic Encoding Rules (BER), Canonical Encoding Rules (CER) and Distinguished Encoding Rules (DER).
- Recommendation ITU-T X.812 (1995) | ISO/IEC 10181-3:1996, Information technology Open Systems Interconnection Security frameworks for open systems: Access control framework.
- Recommendation ITU-T X.813 (1996) | ISO/IEC 10181-4:1997, Information technology Open Systems Interconnection – Security frameworks for open systems: Non-repudiation framework.
- Recommendation ITU-T X.841 (2000) | ISO/IEC 15816:2002, Information technology Security techniques Security information objects for access control.

## 2.2 Paired Recommendations | International Standards equivalent in technical content

 Recommendation ITU-T X.800 (1991), Security architecture for Open Systems Interconnection for CCITT applications.

ISO 7498-2:1989, Information processing systems – Open Systems Interconnection – Basic Reference Model – Part 2: Security Architecture.

#### 2.3 Recommendations

Recommendation ITU-T X.1252 (2010), Baseline identity management terms and definitions.

#### 2.4 Other references

- IETF RFC 791 (1981), Internet Protocol.
- IETF RFC 822 (1982), Standard for the Format of ARPA Internet Text Messages.
- IETF RFC 1630 (1994), Universal Resource Identifiers in WWW: A Unifying Syntax for the Expression of Names and Addresses of Objects on the Network as used in the World-Wide Web.
- IETF RFC 3492 (2003), Punycode: A Bootstring encoding of Unicode for Internationalized Domain Names in Applications (IDNA).
- IETF RFC 4511 (2006), Lightweight Directory Access Protocol (LDAP): The Protocol.
- IETF RFC 4523 (2006), Lightweight Directory Access Protocol (LDAP) Schema Definitions for X.509 Certificates.
- IETF RFC 5280 (2008), Internet X.509 Public Key Infrastructure Certificate and Certificate Revocation List (CRL) Profile.
- IETF RFC 5890 (2010), Internationalized Domain Names for Applications (IDNA): Definitions and Document Framework.
- IETF RFC 5914 (2010), Trust Anchor Format.

 IETF RFC 6960 (2013), X.509 Internet Public Key Infrastructure Online Certificate Status Protocol – OCSP.

#### 3 Definitions

For the purposes of this Recommendation | International Standard, the following definitions apply.

## 3.1 OSI Reference Model security architecture definitions

The following terms are defined in Rec. ITU-T X.800 | ISO 7498-2:

- a) authentication exchange;
- b) authentication information;
- c) confidentiality;
- d) credentials;
- e) cryptography;
- f) data origin authentication;
- g) decipherment;
- h) digital signature;
- i) encipherment; and
- j) key;

## 3.2 Baseline identity management terms and definitions

The following term is defined in Rec. ITU-T X.1252:

a) trust.

## 3.3 Directory model definitions

The following terms are defined in Rec. ITU-T X.501 | ISO/IEC 9594-2:

- a) attribute;
- c) directory information tree (DIT);
- b) directory system agent;
- c) directory user agent (DUA);
- d) distinguished name;
- e) entry;
- f) relative distinguished name;
- g) root.

## 3.4 Access control framework definitions

The following terms are defined in Rec. ITU-T X.812 | ISO/IEC 10181-3:

- a) access control decision function (ADF);
- b) access control enforcement function (AEF).

## 3.5 Public-key and attribute certificate definitions

The following terms are defined in this Recommendation | International Standard:

**3.5.1 ACRL distribution point**: A directory entry or another distribution source for **attribute certificate revocation lists** (ACRLs); an ACRL distributed through an ACRL distribution point may contain revocation entries for only a subset of the full set of attribute certificates issued by one attribute authority (AA) or may contain revocation entries for multiple AAs.

- **3.5.2 attribute authority certificate**: An attribute certificate for one attribute authority (AA) issued by another AA or by the same AA.
- **3.5.3 attribute certificate**: A data structure, digitally signed by an attribute authority that binds some attribute values with identification information about its holder.
- **3.5.4 attribute authority (AA)**: An authority which assigns privileges by issuing attribute certificates or by including them in public-key certificates.
- **3.5.5 attribute authority revocation list (AARL)**: A revocation list containing a list of references to attribute certificates issued to attribute authorities (AAs) that are no longer considered valid by the issuing AA.
- **3.5.6 attribute certificate revocation list (ACRL)**: A revocation list containing a list of references to attribute certificates that are no longer considered valid by the issuing attribute authority.
- **3.5.7 attribute certificate validation**: The process of ensuring that an attribute certificate was valid at a given time, including possibly the construction and processing of a delegation path, and ensuring that all attribute certificates in that path were valid (e.g., were not expired or revoked) at that given time.
- **3.5.8 authority**: An entity, responsible for the issuance of certificates or of revocation lists. Four types are defined in this Recommendation | International Standard; a certification authority which issues public-key certificates, an attribute authority which issues attribute certificates, a certificate revocation list (CRL) issuer which issues CRLs and an attribute certificate revocation list (ACRL) issuer which issues ACRLs.
- **3.5.9 authorization and validation list (AVL)**: A signed list containing information to an AVL entity about potential communications entities and possible restrictions on the communications with such entities.
- **3.5.10** authorization and validation list entity (AVL entity): An entity, when acting as a relying party, is dependent on an AVL issued by a designated authorizer.
- **3.5.11 authorizer**: An entity trusted by one or more entities operating as authorization and validation list (AVL) entities to create, maintain and sign authorization and validation lists.
- **3.5.12 base attribute certificate revocation list (base ACRL)**: An attribute certificate revocation list (ACRL) that is used as the foundation in the generation of a delta attribute certificate revocation list (dACRL).
- **3.5.13 base certificate revocation list (base CRL)**: A certificate revocation list (CRL) that is used as the foundation in the generation of a delta certificate revocation list (dCRL).
- **3.5.14 CA certificate**: A public-key certificate for one certification authority (CA) issued by another CA or by the same CA.
- **3.5.15 certificate policy**: A named set of rules that indicates the applicability of a public-key certificate to a particular community and/or class of application with common security requirements. For example, a particular certificate policy might indicate applicability of a type of certificate to the authentication of electronic data interchange transactions for the trading of goods within a given price range.
- **3.5.16 certification practice statement (CPS)**: A statement of the practices that a certification authority (CA) employs in issuing certificates.
- **3.5.17 certificate revocation list (CRL)**: A signed list indicating a set of public-key certificates that are no longer considered valid by the issuing certification authority (CA). In addition to the generic term certificate revocation list (CRL), some specific CRL types are defined for CRLs that cover particular scopes.
- **3.5.18 certificate serial number**: An integer value, unique within the issuing authority, which is unambiguously associated with a certificate issued by that authority.
- **3.5.19 certification authority (CA)**: An authority trusted by one or more entities to create and digital sign public-key certificates. Optionally the certification authority may create the subjects' keys.
- **3.5.20 certification authority revocation list (CARL)**: A revocation list containing a list of certification authority (CA) certificates issued to CAs that are no longer considered valid by the issuing CA.
- **3.5.21 certification path**: An ordered list of one or more public-key certificates, starting with a public-key certificate signed by the trust anchor, and ending with the end-entity public-key certificate to be validated. All intermediate public-key certificates, if any, are certification authority (CA) certificates in which the subject of the preceding public-key certificate is the issuer of the following public-key certificate.
- **3.5.22 CRL distribution point**: A directory entry or other distribution source for certificate revocation lists (CRLs); a CRL distributed through a CRL distribution point may contain revocation entries for only a subset of the full set of public-key\_certificates issued by one certification authority (CA) or may contain revocation entries for multiple CAs.

- **3.3.23 cross-certificate**: A certification authority (CA) certificate where the issuer and the subject are different CAs. CAs issue cross-certificates to other CAs as a mechanism to authorize the subject CA's existence.
- **3.5.24 delegation**: Conveyance of privilege from one entity that holds such privilege, to another entity.
- **3.5.25 delegation path**: An ordered sequence of attribute certificates which, together with authentication of a privilege asserter's identity can be processed to verify the authenticity of a privilege\_asserter's privilege.
- **3.5.26 delta attribute certificate revocation list (dACRL)**: A partial attribute certificate revocation list that only contains entries for attribute certificates that have had their revocation status changed since the issuance of the referenced base attribute certificate revocation list (base ACRL).
- **3.4.27 delta-CRL** (**dCRL**): A partial revocation list that only contains entries for public-key certificates that have had their revocation status changed since the issuance of the referenced base CRL.
- **3.5.28 end entity**: Either a public-key certificate subject that uses its private key for purposes other than signing public-key certificates, or an attribute certificate holder that cannot delegate privileges of the attribute certificate, but uses its attributes only to gain access to a resource.
- **3.5.29 end-entity attribute certificate**: An attribute certificate issued to an entity, which then acts as an end entity within a privilege management infrastructure.
- **3.5.30 end-entity attribute certificate revocation list (EARL)**: A revocation list containing a list of attribute certificates issued to holders that are not also attribute authorities (AAs) that are no longer considered valid by the certificate issuer.
- **3.5.31 end-entity public-key certificate**: A public-key certificate issued to an entity, which then acts as an end entity within a public-key infrastructure.
- **3.5.32 end-entity public-key certificate revocation list (EPRL)**: A revocation list containing a list of public-key certificates issued to subjects that are not also certification authorities (CAs), that are no longer considered valid by the certificate issuer.
- **3.5.33 environmental variables**: Those aspects of policy required for an authorization decision, that are not contained within static structures, but are available through some local means to a privilege verifier (e.g., time of day or current account balance).
- **3.5.34 full attribute certificate revocation list (full ACRL)**: A complete revocation list that contains entries for all attribute certificates that have been revoked for a given scope.
- **3.5.35 full CRL**: A complete revocation list that contains entries for all public-key certificates that have been revoked for the given scope.
- **3.5.36 hash function**: A (mathematical) function which maps data of arbitrary size into data of a fixed size called a digest.
- **3.5.37 holder**: An entity to whom some privilege has been delegated either directly from the source of authority or indirectly through another attribute authority.
- **3.5.38** indirect attribute certificate revocation list (iACRL): A revocation list whose scope includes attribute certificates issued by one or more attribute authorities (AAs) other than the issuer of the revocation list. The same indirect ACRL is also authoritative for the attribute certificates, if any, issued by the ACRL issuer.
- **3.5.39 indirect certificate revocation list (iCRL)**: A revocation list whose scope includes public-key certificates issued by one or more certification authorities (CAs) other than the issuer of the revocation list. The same indirect certificate revocation list (CRL) is also authoritative for the public-key certificates, if any, issued by the CRL issuer.
- **3.5.40 intermediate CA**: A certification authority (CA) is acting as an intermediate CA within a certification path when it is the issuer of the next public-key certificate on that certification path.
- **3.5.41 key agreement**: A method for negotiating a symmetric key value on-line without transferring the key, even in an encrypted form, e.g., the Diffie-Hellman technique (see ISO/IEC 11770-1 for more information on key agreement mechanisms).
- **3.5.42 multiple cryptographic algorithms public-key certificate**: Public-key certificate that for migration purposes includes extensions for an alternative public-key algorithm, an alternative digital signature algorithm and an alternative digital signature.
- **3.5.43 object method**: An action that can be invoked on a resource (e.g., a file system may have read, write and execute object methods).

- **3.5.44 one-way function**: A (mathematical) function which is easy to compute, but which for a general value y in the range, it is computationally difficult to find a value x in the domain such that f(x) = y. There may be a few values y for which finding x is not computationally difficult.
- **3.5.45 PKI end entity**: An entity that is acting as an end entity in a public-key infrastructure (PKI) environment, where the subject uses it private key for other purposes than signing public-key certificates.
- **3.5.46 PMI end entity**: An entity that is acting as an end entity in a privilege management infrastructure (PMI) environment, where the holder uses its privilege attributes to gain access to a resource.
- **3.5.47 policy decision point (PDP)**: The point where policy decisions are made (synonymous with access control decision function, ADF).
- **3.5.48 policy enforcement point (PEP)**: The point where the policy decisions are actually enforced (synonymous with access control enforcement function, AEF).
- **3.5.49 policy mapping**: Recognizing that, when a certification authority (CA) in one domain certifies a CA in another domain, a particular certificate policy in the second domain may be considered by the authority of the first domain to be equivalent (but not necessarily identical in all respects) to a particular certificate policy in the first domain.
- **3.5.50 private key**: (In a public-key cryptosystem) that key of an entity's key pair which is known only by that entity.
- **3.5.51 privilege**: An attribute or property assigned to an entity by an attribute authority.
- **3.5.52 privilege asserter**: A privilege holder using the attributes of the attribute certificate or public-key certificate to assert privilege.
- **3.5.53 privilege holder**: An entity that has been assigned privilege. A privilege holder may assert its privilege for a particular purpose.
- **3.5.54 privilege management infrastructure (PMI)**: The infrastructure able to support the management of privileges in support of a comprehensive authorization service and in relationship with a public-key infrastructure.
- **3.5.55 privilege policy**: The policy that outlines conditions for privilege verifiers to provide/perform sensitive services to/for qualified privilege asserters. Privilege policy relates attributes associated with the service as well as attributes associated with privilege asserters.
- **3.5.56 privilege verifier**: An entity verifying attributes of a public-key certificate or attribute certificate against a privilege policy.
- **3.5.57 public key**: That key of an entity's key pair which is publicly known.
- **3.5.58 public-key certificate**: The public key of an entity, together with some other information, rendered unforgeable by digital signature with the private key of the certification authority (CA) that issued it.
- **3.5.59 public-key certificate validation**: The process of ensuring that a public-key certificate was valid at a given time, including possibly the construction and processing of a certification path, and ensuring that all public-key certificates in that path were valid (e.g., were not expired or revoked) at that given time.
- **3.5.60 public-key infrastructure (PKI)**: The infrastructure able to support the management of public keys able to support authentication, encryption, integrity or non-repudiation services.
- **3.5.61** registration authority (RA): Those aspects of the responsibilities of a certification authority that are related to identification and authentication of the subject of a public-key certificate to be issued by that certification authority. An RA may either be a separate entity or be an integrated part of the certification authority.
  - NOTE This definition is different in scope from the one defined in Rec. ITU-T X.660 | ISO/IEC 9834-1.
- **3.5.62** relying party: An entity that relies on the data in a public-key certificate in making decisions.
- **3.5.63 role assignment certificate**: A certificate that contains the role attribute, assigning one or more roles to the certificate subject/holder.
- **3.5.64** role specification certificate: An attribute certificate that contains the assignment of privileges to a role.
- **3.5.65 sensitivity**: Characteristic of a resource that implies its value or importance.
- **3.5.66 security policy**: The set of rules laid down by the security authority governing the use and provision of security services and facilities.
- **3.5.67 self-issued attribute certificate**: An attribute certificate where the issuer and the holder are the same attribute authority (AA). An AA might use a self-issued attribute certificate, for example, to publish policy information.

- **3.5.68 self-issued certificate**: A certification authority (CA) certificate where the issuer and the subject are the same CA. A CA might use self-issued certificates, for example, during a key rollover operation to provide trust from the old key to the new key.
- **3.5.69 self-signed certificate**: A special case of self-issued certificates where the private key used by the certification authority (CA) to sign the CA certificate corresponds to the public key that is certified within the CA certificate. A CA might use a self-signed certificate, for example, to advertise their public key or other information about their operations.

NOTE – Use of self-issued certificates and self-signed certificates issued by other than certification authorities (CAs) are outside the scope of this Recommendation | International Standard.

- **3.5.70 source of authority (SOA)**: An attribute authority that a privilege verifier for a particular resource trusts as the ultimate authority to assign a set of privileges for asserting that resource.
- **3.5.71 subject CA:** A certification authority (CA) for which another CA has issued a CA certificate.
- **3.5.72 trust anchor**: An entity that is trusted by a relying party and used for validating public-key certificates.
- **3.5.73 trust anchor information**: Trust anchor information is at least the: distinguished name of the trust anchor, associated public key, algorithm identifier, public key parameters (if applicable), and any constraints on its use, including a validity period. The trust anchor information may be provided as a self-signed certification authority (CA) certificate or as a normal CA certificate (i.e., cross-certificate).
- **3.5.74 trust anchor store**: A trust anchor information collection at a relying party for one or more trust anchors.
- **3.5.75 trust broker**: A third party trusted by relying parties to provide quantitative information about the trustworthiness and qualitative information about the intended use of a public-key certificate based on information about the certification authority. Trust brokers are independent of certification authorities and have direct trust relationships with relying parties.
- **3.5.76 trust in a CA**: Belief that the certification authority (CA) will act reliability and truthfully in the management of its public-key certificates and will comply with its published certification practise statement and relevant legislation.
- **3.5.77 trust in a public-key certificate**: Belief that the public-key certificate belongs to the subject identified in the public-key certificate.

#### 4 Abbreviations

For the purposes of this Recommendation | International Standard, the following abbreviations apply:

AA Attribute Authority

AARL Attribute Authority Revocation List
ACRL Attribute Certificate Revocation List
ADF Access control Decision Function
AEF Access control Enforcement Function

AIA Authority Information Access
ASN.1 Abstract Syntax Notation One
AVL Authorization and Validation List

BER Basic Encoding Rules
CA Certification Authority

CARL Certification Authority Revocation List

CRL Certificate Revocation List

dACRL Delta Attribute Certificate Revocation List

DAP Directory Access Protocol

dCRL Delta Certificate Revocation List
DER Distinguished Encoding Rules
DIT Directory Information Tree

DS Delegation Service

DSA Digital Signature Algorithm

DUA Directory User Agent

EARL End-entity Attribute certificate Revocation List

ECC Elliptic Curve Cryptography

ECDSA Elliptic Curve Digital Signature Algorithm

EPRL End-entity Public-key Certificate Revocation List

FQDN Fully Qualified Domain Name HSM Hardware Security Module

iACRL Indirect Attribute Certificate Revocation List

iCRL Indirect Certificate Revocation List IDN Internationalized Domain Name

IDP Issuing Distribution Point

LDAP Lightweight Directory Access Protocol

LDH Letters, Digits, Hyphen M2M Machine-to-Machine

OCSP Online Certificate Status Protocol

PDP Policy Decision Point
PEP Policy Enforcement Point
PIN Personal Identification Number
PKCS Public-Key Cryptography Standards

PKI Public-Key Infrastructure

PMI Privilege Management Infrastructure

RA Registration Authority

RDN Relative Distinguished Name
RoA Recognition of Authority
RSA Rivest-Shamir-Adelman
SOA Source Of Authority

TB Trust Broker

## **5** Conventions

The term "Specification" (as in "this Specification") shall be taken to mean Rec. ITU-T X.509 | ISO/IEC 9594-8.

The term "The Directory Specifications" shall be taken to mean Rec. ITU-T  $X.500 \mid ISO/IEC$  9594-1, Rec. ITU-T  $X.501 \mid ISO/IEC$  9594-2, Rec. ITU-T  $X.511 \mid ISO/IEC$  9594-3, Rec. ITU-T  $X.518 \mid ISO/IEC$  9594-4, Rec. ITU-T  $X.519 \mid ISO/IEC$  9594-5, Rec. ITU-T  $X.520 \mid ISO/IEC$  9594-6, Rec ITU-T  $X.521 \mid ISO/IEC$  9594-7 and Rec. ITU-T  $X.525 \mid ISO/IEC$  9594-9.

If an International Standard or ITU-T Recommendation is referenced within normal text without an indication of the edition, the edition shall be taken to be the latest one as specified in the normative references clause.

This Specification makes extensive use of Abstract Syntax Notation One (ASN.1) for the formal specification of data types and values, as it is specified in Rec. ITU-T X.680 | ISO/IEC 8824-1, Rec. ITU-T X.681 | ISO/IEC 8824-2, Rec. ITU-T X.682 | ISO/IEC 8824-3, Rec. ITU-T X.683 | ISO/IEC 8824-4 and Rec. ITU-T X.690 | ISO/IEC 8825-1.

This Specification presents ASN.1 notation in the bold Courier New typeface. When ASN.1 types and values are referenced in normal text, they are differentiated from normal text by presenting them in the bold Courier New typeface. When a definition is referenced for the first time in normal text it is presented in italicized Times New Roman.

If the items in a list are numbered (as opposed to using "-" or letters), then the items shall be considered steps in a procedure.

## 6 Frameworks overview

This Specification defines a framework for obtaining and trusting a public key of an entity in order to verify the digital signature of that entity. If the key pair is of a type that allows encryption and decryption, the public key may also be used

for encrypting information to be decrypted by the entity owning the private key. The framework includes the issuance of a public-key certificate by a certification authority (CA) and the validation of that public-key certificate by the relying party, i.e., the entity relying on the content of the public-key certificate. The validation includes:

- establishing a trusted path of public-key certificates between a trusted entity called a trust anchor (see clause 7.5) and the public-key certificate subject, i.e., the entity for which the public-key certificate has been issued;
- verifying the digital signatures on each public-key certificate in the path; and
- validating all the public-key certificates along that path (i.e., that they obey restrictions, were not expired or not revoked at a given time); and
- optionally, asking a trust broker if the public-key certificate can be trusted for the intended purpose.

The public-key infrastructure (PKI) is the infrastructure established to support the issuing, revocation and validation of public-key certificates.

This Specification defines a framework for obtaining and trusting privilege attributes of an entity in order to determine whether they are authorized to access a particular resource. The framework includes the issuance of an attribute certificate by an attribute authority (AA) and the validation of that attribute certificate by a privilege verifier. The validation includes:

- ensuring that the privileges in the attribute certificate are sufficient when compared against the privilege policy;
- establishing a trusted delegation path of attribute certificates if necessary;
- verifying the digital signature on each attribute certificate in the path;
- ensuring that each issuer was authorized to delegate privileges; and
- validating that the attribute certificates have not expired or been revoked by their issuers.

Privileges are provided in directory attributes as defined by Rec. ITU-T X.501 | ISO/IEC 9594-2.

Public-key certificates may also include directory attributes for providing privileges. Such aspects of privileges carried by public-key certificates are also covered by the attribute certificate framework within Section 3.

The privilege management infrastructure (PMI) is the infrastructure established to support the issuing, revocation and validation of attribute-key certificates.

Although PKI and PMI are separate infrastructures and may be established independently from one another, they are related. This Specification recommends that holders and issuers of attribute certificates be identified within attribute certificates by pointers to their appropriate public-key certificates. Authentication of the attribute certificate issuers and holders, to ensure that entities claiming privilege and issuing privilege are who they claim to be, is done using the normal processes of the PKI to authenticate identities. This authentication process is not duplicated within the attribute certificate framework.

An entity may take one more roles in a PKI and/or a PMI. It may act as a CA, as an AA, as an end entity in a PKI environment (PKI end entity), as an end entity in a PMI environment (PMI end entity), as a relying party, etc.

A PKI end entity is an entity that has been assigned an end-entity public-key certificate, where the private key cannot be used to sign other public-key certificates, but may be used for signing for other purposes. A PMI end entity is an entity that uses its end-entity attribute certificate to assess privilege, but it cannot be used for delegating such privilege to other entities.

This Specification makes extensive use of cryptographic algorithms, such as hashing algorithms, public-key algorithms and digital signature algorithms.

## 6.1 Digital signatures

This subclause describes digital signatures in general. Sections 2 and 3 of this Specification discuss the use of digital signatures within PKI and PMI specifically. This subclause is not intended to specify a specification for digital signatures in general, but to specify the means by which instances of the PKI and PMI specific data types are signed.

There are different types of digital signatures, such as Rivest-Shamir-Adelman (RSA) digital signatures, digital signature algorithm (DSA) digital signatures and elliptic curve digital signature algorithm (ECDSA) digital signatures.

NOTE 1 – It is not within the scope of this Specification to describe these different techniques in detail, but Annex F gives a short introduction with references to more detailed specifications.

Figure 1 illustrates how a signer of instances of PKI/PMI data types (public-key certificates, attribute certificates, revocation lists, etc.) creates a digital signature and then adds that to the data before transmission. It also illustrates how the recipient of the signed data (the validator) validates the digital signature.

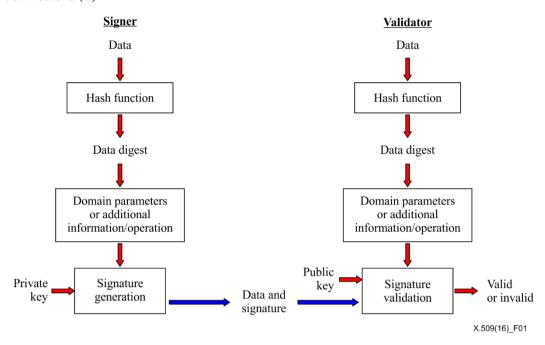


Figure 1 – Digital signature generation and validation

The digital signature signer goes through the following procedure:

- 1) The signer creates a hash digest over the PKI/PMI data using a secure hashing algorithm (see annex F).
- 2) The hash digest is then supplemented by additional information in preparation for generation of the digital signature for improved security and for padding the hash digest to a length required by the asymmetric cryptographic function. For the RSA algorithms, that supplementation can be the addition of some information to the hash digest and in some cases, to perform yet another hashing operation. For the DSA and ECDSA digital signature algorithms, additional domain parameters are added.
- 3) The result from item 2) together with the private key of the signer and the use of a specific algorithm result in a bit string that together with the used algorithm constitute the digital signature.
- 4) The signature is appended to data to be signed.

Having received the data, the recipient (validator) goes through a similar procedure:

- 1) The validator goes through the same procedure as in steps 1) and 2) above, and if the received data is unmodified, the result will be the same as for the signer. If not, the next step will fail.
- 2) From the result from item 1) together with the public key of the signer, the bit string of the signature and the use of an associated algorithm, the digital signature is evaluated as either valid or invalid.

If the digital signature proves valid, the validator has ensured that the data has not been modified and that the signer is in the position of the private key that corresponds to the public key used by the validator, i.e., the digital signature provides insurance of data integrity and authentication of the signer.

If the digital signature proves invalid, either the data has been modified or the signing private key does not corresponds to the public key used by the validator.

NOTE 2 – Data to be stored in a database or a directory may also be appended a digital signature, which then can evaluated at the retrieval of the data.

## 6.2 Public-key cryptography and cryptographic algorithms

#### 6.2.1 Formal specification of public-key cryptography

The digital signature of a data item may expressed by the following ASN.1 data type, where the **signature** component is a bit string resulting from using the appropriate digital signature algorithm.

```
SIGNATURE ::= SEQUENCE {
  algorithmIdentifier AlgorithmIdentifier{{SupportedAlgorithms}},
  signature BIT STRING,
  ... }
```

If one or two signatures are to be appended to the data, the following ASN.1 may be used to define the data type resulting from applying one or two signatures to the given data type.

NOTE – The components after the extension mark were added from Rec. ITU-T X.509 (2016) | ISO/IEC 9594-8:2017.

The following data type is no longer used anymore by this Specification. It may be useful in other areas and is retained for possible import by referencing specifications.

The following data types are deprecated and are no longer used by this Specification. They are retained for possible import by referencing specifications.

```
ENCRYPTED{ToBeEnciphered} ::= BIT STRING (CONSTRAINED BY {
    -- shall be the result of applying an encipherment procedure
    -- to the BER-encoded octets of a value of -- ToBeEnciphered } )

ENCRYPTED-HASH{ToBeSigned} ::= BIT STRING (CONSTRAINED BY {
    -- shall be the result of applying a hashing procedure to the DER-encoded (see 6.2)
    -- octets of a value of -- ToBeSigned -- and then applying an encipherment procedure
    -- to those octets -- } )
```

## 6.2.2 Formal definitions of cryptographic algorithms

The following ASN.1 information object class is used for specifying cryptographic algorithms.

The following general parameterized data type specifies the syntax of an algorithm specification:

The algorithm component shall be an object identifier that uniquely identifies the cryptographic algorithm being defined.

The **parameters** component, when present, shall specify the parameters associated with the algorithm. Some, but not all algorithms require associated parameters.

```
/* The definitions of the following information object sets are deferred to referencing
specifications having a requirement for specific information object sets.*/
```

```
SupportedAlgorithms ALGORITHM ::= {...}
SupportedAltAlgorithms ALGORITHM ::= {...}
```

The following parameterized data type specifies the syntax for fingerprint algorithms:

```
FingerPrint {ToBeFingerprinted} ::= SEQUENCE {
  algorithmIdentifier AlgorithmIdentifier{{SupportedAlgorithms}},
  fingerprint BIT STRING,
```

... ]

Typically, the algorithm used for generating a fingerprint is a hash algorithm, but the above definition is open to other types of algorithms.

The elliptic curve algorithms use the **parameters** component to specify the object identifier identifying a particular curve. The following object gives a general specification for an elliptic curve cryptography (ECC) public key algorithm:

Annex B lists, for easy reference, some cryptographic algorithms specified in other specifications.

#### 6.2.3 Migration of cryptographic algorithms

Cryptographic algorithms that were once considered safe to use later become vulnerable to attack as computer technology and mathematics evolve. Both within a PKI and PMI, migration to more safe cryptographic algorithms raises several practical issues, as it is unlikely that it is possible to change cryptographic algorithms simultaneously for all entities within a PKI or PMI.

To allow smooth migration of a PKI or a PMI from a legacy use of one set of cryptographic algorithms to an assumingly stronger set of cryptographic algorithms, this Specification includes provisions for an alternative set of cryptographic algorithms. This allows some entities to move to a safer set of algorithms while at the same time legacy entities may keep using the old set of cryptographic algorithms during the migration period.

## 6.3 Distinguished encoding of basic encoding rules

In order to enable the validation of **SIGNED** and **SIGNATURE** types in a distributed environment, either the original signed message or, in its absence, a canonical encoding is required. The canonical encoding that shall be used by this specification is called the distinguished encoding of a **SIGNED** or **SIGNATURE** data value and shall be obtained by applying the basic encoding rules defined in Rec. ITU-T X.690 | ISO/IEC 8825-1, with the following restrictions:

- a) the definite form of length encoding shall be used, encoded in the minimum number of octets;
- b) for string types, the constructed form of encoding shall not be used;
- c) if the value of a type is its default value, it shall be absent;
- d) the components of a Set type shall be encoded in ascending order of their tag values;
- e) the components of a Set-of type shall be encoded in ascending order of their octet values;
- f) if the value of a Boolean type is TRUE, the encoding shall have its contents octet set to "FF";
- g) each unused bit in the final octet of the encoding of a Bit String value, if there are any, shall be set to zero;
- h) the encoding of a Real type shall be such that bases 8, 10 and 16 shall not be used, and the binary scaling factor shall be zero:
- i) the encoding of a UTCTime shall be as specified in Rec. ITU-T X.690 | ISO/IEC 8825-1;
- j) the encoding of a GeneralizedTime shall be as specified in Rec. ITU-T X.690 | ISO/IEC 8825-1.

NOTE - These restrictions are the same as the distinguished encoding rules specified in Rec. ITU-T X.690 | ISO/IEC 8825-1.

## 6.4 Applying distinguished encoding

Generating distinguished encoding requires the abstract syntax of the data to be encoded to be fully understood. An entity may be required to sign data or check the signature of data that is already signed or contains unknown protocol extensions or unknown attribute syntaxes. The entity shall follow these rules:

- a) It shall preserve the encoding of received information whose abstract syntax it does not fully know and which it expects to subsequently sign.
- b) When signing data for sending, it shall send data whose syntax it fully knows with a distinguished encoding and any other data with its preserved encoding, and shall sign the actual encoding it sends.

c) When checking signatures in received data, it shall check the signature against the actual data received rather than its conversion of the received data to a distinguished encoding.

## 6.5 Using repositories

PKI and PMI data objects of different kind need to be made available in in some kind of repository. This Specification does not mandate a specific repository technology, but describes repository requirements in term of directories as specified by the Directory Specifications or by the lightweight directory access protocol (LDAP) as specified by IETF RFC 4511.

This Specification also uses directory related terms, like distinguished name and subtree.

A short introduction to directory concepts is given in Annex M.

#### SECTION 2 – PUBLIC-KEY CERTIFICATE FRAMEWORK

## 7 Public keys and public-key certificates

#### 7.1 Introduction

The public-key certificate framework defined here is for use by applications with requirements for authentication, integrity, confidentiality and non-repudiation.

The binding of a public-key to an entity is provided by an authority through a digitally signed data structure called a public-key certificate issued by an authority called a certification authority (CA). The format of public-key certificates is defined here, including an extensibility mechanism and a set of specific public-key certificate extensions. If, for any reason, a CA revokes a previously issued public-key certificate, entities need to be able to learn that revocation has occurred so they do not use an untrustworthy public-key certificate. Revocation lists are one scheme that can be used to notify entities of revocations. The format of revocation lists is defined here, including an extensibility mechanism and a set of revocation list extensions. In both the public-key certificate and the revocation list case, other bodies may also define additional extensions that are useful to their specific environments.

An entity that makes decisions based on the validity of a public-key certificates is called a relying party. A relying party needs to validate a public-key certificate prior to using it for a particular transaction in an application. Procedures for performing validation are also defined by this Specification, including verifying the integrity of the public-key certificate itself, its revocation status, and its validity with respect to the intended use.

In order for a relying party to be able to trust a public-key of another entity, for instance to authenticate the identity of that entity, the public key shall be obtained from a trusted source. Such a source, called a certification authority (CA), certifies a public key by issuing a public-key certificate which binds the public-key to the entity which holds the corresponding private key. The procedures used by a CA to ensure that an entity is in fact in possession of the private key and other procedures related to the issuance of public-key certificates are outside the scope of this Specification. However, relying parties should review these procedures and make trust decisions based upon them. The public-key certificate, the form of which is specified later in this clause, has the following properties:

- any relying party with access to the public key of the CA can recover the public key which was certified;
- no party other than the CA can modify the public-key certificate without this being detected (public-key certificates are unforgeable provided that secure cryptographic algorithms are being used in a secure way).

Because public-key certificates are intended to be unforgeable, they can be published by being placed in a directory, without the need for the latter to make special efforts to protect them.

NOTE – Although the CAs are unambiguously defined by distinguished names having a hierarchical structure, this does not imply that there is any relationship between these distinguished names and the hierarchy of the CAs.

## 7.2 Public-key certificate

## 7.2.1 Public-key certificate syntax

A CA issues a public-key certificate of an entity by digital signing (see clause 6.1) a collection of information, including its distinguished name, the entity's distinguished name, a validity period, the value of a public-key algorithm and public key, as well as an optional additional information like for the permitted usage of the user's public key. The following ASN.1 data type specifies the syntax of public-key certificates:

```
Certificate ::= SIGNED{TBSCertificate}
```

```
TBSCertificate ::= SEQUENCE {
                                Version DEFAULT v1,
                           [0]
 version
  serialNumber
                                CertificateSerialNumber,
  signature
                                AlgorithmIdentifier{{SupportedAlgorithms}},
  issuer
                                Name.
                                Validity,
  validity
  subject
                                Name,
  subjectPublicKeyInfo
                                SubjectPublicKeyInfo,
  issuerUniqueIdentifier
                           [1] IMPLICIT UniqueIdentifier OPTIONAL,
  [[2: -- if present, version shall be v2 or v3
  subjectUniqueIdentifier [2] IMPLICIT UniqueIdentifier OPTIONAL]],
  [[3: -- if present, version shall be v2 or v3
  extensions
                           [3] Extensions OPTIONAL]]
```

```
-- If present, version shall be v3]]
}
Version ::= INTEGER \{v1(0), v2(1), v3(2)\}
CertificateSerialNumber ::= INTEGER
Validity ::= SEQUENCE {
 notBefore Time,
 notAfter
            Time,
  . . . . }
SubjectPublicKeyInfo ::= SEQUENCE {
  algorithm
                   AlgorithmIdentifier{{SupportedAlgorithms}},
  subjectPublicKey BIT STRING,
  ...}
Time ::= CHOICE {
  utcTime
                   UTCTime.
  generalizedTime GeneralizedTime }
Extensions ::= SEQUENCE SIZE (1..MAX) OF Extension
Extension ::= SEQUENCE {
 extnId
            EXTENSION. &id({ExtensionSet}),
  critical BOOLEAN DEFAULT FALSE,
  extnValue OCTET STRING
    (CONTAINING EXTENSION. &ExtnType({ExtensionSet}{@extnId})
       ENCODED BY der),
  ... }
der OBJECT IDENTIFIER ::=
  {joint-iso-itu-t asn1(1) ber-derived(2) distinguished-encoding(1)}
ExtensionSet EXTENSION ::= {...}
```

When generating a digital signature using the **SIGNED** parameterized data type, only one digital signature shall be generated, i.e., the **altAlgorithmIdentifier** and the **altSignature** components shall be absent.

Before a value of **Time** is used in any comparison operation, e.g., as part of a matching rule in a search, and if the syntax of **Time** has been chosen as the **UTCTime** type, the value of the two digit year component shall be rationalized into a four digit year value as follows:

- If the 2-digit value is 00 through to 49 inclusive, the value shall have 2000 added to it.
- If the 2-digit value is 50 through to 99 inclusive, the value shall have 1900 added to it.

NOTE 1 – The use of **GeneralizedTime** may prevent interworking with implementations unaware of the possibility of choosing either **UTCTime** or **GeneralizedTime**. It is the responsibility of those specifying the domains in which public-key certificates defined in this Specification will be used, e.g., profiling groups, as to when the **GeneralizedTime** may be used. In no case shall **UTCTime** be used for representing dates beyond 2049.

The **TBSCertificate** data type is the unsigned public-key certificate and is referred to as a to-be-signed public-key certificate. It shall be encoded using the distinguished encoding rules (DER).

NOTE 2 — Some specifications may specify that a public-key certificate may be transmitted in a non-DER encoding, i.e., in basic encoding rules (BER) encoding without the DER restrictions, but the signature then has to be generated over a DER encoded value of the **TBSCertificate** data type. An otherwise valid signature will then fail the signature validation if the relying party does not decode the public-key certificate and then DER encode it before validating the signature. It is a local policy decision whether in that case to fail the validation or to re-encode the public-key certificate.

The version component shall hold the version of the encoded public-key certificate. If the extensions component is present in the public-key certificate, version shall be v3. If the issuerUniqueIdentifier or subjectUniqueIdentifier component is present version shall be v2 or v3.

The **serialNumber** component shall hold an integer assigned by the CA to the public-key certificate. The value of **serialNumber** shall be unique for each public-key certificate issued by a given CA (i.e., the issuer name and serial number together identify a unique public-key certificate).

NOTE 3 – Serial numbers do not have to be in numeric order.

The signature component shall\_contain the identifier for the digital signature\_algorithm used by the CA in signing the public-key certificate (e.g., sha256WithRSAEncryption, sha384WithRSAEncryption, dsa-with-sha256, ecdsa-

with-SHA256, etc.). It shall be the same value as used in the algorithmIdentifier component of the SIGNATURE data type when signing the public-key certificate.

NOTE 4 – By including this component, the digital signature algorithm is protected by the signature.

The **issuer** component shall hold the distinguished name of the CA that issued the public-key certificate. It shall hold a non-empty distinguished name.

The **validity** component shall hold the time interval during which the CA warrants that it will maintain information about the status of this public-key certificate.

The subject component shall identify the entity associated with the public-key found in the subjectPublicKey component of the subjectPublicKeyInfo component. If the public-key certificate is an end-entity public-key certificate (see clause 7.4), then the distinguished name may be an empty sequence providing that the subjectAltName extension is present and is flagged as critical (see clause 9.3.2.1). Otherwise, it shall be a non-empty distinguished name.

The subjectPublicKeyInfo component consists of two subcomponents:

- the algorithm subcomponent shall hold the algorithm which this public key is an instance of (e.g., rsaEncryption, dhpublicnumber, id-dsa, id-ecPublicKey, etc.); and
- the subjectPublicKey subcomponent shall hold the public key being certified.

The issuerUniqueIdentifier component is used uniquely to identify an issuer in case of name reuse (deprecated).

The subjectUniqueIdentifier component is used uniquely to identify a subject in case of name reuse (deprecated).

NOTE 5 — The use of issuerUniqueIdentifier and the subjectUniqueIdentifier is deprecated. These components were added because at one time there was some fear of the reuse of distinguished names. IETF RFC 5280 forbids the use of these components.

The extensions component, when present, shall hold one or more extensions as defined in clause 7.3.

An entity may obtain one or more public-key certificates from one or more CAs.

## 7.2.2 Multiple cryptographic algorithms for public-key certificates

It is possible for a public-key certificate to hold:

- a subject's alternative public key information to be used instead of the information provided in the subjectPublicKeyInfo component;
- an alternative signature algorithm to be used instead of the algorithm specified in the signature component; and
- an alternative digital signature to be checked instead of the native digital signature.

Such alternative specifications are provided as public-key certificate extensions.

A public-key certificate that includes the alternative cryptographic algorithm extensions shall contain alternative public key information in the **subjectAltPublicKeyInfo** extension (see clause 9.8.2), an alternative signature algorithm value in the **altSignatureAlgorithm** extension (see clause 9.8.3) and an alternative signature value in the **altSignatureValue** extension (see clause 9.8.4).

A CA generating a public-key certificate with the alternative cryptographic algorithms and alternative digital signature shall:

- when generating the value in the altSignatureValue extension, exclude the signature component and the altSignatureValue extension from the public-key certificate, and generate the digital signature over the remaining DER encoded public-key certificate using the algorithm specified in the altSignatureAlgorithm extension; and
- when generating the value in the signature component, the subjectAltPublicKeyInfo, the
  altSignatureAlgorithm and the altSignatureValue extensions shall be included in the DER
  encoding of the public-key certificate.

A relying party that has not migrated to support alternative cryptographic algorithms and alternative digital signatures shall verify the native digital signature. The **subjectAltPublicKeyInfo**, **altSignatureAlgorithm** and **altSignatureValue** extensions shall then be included in the DER encoding of the public-key certificate.

A relying party that has migrated to support alternative cryptographic algorithms and alternative digital signatures shall verify the alternative digital signature. The **signature** component and the **altSignatureValue** extension shall then be excluded from the DER encoding of the public-key certificate. Thus, the relying party shall decode the public-key

certificate and then re-DER-encode the same public-key certificate after the above modifications have been made, otherwise the validation of the alternative signature will fail.

NOTE - The **subjectAltPublicKeyInfo** extension is only used as a public-key certificate extension, while **altSignatureAlgorithm** and **altSignatureValue** extensions are also relevant as CRL extensions.

After the migration period, it is expected that new public-key certificates be issued without these extensions and with the new set of cryptographic algorithms and the digital signature in the base part of the public-key certificate.

#### 7.3 Public-key certificate extensions

The extensions component of a public-key certificate allows for the addition of extensions to the structure without modification to the basic ASN.1 data type. An extension consists of an extension identifier, a criticality flag, and an encoding of a data value of an ASN.1 type associated with the identified extension. For those extensions where ordering of individual extensions within the SEQUENCE OF is significant, the specification of those individual extensions shall include the rules for the significance of the order therein. When a relying party processing a public-key certificate does not recognize an extension and the criticality flag is FALSE, it may ignore that extension. If the criticality flag is TRUE, unrecognized extensions shall cause the structure to be considered invalid, i.e., in a public-key certificate, an unrecognized critical extension shall cause validation of a signature using that public-key certificate to fail. When a relying party recognizes and is able to fully process an extension, then the relying party shall process the extension regardless of the value of the criticality flag. When a relying party recognizes and is able to partially process an extension for which the criticality flag is TRUE, then its behaviour in the presence of unrecognized elements is extension specific and may be documented in each extension. However, the default behaviour, when not specified specifically for an extension, is to treat the entire extension as unrecognized elements shall be ignored according to the rules of extensibility documented in clause 12.2.2 in Rec. ITU-T X.519 | ISO/IEC 9594-5.

Any extension that is flagged as non-critical will cause inconsistent behaviour among relying parties that will process the extension and relying parties that do not recognize the extension and will ignore it. The same may be true for extensions that are flagged as critical, between relying parties that can fully process the extension and those that can partially process the extension, depending upon the extension.

A CA issuing a public-key certificate has three options with respect to an extension:

- a) it can exclude the extension from the public-key certificate;
- b) it can include the extension and flag it as non-critical;
- c) it can include the extension and flag it as critical.

A relying party has three possible actions to take with respect to an extension:

- a) if the extension is unrecognized and is flagged as non-critical, the relying party shall ignore the extension and accept the public-key certificate (all other things being equal);
- b) if the extension is unrecognized and flagged as critical, the relying party shall consider the public-key certificate as invalid;
- c) if the extension is recognized, the relying party shall process the extension and accept or consider the public-key certificate invalid, depending on the content of the extension and the conditions under which processing is occurring (e.g., the current values of the path processing variables).

Some extensions shall always be flagged as critical. In these cases, a relying party that understands the extension processes it; the acceptance/rejection of the public-key certificate is dependent (at least in part) on the content of the extension. A relying party that does not understand the extension shall consider the public-key certificate as invalid.

Some extensions shall always be flagged as non-critical. In these cases, a relying party that understands the extension shall process it and acceptance/rejection of the public-key certificate is dependent (at least in part) on the content of the extension. A relying party that does not understand the extension accepts the public-key certificate (unless factors other than this extension cause it to be rejected).

Some extensions may be flagged either as critical or as non-critical. In these cases, a relying party that understands the extension processes it: the acceptance/rejection of the public-key certificate is dependent (at least in part) on the content of the extension, regardless of the criticality flag. A relying party that does not understand the extension accepts the public-key certificate if the extension is flagged as non-critical (unless factors other than this extension cause it to be rejected) and rejects the public-key certificate if the extension is flagged as critical.

When a CA considers including an extension in a public-key certificate it does so with the expectation that its intent will be adhered to wherever possible. If it is necessary that the content of the extension be considered prior to any reliance on the public-key certificate, a CA shall flag the extension as critical. This is done with the realization that any relying party

that does not process the extension will reject the public-key certificate (probably limiting the set of applications that can verify the public-key certificate). The CA may mark certain extensions non-critical to achieve backward compatibility with validation applications that cannot process the extensions. Where the need for backward compatibility and interoperability with validation applications incapable of processing the extensions is more vital than the ability of the CA to reinforce the extensions, then these optionally critical extensions would be flagged as non-critical. It is most likely that CAs would set optionally critical extensions as non-critical during a transition period while the verifiers' public-key certificate processing applications are upgraded to ones that can process the extensions.

Specific extensions may be defined in ITU-T Recommendations | International Standards or by any organization which has a need. The object identifier which identifies an extension shall be defined in accordance with Rec. ITU-T X.660 | ISO/IEC 9834-1. Some extensions for public-key certificates are defined in clause 9 of this Specification. Some extensions related to privilege information as defined in clause 17 may also be included in public-key certificates.

The following information object class is used to define specific extensions.

## 7.4 Types of public-key certificates

There are two primary types of public-key certificates, end-entity public-key certificates and CA certificates.

An end-entity public-key certificate is a public-key certificate issued by a CA to an entity acting as a PKI end entity that cannot use the corresponding private key to sign other public-key certificates.

A CA certificate is a public-key certificate issued by a CA to an entity that is also acting as a CA and therefore is capable of issuing and signing public-key certificates. A CA certificate shall include the **basicConstraints** extension with the **cA** components set to **TRUE** (see clause 9.4.2.1).

CA certificates can themselves be categorized by the following types:

- Self-issued certificate This is a CA certificate where the issuer and the subject are the same CA. A CA might use self-issued certificates, for example, during a key rollover operation to provide trust from the old key to the new key.
- Self-signed certificate This is a special case of self-issued certificates where the private key used by the CA to sign the certificate corresponds to the public key that is certified within the CA certificate. A CA might use a self-signed certificate, for example, to advertise their public key or other information about their operations.
- Cross-certificate This is a CA certificate where the issuer and the subject are different CAs. CAs issue certificates to other CAs either as a mechanism to authorize the subject CA's existence (e.g., in a strict hierarchy) or to recognize the existence of the subject CA (e.g., in a distributed trust model). The cross-certificate structure is used for both of these.

## 7.5 Trust anchor

An entity is a trust anchor for a particular relying party for one or more purposes, typically including public-key certificate validation. A trust anchor is identified by trust anchor information. Trust anchor information includes a public key and some associated data. This trust anchor information is configured into the relying party in a trust anchor store. A relying party may have configured information about multiple trust anchors into one or more trust anchor stores.

A trust anchor may act as a CA that issues public-key certificates and certification revocation lists (CRLs) (see clause 7.10). The relying party may then use the trust anchor information for public-key certificate and CRL validation.

A trust anchor may also act as a PKI end entity by signing other types of information such as software packages, time stamps, responses to online certificate status protocol (OCSP) requests (see IETF RFC 6960), AVLs, etc.

A CA may be a trust anchor for some entities with respect to particular public-key certificates, but may otherwise be an ordinary CA.

NOTE 1 – As an example, entities within a company may trust all the public-key certificates issued by the company CA. This CA is then the trust anchor for these local relying parties with respect to local issued public-key certificates. However, it might not be a trust anchor with respect to public-key certificates issued outside the company. Likewise, relying parties outside the company may not consider the company CA as the trust anchor for any public-key certificates.

NOTE 2 – The term trust anchor is seen as synonymous with the term root-CA. In a strict hierarchy, the CA at the top of the hierarchy may be the root CA and it may also be a trust anchor. However, in more complex environments, it may not be possible to identify a root CA. Even when it is possible to identify a root CA, a relying party may not necessarily consider it a trust anchor. An intermediate CA may instead take that role. The term root CA is confusing and therefore not used by this Specification.

IETF RFC 5914 defines trust anchor information as a choice among three alternatives:

The certificate alternative specifies a public-key certificate that can be either a self-signed certificate or a public-key certificate.

The tbsCert alternative specifies an unsigned public-key certificate as defined in clause 7.2.

NOTE 3 – This alternative is deprecated by this Specification and therefore not considered further.

The taInfo alternative specifies a special trust anchor information format defined by IETF RFC 5914.

If the trust anchor information is not used for signing public-key certificates, it shall be an end-entity public-key certificate.

## 7.6 Entity relationship

There may be several CAs between the trust anchor recognized by the relying party and an entity acting as an end entity. Each CA has issued one or more cross-certificates for the next CA on the path between the trust anchor and the end entity. The CA that issues a cross-certificate to another CA takes the role of intermediate CA. The CA that is the subject for a cross-certificate takes the role of subject CA. This is illustrated in Figure 2. The same CA may take both the roles of an intermediate CA and a subject CA.

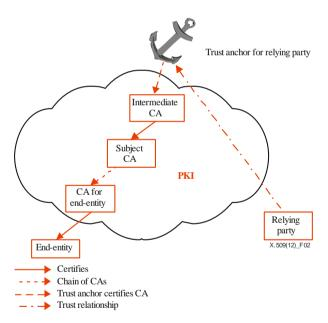


Figure 2 – Entity relationships

In some situations, conflicting or overlapping requirements for constraints, such as name constraints, may require a CA to issue more than one cross-certificate to another CA. In this case, multiple, different paths of public-certificate certificates are established between the trust anchor and the entity.

## 7.7 Certification path

Before a public-key certificate can be securely used by a relying party, it shall be validated. In order to validate such a public-key certificate, a chain of public-key certificates, called a certification path, shall be established between the public-key certificate signed by a trust anchor recognized by the relying party and the public-key certificate to be validated. Every public-key certificate within that path shall be checked. A certification path is thus an ordered list of public-key certificates starting with a public-key certificate signed by the trust anchor, and ending with the end-entity public-key certificate to be validated. All intermediate public-key certificates, if any, are CA certificates in which the subject of the preceding public-key certificate is the issuer of the following public-key certificate.

If the public-key certificates in the certification path include multiple cryptographic extensions, and the relying party supports this extension, then the relying party shall validate the alternative signature stored in the altSignatureValue extensions of the public-key certificates in the path.

Each public-key certificate in a certification path shall be unique. A path that contains the same public-key certificate multiple times is not a valid certification path.

The issuer and subject components of each public-key certificate are used, in part, to identify a valid path. For each pair of adjacent public-key certificates in a valid certification path, the value of the subject component in one public-key certificate shall match the value of the issuer component in the subsequent public-key certificate. In addition, the value of the issuer component in the public-key certificate issued by the trust anchor shall match the distinguished name of the trust anchor. Only the names in these components are used when checking the validity of a certification path. Names in public-key certificate extensions are not used for this purpose. The distinguishedNameMatch matching rule, defined in clause 13.5.2 of Rec. ITU-T X.501 | ISO/IEC 9594-2, shall be used to compare the distinguished name in the subject component of one public-key certificate with the distinguished name in the issuer component of the subsequent public-key certificate.

Figure 3 illustrates the situation where a relying party needs to check the validity of an end-entity public-key certificate and the relying party is able to construct a certification path between one of its trust anchors and the end-entity public-key certificate.

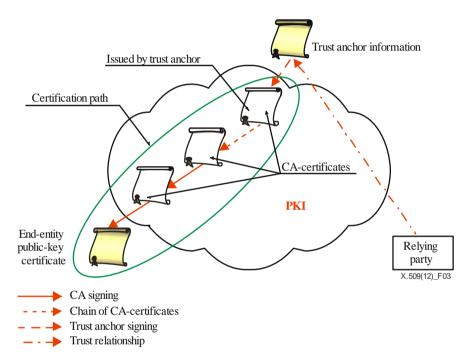


Figure 3 - Certification path

Trust suffers dilution as certification paths grow in length. The **basicConstraints** extension (see clause 9.4.2.1) allows restrictions to be put onto the length of the path. The validation of a public-key certificate may be affected by extensions in the chain of a public-key certificate, such as the **certificatePolicies** extension (see clause 9.2.2.6) and **nameConstraints** (see clause 9.4.2.2). It is the responsibility of the relying party to check that the restrictions are observed.

The ASN.1 data type **PkiPath** is used to represent a certification path. Within the sequence, the order of public-key certificates is such that the subject of the first public-key certificate is the issuer of the second public-key certificate, etc.

#### PkiPath ::= SEQUENCE OF Certificate

Each public-key certificate in a PKI path shall be unique.

The following data types are deprecated and should not be referenced by new specifications. They are retained here for backward compatibility not to invalidate existing specifications referencing these types.

NOTE – The **CertificationPath** data type was defined at an early stage, before the concept of certification path was fully developed. The order of elements in a **CertificationPath** instance is the opposite of that of a certification path as it is defined now. This data type is used, as an example, by the directory protocols for the support of strong authentication and digital signature (see Rec. ITU-T X.511 | ISO/IEC 9594-3). It is recommended that new applications use the **PkiPath** data type.

The following ASN.1 data type can be used to represent the forward certification path. This component contains the certification path that can point back to the originator.

The userCertificate component shall hold the end-entity public-key certificate.

The theCACertificates component may hold an element for each CA from the end entity up to and including the CA which has been certified by the trust anchor. If the end-entity public-key certificate has been issued directly by the trust anchor, this component shall be absent.

## 7.8 Generation of key pairs

The overall security management policy of an implementation shall define the lifecycle of key pairs, and is, thus, outside the scope of this Specification. However, it is vital to the overall security that all private keys remain known only to the entity (subject) to whom they belong.

Key data is not easy for a human user to remember, so a suitable method for storing it in a convenient transportable manner shall be employed. One possible mechanism when an entity is associated with a human user would be to use a "Smart Card". This would hold the private and (optionally) public keys of the user, the user's public-key certificate, and a copy of the CA's public key. The use of this card shall additionally be secured by, e.g., at least the use of a personal identification number (PIN), increasing the security of the system by requiring the user to possess the card and to know how to access it. In other environments, e.g., in a machine-to-machine environment (M2M), a hardware security module (HSM) may be used for storing critical data. The exact method chosen for storing such data, however, is beyond the scope of this Specification.

Three ways in which a key pair of an entity may be produced are:

- a) The entity generates its own key pair. This method has the advantage that the private key of an entity is never released to another entity, but requires a certain level of competence by the entity.
- b) The key pair is generated by a third party. The third party shall release the private key to the entity in a physically secure manner, and then actively destroy all information relating to the creation of the key pair plus the keys themselves. Suitable physical security measures shall be employed to ensure that the third party and the data operations are free from tampering.
- c) The key pair is generated by the CA. This is a special case of b), and the considerations there apply.

NOTE – The CA already exhibits trusted functionality with respect to the entity, and shall be protected by the necessary physical security measures. This method has the advantage of not requiring secure data transfer to the CA for certification.

The cryptosystem in use imposes particular (technical) constraints on key generation.

## 7.9 Public-key certificate creation

A public-key certificate associates the public key (or multiple public keys in the case of multiple cryptographic public-key certificates) and the name of the subject it describes. Thus:

- a) a CA shall be satisfied of the identity of a subject before creating a public-key certificate for it;
- b) a CA shall not issue public-key certificates for two different subjects with the same subject name.

It is important that the transfer of information to the CA is not compromised, and suitable physical security measures shall be taken. In this regard:

- a) It would be a serious breach of security if the CA issued a public-key certificate for a subject with a public key that had been tampered with.
- b) If the means of generation of key pairs of clause 7.8, item b) or item c) is employed, the subject's private key shall be transferred to the entity in a secure manner.

c) If the means of generation of key pairs of clause 7.8, item a) or item b) is employed, the subject may use different methods (online or offline) to communicate its public key to the CA in a secure manner. Online methods may provide some additional flexibility for remote operations performed between the entity and the CA.

A public-key certificate is a publicly available piece of information, and no specific security measures need to be employed with respect to its transmission e.g., to a directory server (directory system agent) according to the Directory Specifications or to the LDAP specification. As it is produced by an offline CA on behalf of a subject who shall be given a copy of it, the subject needs only store this information in its directory entry on a subsequent directory access. Alternatively, the CA could lodge the public-key certificate for the subject, in which case the CA shall be given suitable access rights to the entity's directory entry.

## 7.10 Certificate revocation list

#### 7.10.1 Certificate revocation list principles

The CA that issues public-key certificates also has the responsibility to indicate the validity of the public-key certificates that it issues. Generally, public-key certificates are subject to possible subsequent revocation. This revocation and a notification of the revocation may be done directly by the same CA\_that issued the public-key certificate, or indirectly by another authority duly authorized by the CA that issued the public-key certificate. A CA\_that issues public-key certificates is required to state, possibly through a published statement of their practices, through the public-key certificates themselves, or through some other identified means, whether:

- the public-key certificates cannot be revoked;
- the public-key certificates may be revoked by the same CA directly; or
- the issuing CA authorizes a different entity to perform revocation.

CAs that do revoke public-key certificates are required to state, through similar means, what mechanism(s) can be used by relying parties to obtain revocation status information about public-key certificates issued by that CA. This Specification defines a certificate revocation list (CRL) mechanism and validation and authorization list (AVL) mechanism, but does not preclude the use of alternative mechanisms. One such alternative mechanism is the online certificate status protocol (OCSP) specified in IETF RFC 6960. Using this protocol, a relying party (client) requests the revocation status of a public-key certificate from an OCSP server. The server may use CRLs, or other mechanisms to check the status of the public-key certificate and respond to the client accordingly. If OCSP can be used by relying parties to check the status of a public-key certificate, IETF RFC 5280 contains a certificate extension (Authority Info Access) that would be included in such public-key certificates and would provide sufficient information to access an appropriate OCSP server. Relying parties check revocation status information, as appropriate, for all public-key certificates considered during the path processing procedure described in clause 12 to validate a public-key certificate.

Only a CA that is authorized to issue CRLs may choose to delegate that authority to another entity. If this delegation is done, it shall be verifiable at the time of public-key certificate/CRL verification. The cRLDistributionPoints extension (see clause 9.6.2.1) can be used for this purpose. The cRLIssuer component of this extension would be populated with the name(s) of any entities, other than the CA itself, that have been authorized to issue CRLs concerning the revocation status of the public-key certificate in question.

Public-key certificates shall have a lifetime associated with them, at the end of which they expire. In order to provide continuity of service, the authority shall ensure timely availability of replacement public-key certificates to supersede expired/expiring public-key certificates. Revocation notice date is the date/time that a revocation notice for a public-key certificate first appears on a CRL, regardless of whether it is a base or dCRL. In the CRL, revocation notice date is the value contained in the thisUpdate component. Revocation date is the date/time the CA actually revoked the public-key certificate, which could be different from the first time it appears on a CRL. In the CRL, revocation date is the value contained in the revocationDate component. Invalidity date is the date/time at which it is known or suspected that the private key was compromised or that the public-key certificate should otherwise be considered invalid. This date may be earlier that the revocation date. In the CRL, invalidity date is the value contained in the invalidityDate entry extension.

#### Two related points are:

- Validity of public-key\_certificates may be designed so that each becomes valid at the time of expiry of its predecessor, or an overlap may be allowed. The latter prevents the CA from having to install and distribute a large number of public-key certificates that may run out at the same expiration date.
- Expired public-key certificates will normally be removed from a directory. It is a matter for the security
  policy and responsibility of the CA to keep old public-key certificates for a period if a non-repudiation of
  data service is provided.

Public-key certificates may be revoked prior to their expiration time, e.g., if the entity's private key is assumed to be compromised, the entity is no longer to be certified by the CA, or if the CA's certificate is assumed to be compromised. The revocation of an end-entity public-key certificate or a CA certificate shall be made known by the issuing CA, and a new public-key certificate shall be made available, if appropriate. The CA may then inform the holder of the public-key certificate about its revocation by an offline procedure.

A CA that issues and subsequently revokes public-key certificates:

- may be required to maintain an audit record of its revocation events for all public-key certificate types issued by that CA:
- b) shall provide revocation status information to relying parties using CRLs, online certificate status protocol (OCSP), AVLs or another mechanism for the publication of revocation status information;
- c) if using CRLs, it shall maintain and publish CRLs even if the lists of revoked public-key\_certificates are empty;
- d) if using only partitioned CRLs, it shall issue a full set of partitioned CRLs covering the complete set of public-key certificates whose revocation status will be reported using the CRL mechanism. Thus, the complete set of partitioned CRLs shall be equivalent to a full CRL for the same set of public-key certificates, if the CRL issuer was not using partitioned CRLs.

Relying parties may use a number of mechanisms to locate revocation status information provided by an authority. For example, there may be a pointer in the public-key certificate itself that directs the relying party to a location where revocation information is provided. There may be a pointer in a revocation list that redirects the relying party to a different location. The relying party may locate revocation information in a repository (e.g., a directory) or through other means outside the scope of this Specification (e.g., locally configured).

If revocation lists are published in a directory, they are held within directory entries as attributes of the following types:

- certificateRevocationList;
- authorityRevocationList; and
- deltaRevocationList.

#### 7.10.2 Certificate revocation list syntax

The following ASN.1 data type specifies the syntax of a CRL.

CertificateList ::= SIGNED{CertificateListContent}

```
CertificateListContent ::= SEQUENCE {
                       Version OPTIONAL.
 version
  -- if present, version shall be v2
  signature
                       AlgorithmIdentifier{{SupportedAlgorithms}},
  issuer
                       Name,
  thisUpdate
                       Time,
                       Time OPTIONAL,
 nextUpdate
  revokedCertificates SEQUENCE OF SEQUENCE {
    serialNumber
                         CertificateSerialNumber,
    revocationDate
                         Time,
    crlEntryExtensions
                         Extensions OPTIONAL,
    ... } OPTIONAL,
  . . . ,
  crlExtensions
                  [0] Extensions OPTIONAL }
```

When generating a digital signature using the **SIGNED** parameterized data type, only one digital signature shall be generated, i.e., the **altAlgorithmIdentifier** and the **altSignature** components shall be absent.

The **version** component shall indicate the version of the encoded revocation list. If the **extensions** component is present in the revocation list, the version shall be **v2**. If the **extensions** component is not present, the version shall either be absent or be present as **v2**.

The **signature** component shall contain the identifier for the algorithm used by the CA to sign the revocation list. It shall be the same value as used in the **algorithmIdentifier** component of the **SIGNATURE** data type when signing the revocation list.

NOTE 1 – By including this component, the digital signature algorithm is protected by the signature. In addition, by having information about the used hash algorithm at an early stage, it is possible to start generating the hash for verification during the pass of the certificate revocation list.

The issuer component shall identify the entity that signed and issued the revocation list.

The thisUpdate component shall indicate the date/time at which this revocation list was issued.

The nextUpdate component, when present, shall indicate the date/time by which the next revocation list in this series will be issued. The next revocation list could be issued before the indicated date, but it shall not be issued any later than the indicated time.

The revokedCertificates component shall identify public-key certificates that have been revoked. The revoked public-key certificates are identified by their serial numbers. If none of the public-key\_certificates covered by this CRL has been revoked, it is strongly recommended that the revokedCertificates parameter be omitted from the CRL, rather than being included with an empty SEQUENCE.

The crlextensions component, when present, shall contain one or more CRL extensions.

NOTE 2 – The checking of the entire list of public-key certificates is a local matter. The list shall not be assumed to be in any particular order unless specific ordering rules have been specified by the issuing CA, e.g., in that CA's policy.

NOTE 3 – If a non-repudiation of data service is dependent on keys provided by the CA, the service should ensure that all relevant keys of the CA (revoked or expired) and the time stamped revocation lists are archived and certified by a current authority.

When an implementation processing a CRL encounters the serial number of the public-key certificate of interest in a CRL entry, but does not recognize a critical extension in the **crlentryExtensions** component from that CRL entry, that CRL cannot be used to determine the status of the public-key certificate. When an implementation does not recognize a critical extension in the **crlextensions** component, that CRL cannot be used to determine the status of the public-key certificate, regardless of whether the serial number of the public-key certificate of interest appears in that CRL or not.

NOTE 4 – In these cases, local policy may dictate actions in addition to and/or stronger than those stated in this Specification, such as seeking revocation status information from other sources.

Public-key certificates for which revocation status cannot be determined should not be considered valid public-key certificates.

If an extension affects the treatment of the list (e.g., multiple CRLs need to be scanned to examine the entire list of revoked public-key certificates, or an entry may represent a range of public-key certificates), then either that extension or a related extension shall be indicated as critical in the crlextensions component. Therefore, a critical extension in the crlextensions component of an entry shall affect only the public-key certificate specified in that entry, unless there is a related critical extension in the crlextensions component that advertises a special treatment for it. The only example of this situation defined in this Directory Specification is the certificateIssuer CRL entry extension and the related issuingDistributionPoint CRL extension when the indirectCRL Boolean from that extension is set to TRUE.

NOTE 5 – Extensions for CRLs are defined in clause 9 of this Specification.

If unknown components appear within an extension, and the extension is not flagged as critical, those unknown components shall be ignored according to the rules of extensibility documented in clause 12.2.2 of Rec. ITU-T  $X.519 \mid$  ISO/IEC 9594-5.

## 7.10.3 Multiple cryptographic algorithms for certificate revocation lists

It is possible for a CRL to hold:

- an alternative digital signature algorithm to be used instead of the algorithm specified in the signature component; and
- an alternative digital signature to be checked instead of the native digital signature.

Such alternative specifications are provided as CRL extensions.

In the case of migration of the digital signature algorithm and the corresponding signature value, the CRL issuer shall include in a CRL the altSignatureAlgorithm extension holding an alternative digital signature algorithm and shall include the altSignatureValue extension holding an alternative signature value'. The following applies for the CRL issuer:

- when generating the value in the altSignatureValue extension, the CRL issuer shall exclude the signature component and the altSignatureValue extension from the CRL and shall generate the digital signature over the remaining DER encoded CRL using the algorithm specified in the altSignatureAlgorithm extension; and
- when generating the value in the **signature** component, the CRL issuer shall include the **altSignatureAlgorithm** and the **altSignatureValue** extensions in the DER encoding of the CRL.

A relying party that has not migrated to support the alternative digital signature algorithm and alternative digital signatures shall verify the native digital signature. The altSignatureAlgorithm and altSignatureValue extensions shall then be included in the DER encoding of the CRL.

A relying party that has migrated to support alternative the digital signature algorithm and alternative digital signatures shall verify the alternative digital signature. The **signature** component and the **altSignatureValue** extension shall then be excluded from the DER encoding of the CRL. Thus, the relying party shall decode the CRL and then re-DER-encode the same CRL after the above modifications have been made, otherwise the validation of the alternative digital signature will fail even if valid.

#### 7.11 Uniqueness of names

A PKI requires that CAs are uniquely and unambiguously named. If CRL issuing authorities are not uniquely named, it may result in incorrect use of revocation information.

It is outside the scope of this Specification to specify procedures that ensure unique and unambiguous names for CA and CRL issuing authorities.

#### 7.12 Indirect CRLs

#### 7.12.1 Introduction

The only mechanism defined for CRL delegation by this Specification (and IETF RFC 5280) is for the public-key certificate issuing CA to include a crldistributionPoint extension in a public-key certificate and include the crlissuer component in this extension. The public-key certificate issuing CA will have do this for each public-key certificate whose revocation status the CA wishes to delegate via CRL to a CRL issuing authority.

There is no mechanism (i.e., public-key certificate or CRL extension) for a public-key certificate issuing CA to delegate CRL issuance for all its public-key certificate to another authority using a mechanism (similar to the delegated OCSP Responder public-key certificate as specified in IETF RFC 6960).

For example, if a CA has issued a large number of public-key certificates and its wishes to delegate CRL issuance for all of these public-key certificate to a CRL issuing authority, the CA shall assert the crlisuer component in the crlistributionPoint extension of each of the issued public-key certificates. If the CA wishes to delegate issuance only for some of the issued public-key certificates, the CA shall assert the crlisuer component in the crlistributionPoint extension of the delegated public-key certificates and shall not assert the crlisuer component in the remaining public-key certificates that contain the crlistributionPoint extension.

The relationship of CRL delegation may be as follows:

- a) A CA can delegate issuance of CRL for a given public-key certificate to multiple CRL issuance authorities. The CA might delegate to multiple authorities for the sake of redundancy by asserting multiple CRL issuers in a single distribution point in the crldistributionPoint extension or by asserting multiple distribution points in the crldistributionPoint extension with each distribution point containing one or more CRL issuer(s). Another example is a CA delegating CRL issuance to different authorities for different reason codes. In this case, the CRL Distribution Point extension must contain two or more distribution points with each distribution point containing applicable reason code(s) and CRL Issuer(s).
- b) A CA can delegate issuance of CRL for different batch of public-key certificates to different CRL issuance authorities. The CA could create these batches stochastically or using a deterministic algorithm such as based on type of public-key certificate, reason code, issuance time, expiration time, subject organization, etc.
- c) A CRL issuance authority can be authoritative for revocation information for public-key certificates issued by multiple CAs.

#### 7.12.2 Indirect CRL contents

If a CRL issuance authority is a CA, the CRLs it issues are authoritative for the public-key certificates issued by the CRL issuance authority as the CA and the public-key certificates whose revocation status is delegated to the CRL issuance authority. Thus, a CRL issued by a CRL issuance authority which has been delegated CRL issuance by x CAs, is authoritative for x + 1 or x CAs depending on whether the CRL issuance authority is a CA or not.

The CRL issued by the CRL issuance authority can be partitioned like any other CRLs using the **distributionPoint** component of the **cRLDistributionPoint** extension (see clause 9.6.2.1). Furthermore, the CRL issuance authority may or may not choose to partition the CRL based on the public-key certificate issuer. If it chooses the former, it creates a partitioned CRL for each CA. But, the partitioned CRL discussion is outside the scope of this Specification.

Since the iCRL is authoritative for the CA(s) other that the CRL issuer, serial number alone in the CRL entry does not uniquely identify a public-key certificate that has been revoked. You also need to identify the CA that issued the public-key certificate placed on the iCRL. This is achieved by adding the **certificateIssuer** CRL entry extension (see clause 9.6.2.3). This extension shall always be flagged as critical to ensure that the relying parties process it and associate the CRL entry with the appropriate CA.

If each entry on a CRL contained the certificateIssuer extension (which is a directory distinguished name), it would make the CRL size large. Thus, in order to reduce the CRL size, the iCRL issuing authority should sort the CRL entries by issuing CAs. Using this approach, only the first public-key certificate appearing on the CRL for a given CA needs to contain the certificateIssuer extension. All subsequent entries are assumed to be for the same public-key certificate issuing CA until another certificateIssuer CRL entry extension is encountered. To further reduce the size of the CRL, if the iCRL issuing authority is a CA, it should contain its revoked public-key certificate first, obviating the need for certificateIssuer extension for any of its certificates.

NOTE 1 — The following example illustrates the use of iCRLs. In the example, there is a single CRL issuing authority that issues revocation lists for multiple CAs. The <code>issuingDistributionPoint</code> extension (see clause 9.6.2.2) is present in that CRL and is flagged as critical. The <code>indirectCRL</code> component of this extension is set to <code>TRUE</code>. If the CRL issuing authority name is the same as that of the CAs it serves, entries should then be placed first on the CRL without the <code>certificateIssuer</code> CRL entry extension. Entries for other CAs are kept together and the first CRL entry for a particular CA includes the <code>certificateIssuer</code> CRL entry extension flagged as critical.

NOTE 2 – A relying party needs to develop and validate the certification path for the iCRL issuance authority. This is no different for building a certification path for a regular CRL with one difference. In the case of a regular CRL, there is a probability that the CRL is signed using the same key as the public-key certificate, obviating the need for building a CRL certification path. However, for the indirect CRL, the CRL certification path will always differ from the certification path for the public-key certificate whose revocation status is being checked.

## 7.13 Repudiation of a digital signing

Participants in an event may subsequently decide to repudiate anything that they digitally signed in that event. For example, one can dispute one's participation in a key establishment or being the originator of a signed email message as easily as one can dispute one's signing of a document with the intent to be bound to the content of that document. The repudiation may not be successful. The Non-repudiation Framework, Rec. ITU-T X.813 | ISO/IEC 10181-4, describes a dispute resolution process as follows:

- 1) evidence generation;
- 2) evidence transfer, storage and retrieval;
- 3) evidence verification; and
- 4) dispute resolution.

The generated evidence may include, but is not limited to:

- audit records pertinent to the event and an assertion of intent;
- statements made by third party notaries;
- policy statements;
- digitally signed information, including audit records and notary statements;
- timestamps of the digitally signed information;
- the public-key certificates supporting the digital signature;
- the appropriate revocation information published and available at the time of the disputed event; and,
- any public-key certificate revocations subsequent to the time of the event which indicate a key compromise occurred before the time of the event.

The integrity of stored data that might be presented as evidence may be maintained in a variety of ways, e.g., access control, storage of hashes by a trusted third party, digital signature. It may also be necessary periodically to strengthen the protection of that stored data to counteract improvements in computer processing and/or crypto-analysis.

NOTE – Neither the type and amount of evidence generated nor the level of integrity is specified by this Specification. However, it is expected that the level of effort will be commensurate with the risk involved.

Evidence verification may require the revalidation of the digital signatures of data, e.g., messages, documents, certificates, CRLs, and timestamps that were used in the initial validation process. The fact that a public-key certificate has expired shall not preclude its use for revalidating signatures created during the validity period of that public-key certificate. A public-key certificate that has been revoked may be used if it can be determined that the public-key certificate was valid at the time of the disputed event.

Even if all the digital evidence described above is considered technically valid, other conditions, e.g., the intent, understanding or competence of the signer, may allow the signer successfully to repudiate it.

### 8 Trust models

Procedures for determining the trustworthiness of a public-key certificate for a particular transaction are not defined here. In the three cornered trust model described below, the relying party acts on its own behalf to determine both the validity and trustworthiness of a public-key certificate. In the four-cornered trust model, the relying party engages the services of a trust broker to determine the trustworthiness of a public-key certificate on its behalf.

## 8.1 Three-cornered trust model

The three-cornered trust model applies to an environment where the entity to which a public-key certificate has been issued (the subject) and the relying party both have some relationship with the CAs within a closed environment.

This is illustrated by the simplified example shown in Figure 4, where the subject of the public-key certificate and the relying party are associated with the same CA. In this environment, the trustworthiness of the issuing CA is relatively easy to establish.

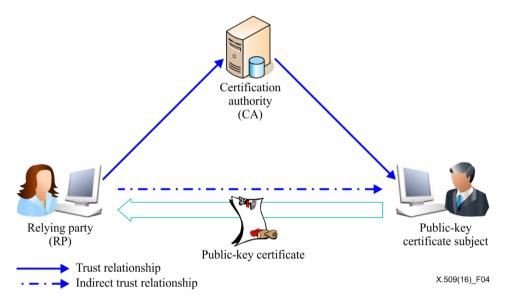


Figure 4 – The three cornered trust model

In this three cornered trust model, the public-key certificate subject trusts the CA and has asked it to issue a public-key certificate. Upon positive verification of the identity of the public-key certificate subject, the CA issues it with a public key certificate containing the subject's identifier. The relying party, being a public-key certificate subject of a CA within the same closed environment, also knows the trustworthiness of the issuing CA. Consequently the relying party can determine whether to trust the public-key certificate subject for the current transaction.

## 8.2 Four cornered trust model

The four cornered trust model may be used in open public-key infrastructures, where the relying party does not have a close relationship with the CA that issued the public-key certificate under validation. See Figure 5.

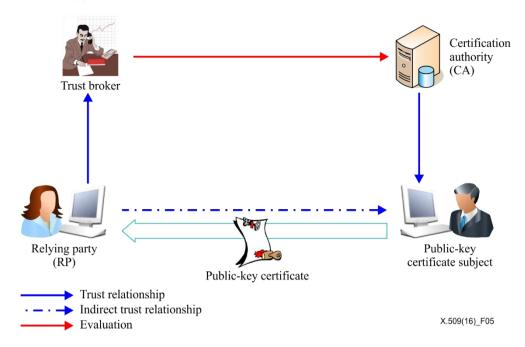


Figure 5 – The four cornered trust model

In the four cornered model, the relying party trusts an entity called the trust broker. The relying party is still responsible for validating public-key certificates and public-key certificate chains. However, the trust broker evaluates the trustworthiness of the CA for all intended transactions and relays this to the relying party so that it can decide about the trustworthiness of the public-key certificate subject for the current transaction. If the relying party's decision is positive, this means that the relying party trusts the CA and its public-key certificate for this transaction. The CA trusts the identity of the public-key certificate subject. Hence the relying party can indirectly trust the public-key certificate of the subject for this particular transaction.

# 9 Public-key certificate and CRL extensions

Some extensions defined in this clause are for use with public-key certificates. Other extensions are defined for CRLs (including CARLs and EPRLs). Extensions for use with attribute certificates and ACRLs (including AARLs and EARLs) are defined in clause 17.

This clause specifies extensions in the following areas:

- a) Key and policy information: These public-key certificate and CRL extensions convey additional information about the keys involved, including key identifiers for subject and issuer keys, indicators of intended or restricted key usage, and indicators of a certificate policy.
- b) Subject and issuer attributes: These public-key certificate and CRL extensions support alternative names, of various name forms, for a public-key certificate subject, a public-key certificate issuer, or a CRL issuer. These extensions can also convey additional attribute information about the public-key certificate subject, to assist a relying party in being confident that the public-key certificate subject is a particular person or entity.
- c) Certification path constraints: These public-key certificate extensions allow constraint specifications to be included in CA certificates, i.e., CA certificates for CAs issued by other CAs, to facilitate the automated processing of certification paths when multiple certificate policies are involved. Multiple certificate policies arise when policies vary for different applications in an environment or when interoperation with external environments occurs. The constraints may restrict the types of public-key certificates that can be issued by the subject CA or that may occur subsequently in a certification path.
- d) Basic CRL extensions: These CRL extensions allow a CRL to include indications of revocation reason, to provide for temporary suspension of a public-key certificate, and to include CRL-issue sequence numbers to allow relying parties to detect missing CRLs in a sequence from one CRL issuer.
- e) CRL distribution points and delta CRLs: These public-key certificate and CRL extensions allow the complete set of revocation information from one CA to be partitioned into separate CRLs and allow revocation information from multiple CAs to be combined in one CRL. These extensions also support the use of partial CRLs indicating only changes since an earlier CRL issue.

Inclusion of any extension in a public-key certificate or CRL is at the option of the CA issuing that public-key certificate or the issuing authority for that CRL.

In a public-key certificate or CRL, an extension is flagged as being either critical or as non-critical. If an extension is flagged as critical and a relying party does not recognize the extension type or does not implement the semantics of the extension, then that relying party shall consider the public-key certificate as invalid. If an extension is flagged as non-critical, a relying party that does not recognize or implement that extension type may process the remainder of the public-key certificate ignoring the extension. If an extension is flagged as non-critical, a relying party that does recognize the extension, shall process the extension. Extension type definitions in this Specification indicate whether the extension shall always be flagged as critical, always be flagged as non-critical, or whether criticality can be decided by the public-key certificate or CRL issuer. The reason for requiring some extensions to be always flagged as non-critical is to allow relying parties which do not need to use such extensions to omit support for them without jeopardizing the ability to interoperate with all CAs.

NOTE – A relying party may require certain non-critical extensions to be present in a public-key certificate in order for that public-key certificate to be considered acceptable. The need for inclusion of such extensions may be implied by local policy rules of the relying party or may be a CA policy rule indicated to the relying party by inclusion of a particular public-key certificate policy identifier in the public-key certificate policies extension with that extension being flagged as critical.

For all public-key certificate extensions, CRL extensions, and CRL entry extensions defined in this Specification, there shall be no more than one instance of each extension type in any public-key certificate, CRL, or CRL entry, respectively.

## 9.1 Policy handling

### 9.1.1 Certificate policy

This framework contains four types of entities: The relying party, the CA, the trust broker, and the public-key certificate subject. Each entity operates under obligations to the other entities and, in return, enjoys limited warranties offered by them. The obligations and warranties of a CA are defined in its certificate policy. A certificate policy is a document (usually in plain-language, but it could be machine readable). It may be referenced by an object identifier and a URL, which may be included in the certificate policies extension of the public-key certificate issued by the CA to the entity and upon which the relying party relies. A public-key certificate may be issued in accordance with one or more policies. The definition of the policy and assignment of the object identifier is performed by a policy authority. The set of policies administered by a policy authority is called a policy domain. All public-key certificates are issued in accordance with a policy, even if the policy is neither recorded anywhere nor referenced in the public-key certificate. This Specification does not prescribe the style or contents of the certificate policy.

The relying party may be bound to its obligations under the certificate policy by the act of importing a CA public key and using it as trust anchor information, or by relying on a public-key certificate that includes the associated policy identifier. The CA may be bound to its obligations under the policy by the act of issuing a public-key certificate that includes the associated policy identifier. The public-key certificate subject and any relying party who is also a public-key certificate subject may be bound to its obligations under the policy by the act of requesting and accepting a public-key certificate that includes the associated policy identifier and by using the corresponding private key. Implementations that do not use the certificate policies extension should achieve the required binding by other means.

The relying party and trust broker may be bound by any contractual agreement that they have or by any trust policy that the trust broker issues.

For an entity simply to declare conformance to a policy does not generally satisfy the assurance requirements of the other entities in the framework. They require some reason to believe that the other parties operate a reliable implementation of their policy. However, if explicitly stated in the certificate policy, relying parties may accept the CA's assurances that its subjects agree to be bound by their obligations under the policy, without having to confirm this directly with them. This aspect of certificate policy is outside the scope of this Specification.

A CA may place limitations on the use of its public-key certificates, in order to control the risk that it assumes as a result of issuing public-key certificates. For instance, it may restrict the community of relying parties, the purposes for which they may use its public-key certificates and/or the type and extent of damages that it is prepared to make good in the event of a failure on its part, or that of its entities acting as PKI end entities. These matters should be defined in the certificate policy.

Additional information, to help affected entities understand the provisions of the certificate policy, may be included in the certificate policies extension in the form of policy qualifiers.

### 9.1.2 Cross-certificates and policy handling

The warranties and obligations shared by the subject CA, the intermediate CA and the relying party are defined by the certificate policy identified in the cross-certificate, in accordance with which the subject CA may act as, or on behalf of, an end entity. The warranties and obligations shared by the public-key certificate subject, the subject CA and the

intermediate CA are defined by the certificate policy identified in the end-entity public-key certificate, in accordance with which the intermediate CA may act as, or on behalf of, a relying party.

A certification path is said to be valid under the set of certificate policies that are common to all public-key certificates in the path.

In addition to the situation described above, there are two special cases to be considered:

- the CA does not use the certificate policies extension to convey its policy requirements to relying parties;
- b) the relying party or intermediate CA delegates the job of controlling policy to the next CA in the path.

In the first case, the public-key certificate should not contain a certificate policies extension at all. As a result, the set of policies under which the path is valid will be null. But, the path may be valid nonetheless. Relying parties shall still ensure that they are using the public-key certificate in conformance with the policies of the CAs in the path.

In the second case, the relying party or intermediate CA should include the special value *any-policy* in the *initial-policy-set* or cross-certificate. Where a public-key certificate includes the special value *any-policy*, it should not include any other certificate policy identifiers. The identifier *any-policy* should not have any associated policy qualifiers.

The relying party can ensure that all its obligations are conveyed by setting the *initial-explicit-policy* indicator. In this way, only authorities that use the certificate policies extension as their way of achieving binding are accepted in the path, and relying parties have no additional obligations. Because CAs also attract obligations when they act as, or on behalf of, a relying party, they can ensure that all their obligations are conveyed by setting the **requireExplicitPolicy** component of the **policyConstraints** extension in the cross-certificate.

## 9.1.3 Policy mapping

Some certification paths may cross boundaries between policy domains. The warranties and obligations according to which the cross-certificate is issued may be materially equivalent to some or all of the warranties and obligations according to which the subject CA issues end-entity public-key certificates, even though the policy authorities under which the two CAs operate may have selected different object identifiers for these materially equivalent policies. In this case, the intermediate CA may include a policy mappings extension in the cross-certificate. In the policy mappings extension, the intermediate CA assures the relying party that it will continue to enjoy the familiar warranties, and that it should continue to fulfil its familiar obligations, even though subsequent entities in the certification path operate in a different policy domain. The intermediate CA should include one or more mappings for each of a subset of the policies under which it issued the cross-certificate, and it should not include mappings for any other policies. If one or more of the certificate policies according to which the subject CA operates is identical to those according to which the intermediate CA operates (i.e., it has the same unique identifier), then these identifiers should be excluded from the policy mapping extension, but included in the certificate policies extension.

Policy mapping has the effect of converting all policy identifiers in public-key certificates further down the certification path to the identifier of the equivalent policy, as recognized by the relying party.

Policies shall not be mapped either to or from the special value *any-policy*.

Relying parties may determine that public-key certificates issued in a policy domain other than its own should not be relied upon, even though a trusted intermediate CA may determine its policy to be materially equivalent to its own. It can do this by setting the *initial-policy-mapping-inhibit input* to the path validation procedure. Additionally, an intermediate CA may make a similar determination on behalf of its relying parties. In order to ensure that relying parties correctly enforce this requirement, it can set <code>inhibitPolicyMapping</code> in a <code>policyConstraints</code> extension.

### 9.1.4 Certification path processing

The relying party faces a choice between two strategies:

- a) it can require that the certification path be valid under at least one of a set of policies pre-determined by the relying party; or
- b) it can ask the path validation module to report the set of policies for which the certification path is valid.

The first strategy may be most appropriate when the relying party knows, *a priori*, the set of policies that are acceptable for its intended use.

The second strategy may be the most appropriate when the relying party does not know, *a priori*, the set of policies that are acceptable for its intended use.

In the first instance, the certification path validation procedure will indicate the path to be valid only if it is valid under one or more of the policies specified in the *initial-policy-set*, and it will return the sub-set of the *initial-policy-set* under which the path is valid. In the second instance, the certification path validation procedure may indicate that the path is

invalid under the *initial-policy-set*, but valid under a disjoint set: the *authorities-constrained-policy-set*. Then the relying party shall determine whether its intended use of the public-key certificate is consistent with one or more of the certificate policies under which the path is valid. By setting the *initial-policy-set* to *any-policy*, the relying party can cause the procedure to return a valid result if the path is valid under any (unspecified) policy.

#### 9.1.5 Self-issued certificates

A CA may issue a certificate to itself under three circumstances:

- a) as a convenient way of encoding the public key associated with the private key used to sign the public-key certificate, so that it can be communicated to and stored as trust anchor information by relying parties;
- b) for certifying additional public keys of the CA used for purposes other than those covered by category a) (such as OCSP and possibly CRL signing); and
- c) for replacing its own expired CA certificates.

These types of CA certificates are called self-issued certificates, and they can be recognized by the fact that the issuer and subject names present in them are identical. For the purposes of path validation, self-issued certificates of category a) are self-signed certificates and are therefore verified with the public key contained in them, and if they are encountered in the path, they shall be ignored.

Self-issued certificates of type b) may only appear as end-entity public-key certificates in a path, and shall be processed as end-entity public-key certificates.

Self-issued certificates of type c) (also known as self-issued intermediate certificates) may appear as intermediate certificates in a path. As a matter of good practice, when replacing a key that is on the point of expiration, a CA should request the issuance of any in-bound cross-certificates that it requires for its replacement public key before using the key. Nevertheless, if self-issued certificates of this category are encountered in the path, they shall be processed as intermediate certificates, with the following exception: they do not contribute to the path length for the purposes of processing the pathLenConstraint component of the basicConstraints extension and the skip-certificates values associated with the policy-mapping-inhibit-pending and explicit-policy-pending indicators.

If a CA uses the same key to sign public-key certificates and CRLs, a single self-issued certificate of category a) shall be used. If a CA uses a different key to sign CRLs than that used to sign public-key certificates, the CA may choose to issue two self-issued public-key certificates of category a), one for each of the keys. In this situation, relying parties would need access to both self-issued public-key certificates to establish separate trust anchors for public-key certificates and CRLs signed by that CA. Alternatively, a CA may issue one self-issued public-key certificate of category a) for public-key certificate signing and one self-issued public-key certificate of category b) for CRL signing. In this situation, relying parties use the key certified in the public-key certificate of category a) as their single trust anchor for both public-key certificates and CRLs signed by that CA. In this case, if the self-issued public-key certificate of category b) were to be used to verify signatures on CRLs, there is no means defined in this Specification to check the validity of that public-key certificate.

If self-issued certificates of category b) are encountered within a path, they shall be ignored.

NOTE – Other mechanisms for distributing CA public keys are outside the scope of this Specification.

# 9.2 Key and policy information extensions

## 9.2.1 Requirements

The following requirements relate to key and policy information:

- a) CA key pair updating can occur at regular intervals or in special circumstances. There is a need for a certificate extension to convey an identifier of the public key to be used to verify the public-key certificate signature. A relying party can use such identifiers in finding the correct CA certificate for validating the public-key certificate issuer's public key.
- b) In general, a public-key certificate subject has different public keys and, correspondingly, different public-key certificates for different purposes, e.g., digital signature and encipherment key agreement. A public-key certificate extension is needed to assist a relying party in selecting the correct public-key certificate for a given subject for a particular purpose or to allow a CA to stipulate that a certified key may only be used for a particular purpose.
- c) Subject key pair updating can occur at regular intervals or in special circumstances. There is a need for a public-key certificate extension to convey an identifier to distinguish between different public keys for the same subject used at different points in time. A relying party can use such identifiers in finding the correct public-key certificate.

- d) The private key corresponding to a certified public key is typically used over a different period from the validity of the public key. With a key pair used for creating and validating signatures, the usage period for the private key used for signing is typically shorter than that for the public key used to verify the signature. The validity period of the public-key certificate indicates a period for which the public key may be used, which is not necessarily the same as the usage period of the private key. In the event of a private key compromise, the period of exposure can be limited if the relying party knows the legitimate use period for the private key. There is therefore a requirement to be able to indicate the usage period of the private key in a public-key certificate.
- e) Because public-key certificates may be used in environments where multiple certificate policies apply, provision needs to be made for including certificate policy information in public-key certificates.
- f) When cross-certifying from one organization to another, it can sometimes be agreed that certain of the two organizations' policies can be considered equivalent. A CA certificate needs to allow the issuing CA to indicate that one of its own certificate policies is equivalent to another certificate policy in the subject CA's domain. This is known as policy mapping.
- g) A user of an encipherment or digital signature system which uses public-key certificates defined in this Specification needs to be able to determine in advance the algorithms supported by other users.
- h) There is a need to specify that an end-entity public-key certificate shall be validated using an authorization and validation list.

## 9.2.2 Public-key certificate and CRL extensions

The following extensions are defined:

- a) authority key identifier;
- b) subject key identifier;
- c) key usage;
- d) extended key usage;
- e) private key usage period;
- f) certificate policies;
- g) policy mappings
- h) authorization and validation.

These extensions shall be used only as public-key certificate extensions, except for the **authorityKeyIdentifier** extension which may also be used as a CRL extension. Unless otherwise noted, these extensions may be used in both CA certificates and end-entity public-key certificates.

### 9.2.2.1 Authority key identifier extension

This extension, which may be used as either a public-key certificate extension or CRL extension, identifies the public key to be used to verify the signature on this public-key certificate or CRL. It enables distinct keys used by the same CA to be distinguished (e.g., as key updating occurs) and it enables distinct keys used by the same CRL issuer to be distinguished. This extension is defined as follows:

```
authorityKeyIdentifier EXTENSION ::= {
  SYNTAX
          AuthorityKeyIdentifier
  IDENTIFIED BY id-ce-authorityKeyIdentifier }
AuthorityKeyIdentifier ::= SEQUENCE {
                      [0] Keyldentifier OPTIONAL,
  keyIdentifier
  authoritvCertIssuer
                            [1] GeneralNames OPTIONAL,
  authorityCertSerialNumber [2] CertificateSerialNumber OPTIONAL,
  ... }
  (WITH COMPONENTS {..., authorityCertIssuer
                                                 PRESENT,
                        authorityCertSerialNumber PRESENT } |
  WITH COMPONENTS {..., authorityCertIssuer
                                                  ABSENT.
                        authorityCertSerialNumber ABSENT } )
```

### KeyIdentifier ::= OCTET STRING

The key may be identified by an explicit key identifier in the **keyIdentifier** component, by the identification of a public-key certificate for the key (giving certificate issuer in the **authorityCertIssuer** component and public-key certificate serial number in the **authorityCertSerialNumber** component), or by both explicit key identifier and identification of a public-key certificate for the key. If both forms of identification are used then the public-key certificate

or CRL issuer shall ensure they are consistent. A key identifier shall be unique with respect to all key identifiers for the issuing authority for the public-key certificate or CRL containing the extension. An implementation which supports this extension is not required to be able to process all name forms in the authorityCertIssuer component (see clause 9.3.2.1 for details of the GeneralNames data type).

CAs shall assign public-key certificate serial numbers such that every (issuer, public-key certificate serial number) pair uniquely identifies a single public-key certificate. The **keyIdentifier** component can be used to select CA certificates during path construction. The **authorityCertIssuer**, **authoritySerialNumber** pair can only be used to provide preference to one public-key certificate over others during path construction.

This extension shall always be flagged as non-critical.

## 9.2.2.2 Subject key identifier extension

This extension identifies the public key being certified. It enables distinct keys used by the same subject to be differentiated (e.g., as key updating occurs). This extension is defined as follows:

A key identifier shall be unique with respect to all key identifiers for the subject with which it is used.

This extension shall always be flagged as non-critical.

#### 9.2.2.3 Key usage extension

This extension identifies the intended usage for which the public-key certificate has been issued. The intended usage may be further constrained by policy. This policy may be stated in a certificate policy definition, a contract, or other specification. However, a policy shall not override the constraint indicated by a **KeyUsage** bit, e.g., a certificate policy could not allow a public-key certificate to be used for digital signature if **KeyUsage** indicated that it could only be used for key agreement.

For a multiple cryptographic algorithm public-key certificate, the **keyUsage** extension applies also to the alternative **SubjectAltPublicKeyInfo** in the **subjectAltPublicKeyInfo** extension.

Setting a specific value of <code>KeyUsage</code> in a public-key certificate does not in itself signal for an instance of communication that the communicating parties are acting in accordance with this setting, e.g., when signing a document. The definition of methods by which parties may signal their intent for a specific instance of communication (e.g., commitment to content for that specific instance) is outside the scope of this Specification, but it is anticipated that multiple methods will exist. Although not recommended, it is possible to use the content of the public-key certificate, e.g., certificate policy, to signal the intent of the signing. However, since that signal was made when the public-key certificate was issued by the CA, such use may not meet the requirement that declaring the intent is made at the time of signing by the signer.

More than one bit may be set in an instance of the **keyUsage** extension. The setting of multiple bits shall not change the meaning of each individual bit but shall indicate that the public-key certificate may be used for all of the purposes indicated by the set bits. There may be risks incurred when setting multiple bits. A review of those risks is documented in Annex K.

This extension is defined as follows:

```
keyUsage EXTENSION ::= {
  SYNTAX
                 KeyUsage
  IDENTIFIED BY id-ce-keyUsage }
KeyUsage ::= BIT STRING {
  digitalSignature (0),
  contentCommitment (1),
  keyEncipherment
                     (2),
  dataEncipherment (3),
  keyAgreement
                     (4),
  keyCertSign
                     (5),
                     (6),
  cRLSign
  encipherOnly
                     (7),
  decipherOnly
                     (8) }
```

Bits in the **KeyUsage** type are as follows:

- a) **digitalSignature**: for verifying digital signatures that are used with an entity authentication service, a data origin authentication service and/or an integrity service;
- b) **contentCommitment**: for verifying digital signatures which are intended to signal that the signer is committing to the content being signed. The type of commitment the public-key certificate can be used to support may be further constrained by the CA, e.g., through a certificate policy. The precise type of commitment of the signer e.g., "reviewed and approved" or "with the intent to be bound", may be signalled by the content being signed, e.g., the signed document itself or some additional signed information.

Since a content commitment signing is considered a digitally signed transaction, the **digitalSignature** bit need not be set in the certificate. If it is set, it does not affect the level of commitment the signer has endowed in the signed content.

It is not incorrect to refer to this **keyUsage** bit using the identifier **nonRepudiation**. However, the use of this identifier has been deprecated. Regardless of the identifier used, the semantics of this bit are as specified in this Specification;

- c) keyEncipherment: for enciphering keys or other security information, e.g., for key transport;
- d) dataEncipherment: for enciphering user data, but not keys or other security information as in c);
- e) **keyAgreement**: for use as a public key agreement key, such an when an asymmetric Diffie-Hellman key pair is used for key management.
- f) **keyCertSign**: for verifying a CA's signature on public-key certificates.
  - Since public-key certificate signing is considered a commitment to the content of the public-key certificate by the CA, neither the digitalSignature bit nor the contentCommitment bit need be set in the CA certificate. If either (or both) is set, it does not affect the level of commitment the signer has endowed in the signed public-key certificate;
- g) **crlsign**: for verifying an authority's signature on CRLs.
  - Since CRL signing is considered to be commitment to the content of the CRL by the CRL issuer, neither the digitalSignature bit nor the contentCommitment bit need be set in the public-key certificate. If either (or both) is set, it does not affect the level of commitment the signer has endowed in the signed CRL;
- h) **encipherOnly**: public key agreement key for use only in enciphering data when used with **keyAgreement** bit also set (meaning with other key usage bit set is undefined);
- i) decipherOnly: public key agreement key for use only in deciphering data when used with keyAgreement bit also set (meaning with other key usage bit set is undefined).

Application specifications should indicate which of the digitalSignature or contentCommitment bits are appropriate for their use. If a signing application has no knowledge of the signer's intent regarding commitment to content, the application shall sign and support that signing with a public-key certificate that has the digitalSignature bit set in that public-key certificate's keyUsage extension.

Even though a digital signature was verified using a public-key certificate that has only the digitalSignature bit set, other factors external to the verification of the digital signature may also play a role in determining the intent of the signing. Conversely, even though a digital signature was verified using a public-key certificate that has only the contentCommitment bit set, external factors may be used by the signer to disclaim commitment to the signed content.

The bit keyCertSign is for use in CA certificates only. If KeyUsage is set to keyCertSign, the value of the cA component of the basicConstraints extension shall be set to TRUE. CAs may also use other defined key usage bits in KeyUsage, e.g., digitalSignature for providing authentication and integrity of online administration transactions.

This extension may, at the option of the issuing CA be flagged as either critical or as non-critical.

If the extension is flagged as critical or if the extension is flagged as non-critical but the relying party recognizes it, then the public-key certificate shall be used only for a purpose for which the corresponding key usage bit is set to one. If the extension is flagged as non-critical and the relying party does not recognize it, then this extension shall be ignored.

A bit set to zero indicates that the key is not intended for that purpose. If the extension is present with all bits set to zero, the key is intended for a purpose other than those listed above.

#### 9.2.2.4 Extended key usage extension

This extension indicates one or more purposes for which the certified public key may be used, in addition to, or in place of the basic purposes indicated in the key usage extension. This extension is defined as follows:

For a multiple cryptographic algorithm public-key certificate, the **extKeyUsage** extension applies also to the alternative **SubjectAltPublicKeyInfo** in the **subjectAltPublicKeyInfo** extension.

A CA may assert any-extended-key-usage by using the anyExtendedKeyUsage object identifier. This enables a CA to issue a public-key certificate that contains KeyPurposeId object identifiers for extended key usages that may be required by relying parties, without restricting the public-key certificate to only those key usages. If extended key usage would restrict key usage, then the inclusion of this object identifier removes that restriction.

```
anyExtendedKeyUsage OBJECT IDENTIFIER ::= { id-ce-extKeyUsage 0 }
```

Key purposes may be defined by any organization with a need. Object identifiers used to identify key purposes shall be assigned in accordance with Rec. ITU-T X.660 | ISO/IEC 9834-1.

This extension may, at the option of the issuing CA, be flagged either as critical or as non-critical.

If the extension is flagged as critical, then the public-key certificate shall be used only for one of the purposes indicated.

If the extension is flagged as non-critical, then it indicates the intended purpose or purposes of the key, and may be used in finding the correct key/public-key certificate of an entity that has multiple keys/public-key certificates. If this extension is present, and the relying party recognizes and processes the **extendedKeyUsage** extension type, then the relying party shall ensure that the public-key certificate shall be used only for one of the purposes indicated. (A relying party may nevertheless require that a particular purpose be indicated in order for the public-key certificate to be acceptable.)

If a public-key certificate contains both a critical key usage extension and a critical extended key usage extension, then both extensions shall be processed independently and the public-key certificate shall only be used for a purpose consistent with both extensions. If there is no purpose consistent with both extensions, then the public-key certificate shall not be used for any purpose.

This Specification defines the following key purposes that can be included in the extended key usage extension:

```
keyPurposes OBJECT IDENTIFIER ::= {id-kp 1}
id-avlSign OBJECT IDENTIFIER ::= {id-kp 2}
```

The id-avlSign key purpose is used to indicate that the private key may be used for signing an AVL.

Other purposes that can also be included are defined in other specifications, such as IETF RFC 5280.

## 9.2.2.5 Private key usage period extension

This extension indicates the period of use of the private key corresponding to the certified public key. It is applicable only for private key used for creating digital signatures. This extension is defined as follows:

The notBefore component indicates the earliest date and time at which the private key may be used for signing. If the notBefore component is not present, then no information is provided as to when the period of valid use of the private key commences beyond that specified in the validity component of the public-key certificate. The notAfter component indicates the latest date and time at which the private key may be used for signing. If the notAfter component is not

present then no information is provided as to when the period of valid use of the private key concludes beyond that specified in the validity component of the public-key certificate.

This extension shall always be flagged as non-critical.

NOTE 1 – The period of valid use of the private key may be different from the certified validity of the public key as indicated by the public-key certificate validity period. The usage period for the private key used for signing is typically shorter than that for the public key used for verifying the signature.

NOTE 2 – The period of use of the private key corresponding to a public key can only be enforced if both the private key and the corresponding public-key certificate are placed in a tamper-resistant hardware module that contains a reliable clock synchronized with UTC. When this is not the case, a signer may avoid using a signing private key up to the very end of the validity period of the public-key certificate. This is one possible use of this extension.

NOTE 3 – In general, this Specification does not associate any semantic with this extension. Any particular use of this extension will have to specify the semantic associated with that usage.

In a multiple cryptographic algorithm public-key certificate, the private key usage period shall also apply to the alternative private key.

## 9.2.2.6 Certificate policies extension

This extension lists certificate policies, recognized by the issuing CA, that apply to the public-key certificate, together with optional qualifier information pertaining to these certificate policies. The list of certificate policies is used in determining the validity of a certification path, as described in clause 12. The optional qualifiers are not used in the certification path processing procedure, but relevant qualifiers are provided as an output of that process to the relying party to assist in determining whether a valid path is appropriate for the particular transaction. Typically, different certificate policies will relate to different applications which may use the certified key. The presence of this extension in an end-entity public-key certificate indicates the certificate policies for which this public-key certificate is valid. The presence of this extension in a CA certificate (cross-certificate) issued by one CA to another CA indicates the certificate policies for which certification paths containing this public-key certificate may be valid. This extension is defined as follows:

```
certificatePolicies EXTENSION ::= {
 SYNTAX
                CertificatePoliciesSyntax
 IDENTIFIED BY id-ce-certificatePolicies }
CertificatePoliciesSyntax ::= SEQUENCE SIZE (1..MAX) OF PolicyInformation
PolicyInformation ::= SEQUENCE {
 policyIdentifier CertPolicyId,
 policyQualifiers SEQUENCE SIZE (1..MAX) OF PolicyQualifierInfo OPTIONAL,
CertPolicyId ::= OBJECT IDENTIFIER
PolicyQualifierInfo ::= SEQUENCE {
 policyQualifierId CERT-POLICY-QUALIFIER.&id({SupportedPolicyQualifiers})),
                    CERT-POLICY-QUALIFIER.&Qualifier
 qualifier
              ({SupportedPolicyQualifiers}{@policyQualifierId}) OPTIONAL,
  ...}
SupportedPolicyQualifiers CERT-POLICY-QUALIFIER ::= { ... }
```

A value of the **PolicyInformation** data type identifies and conveys qualifier information for one certificate policy. The **policyIdentifier** component contains an identifier of a certificate policy and the **policyQualifiers** component contains policy qualifier values for that component.

This extension may, at the option of the issuing CA, be either flagged as critical or as non-critical.

If the extension is flagged as critical, it indicates that the public-key certificate shall only be used for the purpose, and in accordance with the rules implied by one of the indicated certificate policies. The rules of a particular policy may require the relying party to process the qualifier value in a particular way.

If the extension is flagged as non-critical, use of this extension does not necessarily constrain use of the public-key certificate to the policies listed. However, a relying party may require a particular policy to be present in order to use the public-key certificate (see clause 12). Policy qualifiers may, at the option of the relying party, be processed or ignored.

Certificate policies and certificate policy qualifier types may be defined by any organization with a need. Object identifiers used to identify certificate policies and certificate policy qualifier types shall be assigned in accordance with Rec. ITU-T X.660 | ISO/IEC 9834-1. A CA may assert any-policy by using the anyPolicy object identifier in order to trust a public-key certificate for all possible policies. Because of the need for identification of this special value to apply regardless of the application or environment, that object identifier is assigned in this Specification. No object identifiers will be assigned in this Specification for specific certificate policies. That assignment is the responsibility of the entity that defines the certificate policy.

```
anyPolicy OBJECT IDENTIFIER ::= {id-ce-certificatePolicies 0}
```

The identifier anyPolicy should not have any associated policy qualifiers.

The following ASN.1 information object class is used in defining certificate policy qualifier types:

A definition of a policy qualifier type shall include:

- a statement of the semantics of the possible values; and
- an indication of whether the qualifier identifier may appear in a certificate policies extension without an accompanying value and, if so, the implied semantics in such a case.

NOTE — A qualifier may be specified as having any ASN.1 type. When the qualifier is anticipated to be used primarily with applications that do not have ASN.1 decoding functions, it is recommended that the type **OCTET STRING** be specified. The ASN.1 **OCTET STRING** value can then convey a qualifier value encoded according to any convention specified by the policy element defining organization.

## 9.2.2.7 Policy mappings extension

This extension, which shall be used in CA certificates only, allows an issuing CA to indicate that, for the purposes of the user of a certification path containing this CA certificate, one of the issuer's certificate policies can be considered equivalent to a different certificate policy used in the subject CA's domain. This extension is defined as follows:

```
policyMappings EXTENSION ::= {
   SYNTAX      PolicyMappingsSyntax
   IDENTIFIED BY id-ce-policyMappings }

PolicyMappingsSyntax ::= SEQUENCE SIZE (1..MAX) OF SEQUENCE {
   issuerDomainPolicy CertPolicyId,
   subjectDomainPolicy CertPolicyId,
   ... }
```

The issuerDomainPolicy component indicates a certificate policy that is recognized in the issuing CA's domain and that can be considered equivalent to the certificate policy indicated in the subjectDomainPolicy component that is recognized in the subject CA's domain.

Policies shall not be mapped to or from the special value anyPolicy.

This extension may, at the option of the issuing CA, be either flagged as critical or as non-critical. It is recommended that it be flagged as critical, otherwise a relying party may not correctly interpret the stipulation of the issuing CA.

NOTE 1 – An example of policy mapping is as follows. The U.S. government domain may have a policy called Canadian Trade and the Canadian government may have a policy called U.S. Trade. While the two policies are distinctly identified and defined, there may be an agreement between the two governments to accept certification paths extending cross-border within the rules implied by these policies for relevant purposes.

NOTE 2 – Policy mapping implies significant administrative overheads and the involvement of suitably diligent and authorized personnel in related decision-making. In general, it is preferable to agree upon a more global use of common policies than it is to apply policy mapping. In the above example, it would be preferable for the U.S., Canada and Mexico to agree upon a common policy for North American Trade.

NOTE 3 – It is anticipated that policy mapping will be practical only in limited environments in which policy statements are very simple.

#### 9.2.2.8 Authorization and validation extension

This extension may only be present in end-entity public-key certificates. It indicates that this public-key certification shall not be accepted if it cannot be checked against a particular authorization validation list (AVL).

The issuer component shall identify the issuer of the AVL against which this end-entity public-key certificate shall be checked.

The serialNumber component shall be present if the AVL includes the serialNumber component. Otherwise, it shall be absent.

This extension shall always be flagged as critical.

### 9.3 Subject and issuer information extensions

### 9.3.1 Requirements

The following requirements relate to public-key certificate **subject** component and public-key certificate and CRL **issuer** component:

- a) Public-key certificates need to be usable by applications that employ a variety of name forms, including Internet electronic mail names, Internet domain names, Rec. ITU-T X.400 originator/recipient addresses, and EDI party names. It is therefore necessary to be able securely to associate multiple names of a variety of name forms with a public-key certificate subject or a public-key certificate or CRL issuer.
- b) There may be a need for convoying identity and/or privilege information in a public-key certificate. Such information is provided as directory attributes.

### 9.3.2 Certificate and CRL extensions

The following extensions are defined:

- a) Subject alternative name;
- b) Issuer alternative name;
- c) Subject directory attributes.

These extensions shall be used only as public-key certificate extensions, except for issuer alternative name, which may also be used as a CRL extension. As public-key certificate extensions, they may be present in CA certificates and endentity public-key certificates.

#### 9.3.2.1 Subject alternative name extension

This extension contains one or more alternative names, using any of a variety of name forms, for the entity that is bound by the issuing CA to the certified public key. This extension is defined as follows:

```
subjectAltName EXTENSION ::= {
 SYNTAX GeneralNames
  IDENTIFIED BY id-ce-subjectAltName }
GeneralNames ::= SEQUENCE SIZE (1..MAX) OF GeneralName
GeneralName ::= CHOICE {
 otherName
                            [0] INSTANCE OF OTHER-NAME,
 rfc822Name
                                 IA5String,
                            [1]
                            [2] IA5String,
 dNSName
 x400Address
                            [3] ORAddress,
 directoryName
                            [4] Name,
 ediPartyName
                            [5] EDIPartyName,
 uniformResourceIdentifier [6]
                                IA5String,
                            [7] OCTET STRING,
 iPAddress
 registeredID
                            [8] OBJECT IDENTIFIER,
```

```
OTHER-NAME ::= TYPE-IDENTIFIER

EDIPartyName ::= SEQUENCE {
  nameAssigner [0] UnboundedDirectoryString OPTIONAL,
  partyName [1] UnboundedDirectoryString,
  ... }
```

The values in the alternatives of the GeneralName type are names of various forms as follows:

- the otherName alternative shall be a name of any form whose type is defined as an instance of the OTHER-NAME information object class;
- the rfc822Name alternative shall be an Internet electronic mail address defined in accordance with IETF RFC 822:
- the dnsname alternative shall be a fully qualified domain name (FQDN). The domain name shall be in the syntax as specified by section 2.3.1 of IETF RFC 5890 meaning that a domain name is a sequence of labels in the letters, digits, hyphen (LDH) format separated by dots.

A label may be in one of two formats:

- a) All characters in the label are from the Basic Latin collection as defined by ISO/IEC 10646 (i.e., having code points in the ranges 002D, 0030-0039, 0041-005A and 0061-007A) and it does not start with "xn--". The maximum length is 63 octets.
- b) It is an A-label as defined in IETF RFC 5890, i.e., it starts with the "xn--" and is an U-label converted to valid ASCII characters as in item a) using the Punycode algorithm defined by IETF RFC 3492. The converted string shall be maximum 59 octets. To be valid, it shall be possible for an A-label to be converted to a valid U-label. The U-label is as also defined in IETF RFC 5890.

NOTE 1 – An A-label is normally not human readable.

- the x400Address alternative shall be an O/R address as defined by Rec. ITU-T X.411 | ISO/IEC 10021-4:
- the directoryName alternative shall be a distinguished name as defined by Rec. ITU-T X.501 | ISO/IEC 9594-2:
- the ediPartyName alternative shall be a name of a form agreed between communicating electronic data interchange (EDI) partners; the nameAssigner component identifies an authority that assigns unique values of names in the partyName component;
- the uniformResourceIdentifier alternative shall be a uniform resource identifier for the worldwide web defined in accordance with IETF RFC 1630;
- the iPAddress alternative shall be an Internet Protocol address defined in accordance with IETF RFC
   791 for IPv4 (four octets) or in accordance with IETF RFC 2460 for IPv6 (16 octets);
- the registeredID alternative shall be an object identifier of any registered object assigned in accordance with Rec. ITU-T X.660 | ISO/IEC 9834-1.

For every name form used in an instance of the **GeneralName** data type, the issuing CA shall assure that it does not allocate the same name to different entities. A name of a particular type together with the identity of the issuing CA shall uniquely identify a particular entity.

This extension may, at the option of the issuing CA, be either flagged as critical or as non-critical. A relying party that supports this extension is not required to be able to process all name forms. If the extension is flagged as critical, at least one of the name forms that is present shall be recognized and processed, otherwise the public-key certificate shall be considered invalid. Apart from the preceding restriction, a relying party is permitted to ignore any name with an unrecognized or unsupported name form. It is recommended that, provided the subject component of the public-key certificate contains a distinguished name that unambiguously identifies the subject, this extension be flagged as non-critical.

NOTE 2 – Use of the TYPE-IDENTIFIER information object class is described in Rec. ITU-T X.681 | ISO/IEC 8824-2.

NOTE 3 – If this extension is present and is flagged as critical, the **subject** component of an end-entity public-key certificate may contain a null name (e.g., a sequence of zero relative distinguished names) in which case the subject is identified only by the name or names in this extension (see clause 7.2).

#### 9.3.2.2 Issuer alternative name extension

This extension contains one or more alternative names, using any of a variety of name forms, for the CA or CRL issuer. This extension is defined as follows:

This extension may, at the option of the CA or the CRL issuer, be flagged either as critical or as non-critical. A relying party that supports this extension is not required to be able to process all name forms. If the extension is flagged as critical, at least one of the name forms that are present shall be recognized and processed, otherwise the public-key certificate or CRL shall be considered invalid. Apart from the preceding restriction, a relying party is permitted to ignore any name with an unrecognized or unsupported name form. It is recommended that, provided the <code>issuer</code> component of the public-key certificate or CRL contains a distinguished name that unambiguously identifies the issuing authority, this extension be flagged as non-critical.

### 9.3.2.3 Subject directory attributes extension

This extension conveys directory attributes for assigning privileges associated with the subject of the public-key certificate. This extension is defined as follows:

This extension may, at the option of the issuing CA, be flagged either as critical or as non-critical. A relying party processing this extension is not required to understand all attribute types included in the extension. If the extension is flagged as critical, at least one of the attribute types contained in the extension shall be understood for the public-key certificate to be considered valid. If the extension is flagged as critical and none of the contained attribute types is understood, the public-key certificate shall be considered invalid.

A relying party may require that it understands all the attribute types included in the extension to accept the public-key certificate.

This extension is intended to associate identity and/or privilege with the subject of the public-key certificate. When the subject accesses an entity by including identity information, the accessed entity may, based on local rules, assign privilege to the subject, e.g., assign privilege used for access control. Such identity information may be different from or a supplement to the identity information supplied in the subject component and/or in the subjectAltName extension (if present).

If this extension is present in a public-key certificate and flagged as critical, some of the extensions defined in clause 17 may also be present as stated for the individual extensions.

# 9.3.2.4 Associate information extension

This extension conveys directory attributes for associating miscellaneous information with the subject. This extension is defined as follows:

This extension may, at the option of the issuing CA, be flagged either as critical or as non-critical. A relying party processing this extension is not required to understand all attribute types included in the extension. If the extension is flagged as critical, at least one of the attribute types contained in the extension shall be understood for the public-key certificate to be considered valid. If the extension is flagged as critical and none of the contained attribute types is understood, the public-key certificate shall be considered invalid.

A relying party may require that it understands all the attribute types included in the extension to accept the public-key certificate.

This extension is intended to associate information other than identity and/or privilege information to the subject.

# 9.4 Certification path constraint extensions

## 9.4.1 Requirements

For certification path processing:

- a) End-entity public-key certificates need to be distinguishable from CA certificates to protect against entities from using their end-entity public-key certificates to establish themselves as CAs. It also needs to be possible for a CA to limit the length of a subsequent chain resulting from a certified subject CA, e.g., to no more than one more CA certificate or no more than two more CA certificates.
- b) A CA needs to be able to specify constraints which allow a relying party to check that less-trusted CAs in a certification path (i.e., CAs further down the certification path from the CA with whose public key the relying party starts) are not violating their trust by issuing public-key certificates to subjects in an inappropriate name space. Adherence to these constraints needs to be automatically checkable by the relying party.
- c) Certification path processing needs to be implementable in an automated, self-contained module. This is necessary to permit trusted hardware or software modules to be implemented which perform the certification path processing functions.
- d) It should be possible to implement certification path processing without depending upon real-time interactions with a possible human user.
- e) It should be possible to implement certification path processing without depending upon the use of trusted local databases of policy-description information. (Some trusted local information an initial public key, at least is needed for certification path processing but the amount of such information should be minimized.)
- f) Certification paths need to operate in environments in which multiple certificate policies are recognized. A CA needs to be able to stipulate which CAs in other domains it trusts and for which purposes. Chaining through multiple policy domains needs to be supported.
- g) Naming structures should not be constrained by the need to use names in public-key certificates, i.e., distinguished name structures considered natural for organizations or geographical areas shall not need adjustment in order to accommodate CA requirements.
- h) Certificate extensions need to be backward-compatible with the unconstrained certification path approach system as specified in earlier editions of this Specification.
- i) A CA needs to be able to inhibit the use of policy mapping and to require explicit certificate policy identifiers to be present in subsequent certificates in a certification path.
  - NOTE In any relying party, the processing of a certification path requires an appropriate level of assurance. This Specification defines functions that may be used in implementations that are required to conform to specific assurance statements. For example, an assurance requirement could state that certification path processing shall be protected from subversion of the process (such as software-tampering or data modification). The level of assurance should be commensurate with business risk. For example:
    - processing internal to an appropriate cryptographic module may be required for public keys used to validate high value funds transfer; whereas
    - processing in software may be appropriate for home banking balance inquiries.

Consequently, certification path processing functions should be suitable for implementation in hardware cryptographic modules or cryptographic tokens as one option.

j) A CA needs to be able to prevent the special value **anyPolicy** from being considered a valid policy in subsequent public-key certificates in a certification path.

## 9.4.2 Public-key certificate extensions

The following extensions are defined:

- a) basicConstraints;
- b) nameConstraints;
- c) policyConstraints; and
- d) inhibitAnyPolicy.

These extensions shall be used only as public-key certificate extensions. Name constraints and policy constraints shall be used only in CA certificates; basic constraints may also be used in end-entity public-key certificates. Examples of the use of these extensions are given in Annex I.

#### 9.4.2.1 Basic constraints extension

This extension indicates if the subject may act as a CA, with the certified public key being used to verify public-key certificate signatures. If so, a certification path length constraint may also be specified. This extension is defined as follows:

The cA component with the value TRUE indicates that the certified public key may be used to verify public-key certificate signatures.

The pathLenConstraint component may be present if cA component is set to TRUE. Otherwise, it shall be absent. It gives the maximum number of CA certificates that may follow this CA certificate in a certification path. Value 0 indicates that the subject of this CA certificate may only issue end-entity public-key certificates, but shall not issue any CA certificate. If no pathLenConstraint extension appears in any CA certificate of a certification path, there is no limit to the allowed length of the certification path. The constraint takes effect beginning with the next CA certificate in the path. The constraint restricts the length of the segment of the certification path between the CA certificate containing this extension and the end-entity public-key certificate. It has no impact on the number of CA certificates in the certification path between the trust anchor and the CA certificate containing this extension. Therefore, the length of a complete certification path may exceed the maximum length of the segment constrained by this extension. The constraint controls the number of non-self-issued CA certificates between the CA certificate containing the constraint and the end-entity public-key certificate. Therefore, the total length of this segment of the path, excluding self-issued certificates, may exceed the value of the constraint by as many as two certificates. (This includes the public-key certificates at the two endpoints of the segment plus the CA certificates between the two endpoints that are constrained by the value of this extension.)

This extension shall be supported by a conformant relying party.

This extension shall be present in a CA certificate with the cA component set to TRUE and flagged as critical (which requires that a CA certificate shall be a version 3 public-key certificate).

This extension may, when included in an end-entity public-key certificate at the option of the issuing CA, be either flagged as critical or as non-critical.

When this extension is present, then:

- if the value of the cA component is not set to TRUE then the certified public key shall not be used to verify a public-key certificate signature;
- if the value of cA component is set to TRUE and pathLenConstraint is present then the relying party shall check that the certification path being processed is consistent with the value of pathLenConstraint.

If this extension is not present, then the public-key certificate is to be considered an end-entity public-key certificate and cannot be used to verify public-key certificate signatures.

NOTE – To constrain a public-key certificate subject to act only as an end entity, i.e., not as a CA, the issuer may include this extension containing only an empty **SEQUENCE** value.

#### 9.4.2.2 Name constraints extension

This extension, which shall be used only in a CA certificate, indicates one or more name forms which have constraints placed upon their name spaces, and in which all subject names in the same name form in subsequent public-key certificates in a certification path shall be located. If this extension is absent, then no constraints are placed on any name form. If this extension is present but a name form is not included in the extension, then no constraints are imposed on that name form.

NOTE – Because there can be an unbounded set of **otherName** name forms, then in general it is not possible to constrain every possible name form of subject names with this extension.

This extension is defined as follows:

```
NameConstraintsSyntax ::= SEQUENCE {
  permittedSubtrees [0] GeneralSubtrees OPTIONAL,
  excludedSubtrees [1] GeneralSubtrees OPTIONAL,
  ... }
  (WITH COMPONENTS {..., permittedSubtrees PRESENT } |
  WITH COMPONENTS {..., excludedSubtrees PRESENT } )

GeneralSubtrees ::= SEQUENCE SIZE (1..MAX) OF GeneralSubtree

GeneralSubtree ::= SEQUENCE {
  base GeneralName,
  minimum [0] BaseDistance DEFAULT 0,
  maximum [1] BaseDistance OPTIONAL,
  ... }

BaseDistance ::= INTEGER(0..MAX)
```

At least one of permittedSubtrees and excludedSubtrees components shall be present.

NOTE – The subtree concept is briefly described in annex M.

The permittedSubtrees component, when present, shall specify one or more subtrees, for one or more name forms, within which subject names in acceptable public-key certificates shall be contained. When present, the excludedSubtrees component specifies one or more subtrees for one or more name forms within which subject names in acceptable public-key certificates shall not be contained. Subject names that are compared against specified subtrees include those present in both the subject component and the subjectAltNames extension of a public-key certificate. Each subtree is defined by the name of the root of the subtree, the base component, and, optionally, within that subtree, an area that is bounded by upper and/or lower levels.

The minimum component specifies the upper bound of the area within the subtree. All names whose final name component is above the level specified are not contained within the area. A value of minimum equal to zero (the default) corresponds to the base, i.e., the top node of the subtree. For example, if minimum is set to one, then the subtree excludes the base node but includes subordinate nodes.

The maximum component specifies the lower bound of the area within the subtree. All names whose last component is below the level specified are not contained within the area. A value of maximum of zero corresponds to the base, i.e., the top of the subtree. An absent maximum component indicates that no lower limit should be imposed on the area within the subtree. For example, if maximum is set to one, then the subtree excludes all nodes except the subtree base and its immediate subordinates.

The set of all **permittedSubtrees** and **excludedSubtrees** for a name form together constitute the constrained name space for the name form. All subject names, in public-key certificates issued by the subject CA and subsequent CAs in a certification path, which are of a constrained name form, shall be located in the constrained name space for the public-key certificate to be acceptable.

The permittedSubtrees component, when present, specifies the subtrees within which all the subject names that are of a constrained name form shall lie, for the public-key certificate to be acceptable. If excludedSubtrees is present, any public-key certificate issued by the subject CA or subsequent CAs in the certification path that has a subject name within these subtrees is unacceptable. If both permittedSubtrees and excludedSubtrees are present for a name form and the name spaces overlap, the exclusion statement takes precedence.

If none of the name forms of the subject name in the public-key certificate is constrained by this extension, the public-key certificate is acceptable from a name constraints point of view.

In some situations, more than one public-key certificate may need to be issued to satisfy the name constraints requirements. Annex I illustrates two of these situations. For example, if name constraints are defined for multiple name forms, but a public-key certificate needs to meet the name constraints for only one of the name forms (logical OR on constraints), then multiple public-key certificates should be issued, each constraining a single name form.

Of the name forms available through the **GeneralName** data type, only those name forms that have a well-defined hierarchical structure may be used in these components.

The directoryName name form satisfies this requirement; when using this name form a naming subtree corresponds to a directory information tree (DIT) subtree. A public-key certificate is considered subordinate to the base (and therefore a candidate to be within the subtree) if the SEQUENCE of RDNs, which forms the full distinguished name in base, is identical to the initial SEQUENCE of the same number of RDNs which forms the first part of the distinguished name of the subject (in the subject component or directoryName of subjectAltNames extension) of the public-key certificate. The distinguished name of the subject of the public-key certificate may have additional trailing RDNs in its

sequence that do not appear in the distinguished name in base. The distinguishedNameMatch matching rule is used to compare the value of base with the initial sequence of RDNs in the distinguished name of the subject of the public-key certificate

Conformant relying parties are not required to recognize all possible name forms. If the extension is flagged as critical and a relying party does not recognize a name form used in any base component, the public-key certificate shall be handled as if an unrecognized critical extension had been encountered. If the extension is flagged as non-critical and a relying party does not recognize a name form used in any base component, then that subtree may be ignored.

When testing public-key certificate subject names for consistency with a name constraint, names in non-critical subject alternative name extensions shall be processed, not ignored.

This extension may, at the option of the issuing CA, be flagged either as critical or as non-critical. It is recommended that it be flagged as critical; otherwise, a relying party may not check that subsequent public-key certificates in a certification path are located in the constrained name spaces intended by the issuing CA.

If this extension is present and is flagged as critical, then a relying party shall check that the certification path being processed is consistent with the value in this extension.

Annex I contains examples of the use of the nameConstraints extension.

## 9.4.2.3 Policy constraints extension

This extension specifies constraints which may require explicit certificate policy identification or inhibit policy mapping for the remainder of the certification path. This extension is defined as follows:

```
policyConstraints EXTENSION ::= {
   SYNTAX          PolicyConstraintsSyntax
   IDENTIFIED BY id-ce-policyConstraints }

PolicyConstraintsSyntax ::= SEQUENCE {
   requireExplicitPolicy [0] SkipCerts OPTIONAL,
   inhibitPolicyMapping [1] SkipCerts OPTIONAL,
   ... }
   (WITH COMPONENTS {..., requireExplicitPolicy PRESENT } |
   WITH COMPONENTS {..., inhibitPolicyMapping PRESENT } )

SkipCerts ::= INTEGER(0..MAX)
```

At least one of the requireExplicitPolicy and the inhibitPolicyMapping components shall be present.

If the requireExplicitPolicy component is present, and the certification path includes a public-key certificate issued by a nominated CA, it is necessary for all public-key certificates in the path to contain, in the certificate policies extension, an acceptable policy identifier. An acceptable policy identifier is the identifier of a certificate policy required by the relying party, the identifier of a policy which has been declared equivalent to one of these policies through policy mapping, or anyPolicy. The nominated CA is either the issuer CA of the public-key certificate containing this extension (if the value of requireExplicitPolicy is 0) or a CA which is the issuer of a subsequent public-key certificate in the certification path (as indicated by a non-zero value).

If the inhibitPolicyMapping component is present, it indicates that, in all public-key certificates starting from a nominated CA in the certification path until the end of the certification path, policy mapping is not permitted. The nominated CA is either the subject CA of the public-key certificate containing this extension (if the value of inhibitPolicyMapping is 0) or a CA which is the subject of a subsequent public-key certificate in the certification path (as indicated by a non-zero value).

A value of type **SkipCerts** indicates the number of public-key certificates in the certification path to skip before a constraint becomes effective.

This extension may, at the option of the issuing CA, be flagged either as critical or as non-critical. It is recommended that it be flagged as critical; otherwise, a relying party may not correctly interpret the stipulation of the issuing CA.

## 9.4.2.4 Inhibit any policy extension

This extension specifies a constraint that indicates **anyPolicy** is not considered an explicit match for other certificate policies for all non-self-issued public-key certificates in the certification path starting with a nominated CA. The nominated CA is either the subject CA of the CA certificate containing this extension (if the value of **inhibitAnyPolicy** is 0) or a CA which is the subject of a subsequent CA certificate in the certification path (as indicated by a non-zero value).

This extension may, at the option of the issuing CA, be flagged as either critical or as non-critical. It is recommended that it be flagged as critical, otherwise a relying party may not correctly interpret the stipulation of the issuing CA.

### 9.5 Basic CRL extensions

## 9.5.1 Requirements

The following requirements relate to CRLs:

- a) Relying parties need to be able to track all CRLs issued from a CRL issuer or CRL distribution point (see clause 9.6) and be able to detect a missing CRL in the sequence. CRL sequence numbers are therefore required.
- b) Some relying parties may wish to respond differently to a revocation, depending upon the reason for the revocation. There is therefore a requirement for a CRL entry to indicate the reason for the revocation.
- c) There is a requirement for an authority to be able to temporarily suspend validity of a public-key certificate and subsequently either revoke or reinstate it. Possible reasons for such an action include:
  - desire to reduce liability for erroneous revocation when a revocation request is unauthenticated and there is inadequate information to determine whether it is valid;
  - other business needs, such as temporarily disabling the public-key certificate of an entity pending an audit or investigation.
- d) A CRL contains, for each public-key revoked certificate, the date when the authority posted the revocation. Further information may be known as to when an actual or suspected key compromise occurred, and this information may be valuable to a relying party. The revocation date is insufficient to solve some disputes because, assuming the worst, all signatures issued during the validity period of the public-key certificate have to be considered invalid. However, it may be important for a user that a signed document be recognized as valid even though the key used to sign the message was compromised after the signature was produced. To assist in solving this problem, a CRL entry can include a second date which indicates when it was known or suspected that the private key was compromised.
- e) Relying parties need to be able to determine, from the CRL itself, additional information including the scope of public-key certificates covered by this list, the ordering of revocation notices, and which stream of CRLs the CRL number is unique within.
- f) Issuers need the ability dynamically to change the partitioning of CRLs and to refer relying parties to the new location for relevant CRLs if the partitioning changes.
- g) Delta CRLs may also be available that update a given base CRL. Relying parties need to be able to determine, from a given CRL, whether delta CRLs are available, where they are located and when the next delta CRL will be issued.
- h) In addition to CRLs publishing a notification that public-key certificates have been revoked, there is a requirement to publish a notification that public-key certificates will be revoked as of a specified date and time in the future.
- i) There is a requirement to provide more efficient ways to indicate in a CRL that a set of public-key certificates has been revoked.

### 9.5.2 CRL extensions

The following extensions are defined:

- a) CRL number;
- b) status referral;
- c) CRL stream identifier;
- d) ordered list:
- e) delta information;
- f) to be revoked;
- g) revoked group of certificates; and
- h) expired certificates on CRL.

#### 9.5.2.1 CRL number extension

This CRL extension conveys a monotonically increasing sequence number for each CRL issued by a given CRL issuer through a given CRL directory attribute (see clauses 13.2.4 to 13.2.7) or CRL distribution point. It allows a relying party to detect whether CRLs issued prior to the one being processed were also seen and processed. This extension is defined as follows:

NOTE - The extension defined here is relevant for both CRLs and ACRLs. Only CRL aspects are considered here. For ACRL aspects, see 17.2.2.8.

This extension shall always be flagged as non-critical.

#### 9.5.2.2 Status referral extension

This CRL extension is for use within the CRL structure as a means to convey information about revocation notices to relying parties. As such, it would be present in a CRL structure that itself contains no certificate revocation notices. A CRL structure containing this extension shall not be used by relying parties or relying parties as a source of revocation notices, but rather as a tool to ensure that the appropriate revocation information is used. Any CRL containing this extension shall not be used as the source for a relying party to check revocation status of any public-key certificate. Rather, a CRL containing this extension may be used by a relying party as an additional tool to locate the appropriate CRLs for checking revocation status.

This extension serves two primary functions:

- This extension provides a mechanism to publish a trusted "list of CRLs" including all the relevant information to aid relying parties in determining whether they have sufficient revocation information for their needs. For example, an authority may issue a new, authenticated CRL list periodically, typically with a relatively high reissue frequency (in comparison with other CRL reissue frequencies). The list might include a last-update time/date for every referenced CRL. A relying party, on obtaining this list, can quickly determine if cached copies of CRLs are still up-to-date. This may eliminate the unnecessary retrieval of CRLs. Furthermore, by using this mechanism, relying parties become aware of CRLs issued by the authority between its usual update cycles, thereby improving the timeliness of the CRL system.
- This extension also provides a mechanism to redirect a relying party from a preliminary location (e.g., one pointed to in a CRL distribution point extension, or the directory entry of the issuing authority) to a different location for revocation information. This feature enables authorities to modify the CRL partitioning scheme they use without impacting existing public-key certificates or relying parties. To achieve this, the authority would include each new location and the scope of the CRL that would be found at that location. The relying party would compare the public-key certificate of interest with the scope statements and follow the pointer to the appropriate new location for revocation information relevant to that public-key certificate it is validating.

The extension is itself extensible and in future other non-CRL based revocation schemes may also be referred to, using this extension.

```
statusReferrals EXTENSION ::= {
               StatusReferrals
 IDENTIFIED BY id-ce-statusReferrals }
StatusReferrals ::= SEQUENCE SIZE (1..MAX) OF StatusReferral
StatusReferral ::= CHOICE {
               [0] CRLReferral,
 cRLReferral
 otherReferral [1] INSTANCE OF OTHER-REFERRAL,
CRLReferral ::= SEQUENCE {
 issuer
               [0] GeneralName OPTIONAL,
 issuer
location
                 [1] GeneralName OPTIONAL,
 deltaRefInfo [2] DeltaRefInfo OPTIONAL,
 cRLScope
                      CRLScopeSyntax,
                 [3] GeneralizedTime OPTIONAL,
 lastUpdate
 lastChangedCRL [4] GeneralizedTime OPTIONAL,
```

```
PeltaRefInfo ::= SEQUENCE {
  deltaLocation GeneralName,
  lastDelta GeneralizedTime OPTIONAL,
  ... }
```

OTHER-REFERRAL ::= TYPE-IDENTIFIER

NOTE - The extension defined here is relevant for both CRLs and ACRLs. Only CRL aspects are considered here. For ACRL aspects, see 17.2.2.9.

The issuer component identifies the entity that signed the CRL; this defaults to the issuer name of the encompassing CRL.

The location component provides the location to which the referral is to be directed, and defaults to the same value as the issuer name.

The deltaRefInfo component provides an optional alternative location from which a dCRL may be obtained and an optional date of the previous delta.

The cRLScope component provides the scope of the CRL that will be found at the referenced location.

The lastUpdate component is the value of the thisUpdate component in the most recently issued referenced CRL.

The lastChangedCRL component is the value of the thisUpdate component in the most recently issued CRL that has changed content.

The OTHER-REFERRAL provides extensibility to enable other non-CRL based revocation schemes to be accommodated in future.

This extension shall always be flagged as critical to ensure that the CRL containing this extension is not inadvertently relied on by relying parties as the source of revocation status information about public-key certificates.

If this extension is present and is recognized by a relying party, that system shall not use the CRL as a source of revocation status information. The system should use either the information contained in this extension, or other means outside the scope of this Specification, to locate appropriate revocation status information.

If this extension is present but is not recognized by a relying party, that system shall not use the CRL as a source of revocation status information. The system should use other means, outside the scope of this Specification, to locate appropriate revocation information.

### 9.5.2.3 CRL stream identifier extension

The CRL stream identifier extension is used to identify the context within which the CRL number is unique.

NOTE - The extension defined here is relevant for both CRLs and ACRLs. Only CRL aspects are considered here. For ACRL aspects, see 17.2.2.10.

This extension shall always be flagged as non-critical.

Each value of this extension, per authority, shall be unique. The CRL stream identifier combined with a CRL number serve as a unique identifier for each CRL issued by any given authority, regardless of the type of CRL.

### 9.5.2.4 Ordered list extension

The ordered list extension indicates that the sequence of revoked public-key certificates in the **revokedCertificates** component of a CRL is in ascending order by either public-key certificate serial number or revocation date. This extension is defined as follows:

```
orderedList EXTENSION ::= {
   SYNTAX          OrderedListSyntax
   IDENTIFIED BY   id-ce-orderedList }

OrderedListSyntax ::= ENUMERATED {
   ascSerialNum (0),
   ascRevDate (1),
```

. . . }

NOTE - The extension defined here is relevant for both CRLs and ACRLs. Only CRL aspects are considered here. For ACRL aspects, see 17.2.2.11.

This extension shall always be flagged as non-critical.

- ascSerialNum indicates that the sequence of revoked public-key certificates in a CRL is in ascending order of public-key certificate serial number, based on the value of the serialNumber component of each entry in the list.
- ascRevDate indicates that the sequence of revoked public-key certificates in a CRL is in ascending order
  of revocation date, based on the value of the revocationDate component of each entry in the list.

If orderedList is not present, no information is provided as to the ordering, if any, of the list of revoked public-key certificates in the CRL.

#### 9.5.2.5 Delta Information extension

This CRL extension is for use in CRLs that are not dCRLs and is used to indicate to relying parties that dCRLs are also available for the CRL containing this extension. The extension provides the location at which the related dCRLs can be found and optionally the time at which the next dCRL is to be issued.

NOTE - The extension defined here is relevant for both CRLs and ACRLs. Only CRL aspects are considered here. For ACRL aspects, see 17.2.2.12.

This extension shall always be flagged as non-critical.

#### 9.5.2.6 To be revoked extension

This CRL extension allows for the notification that public-key certificates will be revoked as of a specified date and time in the future. The toberovked extension is used to specify the reason for the public-key certificate revocation, the date and time at which the public-key certificate will be revoked, and the group of public-key certificates to be revoked. Each list can contain a single public-key certificate serial number, a range of public-key certificate serial numbers or a named subtree.

```
toBeRevoked EXTENSION ::= {
 SYNTAX ToBeRevokedSyntax
 IDENTIFIED BY id-ce-toBeRevoked }
ToBeRevokedSyntax ::= SEQUENCE SIZE (1..MAX) OF ToBeRevokedGroup
ToBeRevokedGroup ::= SEQUENCE {
 certificateIssuer [0] GeneralName OPTIONAL,
 reasonInfo [1] ReasonInfo OPTIONAL,
 revocationTime
                       GeneralizedTime,
 certificateGroup
ReasonInfo ::= SEQUENCE {
 reasonCode
              CRLReason,
 holdInstructionCode HoldInstruction OPTIONAL,
CertificateGroup ::= CHOICE {
 serialNumbers [0] CertificateSerialNumbers,
 serialNumberRange [1] CertificateGroupNumberRange,
 nameSubtree
                  [2] GeneralName,
  ...}
CertificateGroupNumberRange ::= SEQUENCE {
 startingNumber [0] INTEGER,
 endingNumber [1] INTEGER,
 ...}
```

### CertificateSerialNumbers ::= SEQUENCE SIZE (1..MAX) OF CertificateSerialNumber

NOTE - The extension defined here is relevant for both CRLs and ACRLs. Only CRL aspects are considered here. For ACRL aspects, see 17.2.2.14

The certificateIssuer component, when present, identifies the CA that issued all the public-key certificates listed in this ToBeRevokedGroup. If certificateIssuer is omitted, it defaults to the CRL issuer name.

The reasonInfo component, when present, identifies the reason for the public-key certificate revocations. When present, this extension indicates that all public-key certificates identified in TobeRevokedGroup will be revoked for the reason indicated in this component. If reasonCode component contains the value certificateHold, the holdInstructionCode component may also be present. When present, the holdInstructionCode component indicates the action to be taken on encountering any of the public-key certificates identified in RevokedGroup. This action should only be taken, after the revocation time indicated in the revocationTime component has passed.

The revocationTime component indicates the date and time at which this group of public-key certificates will be revoked and should therefore be considered invalid. This date shall be later than the thisUpdate time of the CRL containing this extension. If revocationTime is before the nextUpdate time of the CRL containing this extension, the public-key certificates shall be considered revoked between the revocationTime and the nextUpdate time by a relying party using a CRL containing this extension. Otherwise, this is a notice that at specified time in the future these public-key certificates will be revoked. Once the revocation time has passed, either the CA has revoked the public-key certificate or not. If it has revoked the public-key certificate, future CRLs shall include this on the list of revoked public-key certificates, at least until the public-key certificate expires. If the CA has not revoked the public-key certificate, but still intends to revoke it in the future, it may include the public-key certificate in this extension on subsequent CRLs with a revised revocationTime. If the CA no longer intends to revoke the public-key certificate, it may be excluded from all subsequent CRLs and the public-key certificate shall not be considered revoked.

The certificateGroup component lists the set of public-key certificates to be revoked. This component identifies the public-key certificates issued by the CA identified in certificateIssuer to be revoked at the date/time identified in revocationTime. This set of public-key certificates is not further refined by any outside controls (e.g., issuingDistributionPoint).

The **serialNumbers** component, when present, shall hold the serial number(s) of the public-key certificate(s) issued by the identified issuing CA that will be revoked at the specified time.

The **serialNumberRange** component, when present, all public-key certificates in the range beginning with the starting serial number and ending with the ending serial number and issued by the identified issuing CA will be revoked at the specified time.

If the nameSubtree component is present, all public-key certificates with a subject name that is subordinate to the specified name and issued by the identified issuing CA will be revoked at the specified time. If the nameSubtree contains a distinguished name then all distinguished names associated with the subject of a public-key certificate (i.e., subject component and subjectAltNames extension) need to be considered. For other name forms, the subjectAltNames extension of public-key certificates need to be considered. If at least one of the names associated with the subject contained in the public-key certificate is within the subtree specified in nameSubtree, that public-key certificate will be revoked at the specified time. As with the nameConstraints extension, not all name forms are appropriate for subtree specification. Only those that have recognized subordination rules should be used in this extension.

This extension may, at the option of the CRL issuer, be flagged as critical or as non-critical. As the information provided in this extension applies to revocations, which will occur in the future, it is recommended that it be flagged as non-critical, reducing the risk of problems with interoperability and backward compatibility.

### 9.5.2.7 Revoked group of certificates extension

A set of public-key certificates that have been revoked can be published using the following CRL extension. Each list of public-key certificates to be revoked is associated with a specific public-key certificate issuing CA and revocation time. Each list can contain a range of public-key certificate serial numbers or a named subtree.

```
invalidityDate [2] GeneralizedTime OPTIONAL,
  revokedCertificateGroup [3] RevokedCertificateGroup,
   ... }

RevokedCertificateGroup ::= CHOICE {
  serialNumberRange NumberRange,
  nameSubtree GeneralName }
```

NOTE - The extension defined here is relevant for both CRLs and ACRLs. Only CRL aspects are considered here. For ACRL aspects, see 17.2.2.15.

The certificateIssuer component, when present, shall identify the CA that issued all the public-key certificates listed in this RevokedGroup. If certificateIssuer is omitted, it defaults to the CRL issuer name.

The reasonInfo component, when present, shall identify the reason for the public-key certificate revocations. When present, this component indicates that all public-key certificates identified in RevokedGroup component were revoked for the reason indicated in this component. If reasonCode contains the value certificateHold, the holdInstructionCode may also be present. When present, holdInstructionCode shall indicate the action to be taken on encountering any of the public-key certificates identified in RevokedGroup.

The invalidityDate component, when present, indicates the time from which all public-key certificates identified in RevokedGroup should be considered invalid. This date shall be earlier than the date contained in thisUpdate component of the CRL. If omitted, all public-key certificates identified in RevokedGroup should be considered invalid at least from the time indicated in the thisUpdate component of the CRL. If the status of the public-key certificate prior to the thisUpdate time is critical to a relying party (e.g., to determine whether a digital signature that was created prior to this CRL issuance occurred while the public-key certificate was still valid or after it had been revoked), additional revocation status checking techniques will be required to determine the actual date/time from which a given public-key certificate should be considered invalid.

The revokedCertificateGroup component shall list the set of public-key certificates that have been revoked. This component identifies the public-key certificates issued by the CA identified in certificateIssuer revoked under the specified conditions. This set of public-key certificates is not further refined by any outside controls (e.g., issuingDistributionPoint).

The **serialNumberRange**, when present, shall specify a specified range within which all public-key certificates containing serial numbers and which are issued by the identified issuing CA are applicable.

If nameSubtree is present, all public-key certificates with a subject name that is subordinate to the specified name and

issued by the identified issuing CA will be revoked at the specified time. If the nameSubtree contains a distinguished name then all distinguished names associated with the subject of a public-key certificate (i.e., subject component and subjectAltNames extension) need to be considered. For other name forms, the subjectAltNames extension of public-key certificates need to be considered. If at least one of the names associated with the subject, contained in the public-key certificate, is within the subtree specified in nameSubtree, that public-key certificate has been revoked. As with the nameConstraints extension, not all name forms are appropriate for subtree specification. Only those that have recognized subordination rules should be used in this extension.

This extension shall always be flagged as critical. Otherwise, a relying party may incorrectly assume that public-key certificates, identified as revoked within this extension, are not revoked. When this extension is present it may be the only indication of revoked public-key certificates in a CRL (i.e., the revokedCertificates may be empty) or it may list revoked public-key certificates that are in addition to those indicated in the revokedCertificates component of this CRL. A revoked public-key certificate shall not be listed both in the revokedCertificates component and in this extension.

## 9.5.2.8 Expired certificates on CRL extension

This CRL extension indicates that the CRL includes revocation notices for expired public-key certificates.

NOTE - The extension defined here is relevant for both CRLs and ACRLs. Only CRL aspects are considered here. For ACRL aspects, see 17.2.2.13.

This extension shall always be flagged as non-critical.

ExpiredCertsOnCRL ::= GeneralizedTime

The scope of a CRL containing this extension is extended to include the revocation status of revoked public-key certificates that expired after the date specified in **ExpiredCertsOnCRL** or at that date. The revocation status of a public-key certificate shall not be updated once the public-key certificate has expired.

### 9.5.3 CRL entry extension

The following extensions are defined:

- a) reason code;
- b) hold instruction code; and
- c) invalidity date.

#### 9.5.3.1 Reason code extension

This CRL entry extension identifies a reason for the public-key certificate revocation. The reason code may be used by applications to decide, based on local policy, how to react to posted revocations. This extension is defined as follows:

```
reasonCode EXTENSION ::= {
                 CRLReason
  SYNTAX
  IDENTIFIED BY id-ce-reasonCode }
CRLReason ::= ENUMERATED {
  unspecified
                        (0),
  kevCompromise
                        (1),
  cACompromise
                        (2),
  affiliationChanged
                        (3),
  superseded
                        (4),
  cessationOfOperation (5),
  certificateHold
                        (6),
                        (8),
  removeFromCRL
  privilegeWithdrawn
                        (9),
  aACompromise
                        (10),
  weakAlgorithmOrKey
                        (11) }
```

NOTE - The extension defined here is relevant for both CRLs and ACRLs entries. Only CRL entry aspects are considered here. For ACRL entry aspects, see 17.2.3.1.

The following reason code values indicate why a public-key certificate was revoked:

- unspecified can be used to revoke public-key certificates for reasons other than the specific codes.
- keyCompromise is used in revoking an end-entity public-key certificate; it indicates that it is known or suspected that the subject's private key, or other aspects of the subject validated in the public-key certificate, have been compromised.
- cACompromise is used in revoking a CA certificate; it indicates that it is known or suspected that the subject's private key, or other aspects of the subject validated in the CA certificate, have been compromised.
- affiliationChanged indicates that the subject's name or other information in the public-key certificate
  has been modified but there is no cause to suspect that the private key has been compromised.
- superseded indicates that the public-key certificate has been superseded but there is no cause to suspect
  that the private key has been compromised.
- cessationOfOperation indicates that the public-key certificate is no longer needed for the purpose for which it was issued but there is no cause to suspect that the private key has been compromised.
- privilegeWithdrawn indicates that a public-key certificate was revoked because a privilege contained within that public-key certificate has been withdrawn.
- **aACompromise** is only relevant for ACRL entries (see 17.2.3.1).
- weekAlgorithm indicates that the public-key certificate was revoked due to a weak cryptographic algorithm and/or key (e.g., due to short key length or unsafe key generation).

A public-key certificate may be placed on hold by issuing a CRL entry with a reason code of **certificateHold**. The public-key certificate hold notice may include an optional hold instruction code to convey additional information to relying parties (see clause 9.5.3.2). Once a hold has been issued, it may be handled in one of three ways:

 a) it may remain on the CRL with no further action, causing relying parties to consider the public-key certificate invalid during the hold period;

- b) it may be replaced by a (final) revocation for the same public-key certificate, in which case the reason shall be one of the standard reasons for revocation, the revocation date shall be the date the public-key certificate was placed on hold, and the optional hold instruction code extension shall not appear;
- c) it may be explicitly released and the entry removed from the CRL.

The **removeFromCRL** reason code is for use with delta CRLs (see clause 9.6) only and indicates that an existing CRL entry should now be removed owing to public-key certificate expiration or hold release. An entry with this reason code shall be used in delta CRLs for which the corresponding base CRL or any subsequent (delta or complete for scope) CRL contains an entry for the same public-key certificate with reason code **certificateHold**.

This extension shall always be flagged as non-critical.

#### 9.5.3.2 Hold instruction code extension

This CRL entry extension provides for the inclusion of a registered instruction identifier to indicate the action to be taken on encountering a held public-key certificate. It is applicable only in a CRL entry having a **certificateHold** reason code. This extension is defined as follows:

This extension shall be always flagged as non-critical. No hold instruction codes are defined in this Specification.

NOTE 1 – The extension defined here is relevant for both CRLs and ACRLs entries. Only CRL entry aspects are considered here. For ACRL entry aspects (see 17.2.3.2).

NOTE 2 - Examples of hold instructions might be "please communicate with the CA" or "repossess the user's token".

### 9.5.3.3 Invalidity date extension

This CRL entry extension indicates the date at which it is known or suspected that the private key was compromised or that the public-key certificate should otherwise be considered invalid. This date may be earlier than the revocation date in the CRL entry, which is the date at which the authority processed the revocation. This extension is defined as follows:

```
invalidityDate EXTENSION ::= {
   SYNTAX          GeneralizedTime
   IDENTIFIED BY id-ce-invalidityDate }
```

This extension shall always be flagged as non-critical.

NOTE 1 – The date in this extension is not, by itself, sufficient for non-repudiation purposes. For example, this date may be a date advised by the private key holder, and it is possible for such a person fraudulently to claim that a key was compromised sometime in the past, in order to repudiate a validly generated signature.

NOTE 2 – When a revocation is first posted by an authority in a CRL, the invalidity date may precede the date of issue of earlier CRLs. The revocation date should not precede the date of issue of earlier CRLs.

## 9.6 CRL distribution points and delta CRL extensions

## 9.6.1 Requirements

As it is possible for revocation lists to become large and unwieldy, the ability to represent partial CRLs is required. Different solutions are needed for two different types of implementations that process CRLs.

The first type of implementation is in individual workstations, possibly in an attached cryptographic token. These implementations are likely to have limited, if any, trusted storage capacity. Therefore the entire CRL would need to be examined to determine if it is valid, and then to see if the public-key certificate is valid. This processing could be lengthy if the CRL is long. Partitioning of CRLs is required to eliminate this problem for these implementations.

The second type of implementation is on high performance servers where a large volume of messages is processed, e.g., a transaction processing server. In this environment, CRLs are typically processed as a background task where, after the CRL is validated, the contents of the CRL are stored locally in a representation which expedites their examination, e.g., one bit for each public-key certificate indicating if it has been revoked. This representation is held in trusted storage. This type of server will typically require up-to-date CRLs for a large number of CAs. Since it already has a list of previously revoked public-key certificates, it only needs to retrieve a list of newly revoked public-key certificates. This list, called a dCRL, will be smaller and require fewer resources to retrieve and process than a complete CRL.

The following requirements therefore relate to CRL distribution points and dCRLs:

- a) In order to control CRL sizes, it needs to be possible to assign subsets of the set of all public-key certificates issued by one CA to different CRLs. This can be achieved by associating every public-key certificate with a CRL distribution point which is either:
  - a directory entry whose CRL attribute will contain a revocation entry for that public-key certificate, if it has been revoked; or
  - a location such as an electronic mail address or Internet uniform resource identifier from which the applicable CRL can be obtained.
- b) For performance reasons, it is desirable to reduce the number of CRLs that need to be checked when validating multiple public-key certificates, e.g., a certification path. This can be achieved by having one CRL issuer sign and issue CRLs containing revocations from multiple CAs.
- c) There is a requirement for separate CRLs covering revoked CA certificates and revoked end-entity public-key certificates. This facilitates the processing of certification paths as the CRL for revoked CA certificates can be expected to be very short (usually empty). The certificateRevocationList, the eepkCertificateRevocationList and the authorityRevocationList attribute types have been specified for this purpose. However, for this separation to be secure, it is necessary to have an indicator in a CRL identifying which list it is. Otherwise, illegitimate substitution of one list for the other cannot be detected.
- d) Provision is needed for a different CRL to exist for potential compromise situations (when there is a significant risk of private key misuse) than that including all routine binding terminations (when there is no significant risk of private key misuse).
- e) Provision is also needed for partial CRLs (known as dCRLs) which only contain entries for public-key certificates that have been revoked since the issuance of a base CRL.
- f) For dCRLs, provision is needed to indicate the date/time after which this list contains updates.
- g) There is a requirement to indicate within a public-key certificate, where to find the freshest CRL (e.g., the most recent dCRL).

## 9.6.2 CRL distribution point and delta CRL extensions

The following extensions are defined:

- a) CRL distribution points;
- b) issuing distribution point;
- c) certificate issuer;
- d) delta CRL indicator;
- e) base update time; and
- f) freshest CRL.

CRL distribution points and freshest CRL shall be used only as a public-key certificate extension. Issuing distribution point, delta CRL indicator and base update shall be used only as CRL extensions. Certificate issuer shall be used only as a CRL entry extension.

### 9.6.2.1 CRL distribution points extension

The CRL distribution points extension shall be used only as a public-key certificate extension and may be used in CA certificates and in end-entity public-key certificates. This extension identifies the CRL distribution point or points to which a relying party should refer to ascertain if a public-key certificate has been revoked. A relying party can obtain a CRL from an applicable distribution point or it may be able to obtain a current complete CRL from the CA directory entry.

This extension is defined as follows:

```
[2] GeneralNames OPTIONAL,
  cRLIssuer
  ...}
DistributionPointName ::= CHOICE {
                            [0] GeneralNames.
  full Name
  nameRelativeToCRLIssuer
                            [1] RelativeDistinguishedName,
  ...}
ReasonFlags ::= BIT STRING {
  unused
                         (1),
  keyCompromise
  cACompromise
                         (2),
  affiliationChanged
                         (3),
  superseded
                         (4),
  cessationOfOperation
                         (5),
  certificateHold
                         (6),
  privilegeWithdrawn
                         (7),
  aACompromise
                         (8),
  weakAlgorithmOrKey
                         (9) }
```

NOTE 1 - The extension defined here is relevant for both CRLs and ACRLs). Only CRL aspects are considered here. For ACRL aspects, see 17.2.2.1.

The distributionPoint component, when present, shall identify the location from which the relevant CRL can be obtained. If this component is absent, the distribution point name defaults to the CRL issuer name. This component has the following two alternatives:

- When the fullName alternative is used or when the default applies, the distribution point name may have multiple name forms. The same name, in at least one of its name forms, shall be present in the distributionPoint component of the issuingDistributionPoint extension of the CRL. A relying party is not required to be able to process all name forms. It may use a distribution point provided at least one name form can be processed. If no name forms for a distribution point can be processed, a relying party can still use the public-key certificate provided requisite revocation information can be obtained from another source, e.g., another distribution point or the authority's directory entry.
- The nameRelativeToCRLIssuer alternative can be used only if the CRL distribution point is assigned a distinguished name that is directly subordinate to the distinguished name of the CRL issuer. In this case, the nameRelativeToCRLIssuer component conveys the relative distinguished name with respect to the CRL issuer distinguished name.

The **reasons** component, when present, shall indicate the revocation reasons covered by this CRL. If the **reasons** component is absent, the corresponding CRL distribution point distributes a CRL which will contain an entry for this public-key certificate if this public-key certificate has been revoked, regardless of revocation reason. Otherwise, the **reasons** component indicates which revocation reasons are covered by the corresponding CRL distribution point.

NOTE 2 – While this components allows for shorter CRLs, it has the side-effect that a relying party has to search multiple CRLs to ensure that a particular public-key certificate has not been revoked. This possibility for segmenting CRLs should be used with caution.

The **cRLIssuer** component, when present, shall identify the authority that issued and signed the CRL. If this component is absent, the CRL issuer name defaults to the public-key certificate issuer name.

This extension may, at the option of the CA, be either flagged as critical or as non-critical. In the interests of interoperability, it is recommended that it be flagged as non-critical.

If this extension is flagged as critical, then a relying party shall not use the public-key certificate without first retrieving and checking a CRL from one of the nominated distribution points covering the reason codes of interest. Where the distribution points are used to distribute CRL information for all revocation reason codes and for all public-key certificates issued by the CA include this extension as a critical extension, the CA is not required to also publish a full CRL at the CA entry.

If this extension is flagged as non-critical and a relying party does not recognize the extension type, then that relying party should only consider the public-key certificate valid if:

- it can acquire and check a complete CRL from the authority (that the latter CRL is complete is indicated by the absence of an issuing distribution point extension in the CRL);
- revocation checking is not required under local policy; or
- revocation checking is accomplished by other means.

NOTE 3 – It is possible to have CRLs issued by more than one CRL issuer for the one public-key certificate. Coordination of these CRL issuers and the issuing authority is an aspect of authority policy.

NOTE 4 – The meaning of each reason code is as defined in the Reason Code extension in clause 9.5.3.1.

## 9.6.2.2 Issuing distribution point extension

This CRL extension identifies the CRL distribution point for public-key certificates for this particular CRL, and indicates if the CRL is indirect, or if it is limited to covering only a subset of the revocation information. If using only partitioned CRLs, the full set of partitioned CRLs shall cover the complete set of public-key certificates whose revocation status will be reported using the CRL mechanism. Thus, the complete set of partitioned CRLs shall be equivalent to a full CRL for the same set of public-key certificates, if the CRL issuer was not using partitioned CRLs. The limitation may be based on a subset of the public-key certificate population or on a subset of revocation reasons. The CRL is signed by the CRL issuer's private key. For a CRL distributed via a directory, the CRL is stored in the entry of the CRL distribution point, which may not be the directory entry of the CRL issuer. If the <code>issuingDistributionPoint</code> extension and the <code>crlscope</code> extension (deprecated) are both absent, the CRL shall contain entries for all revoked, unexpired public-key certificates.

After a public-key certificate appears on a CRL, it may be deleted from a subsequent CRL after the public-key certificate's expiry. This extension is defined as follows:

```
issuingDistributionPoint EXTENSION ::= {
 SYNTAX
                 IssuingDistPointSyntax
  IDENTIFIED BY id-ce-issuingDistributionPoint }
IssuingDistPointSyntax ::= SEQUENCE {
  -- If onlyContainsUserPublicKeyCerts and onlyContainsCACerts are both FALSE,
  -- the CRL covers both certificate types
                                  [0] DistributionPointName OPTIONAL,
 distributionPoint
 onlyContainsUserPublicKeyCerts [1]
                                       BOOLEAN DEFAULT FALSE,
  onlyContainsCACerts
                                  [2]
                                       BOOLEAN DEFAULT FALSE,
                                  [3]
                                       ReasonFlags OPTIONAL,
 onlySomeReasons
                                  [4]
                                       BOOLEAN DEFAULT FALSE,
  indirectCRL
 onlyContainsAttributeCerts
                                  [5]
                                       BOOLEAN OPTIONAL, -- Use is strongly deprecated
  ... }
```

The distributionPoint component contains the name of the distribution point in one or more name forms. If onlyContainsUserPublicKeyCerts is TRUE, the CRL only contains revocations for end-entity public-key certificates. If onlyContainsCACerts is TRUE, the CRL only contains revocations for CA certificates. If onlyContainsUserPublicKeyCerts and onlyContainsCACerts are both FALSE, the CRL contains revocations for both end-entity public-key certificates and CA certificates. A CRL shall not contain this extension where both onlyContainsUserPublicKeyCerts and onlyContainsCACerts are set to TRUE. If onlySomeReasons is present, the CRL only contains revocations of public-key certificates for the identified reason or reasons; otherwise, the CRL contains revocations for all reasons. If indirectCRL is TRUE, then the CRL may contain revocation notifications for public-key certificates issued by CAs that have a name different from the name of the issuer of the CRL. The particular CA responsible for each entry is as indicated by the certificateIssuer CRL entry extension in that entry or in accordance with the defaulting rules described in clause 9.6.2.3. Consequently, a relying party that is capable of processing a CRL in which indirectCRL is set to TRUE shall also be capable of processing the certificateIssuer CRL entry extension. In such a CRL, it is the responsibility of the CRL issuer to ensure that the CRL is complete in that it contains all revocation entries, consistent with onlyContainsUserPublicKeyCerts, onlyContainsCACerts, and onlySomeReasons indicators, from all authorities that identify this CRL issuer in their public-key certificates.

If onlyContainsAttributeCerts is TRUE, the CRL only contains revocations for attribute certificates. This component is deprecated and should not be included. Instead, the aAissuingDistributionPoint extension should be used.

NOTE 1 – This component was introduced into the Rec. ITU-T X.509 (2000) | ISO/IEC 9594-8:2001 edition of this Specification and removed again in the subsequent edition. Each of these two actions has caused compatibility problems. This component has been re-introduced into the Rec. ITU-T X.509 (2008) | ISO/IEC 9594-8:2008 edition in a way to remove any compatibility issues.

If CRLs are partitioned by reason code, and the reason code changes for a revoked public-key certificate (causing the public-key certificate to move from one CRL stream to another), it is necessary to continue to include the public-key certificate on the CRL stream for the old revocation reason until the **nextUpdate** times of all CRLs, that do not list the public-key certificate, on the CRL stream for the new reason code have been reached.

If the CRL contains an issuingDistributionPoint extension with the distributionPoint component present, at least one name for the distribution point in the public-key certificate (e.g., cRLDistributionPoints, freshestCRL, issuer) shall match a name for the distribution point in the CRL. Also, it may be the case that only the nameRelativeToCRLIssuer component is present. In that case, a name comparison would be done on the full distinguished name, constructed by appending the value of the nameRelativeToCRLIssuer to the distinguished name

found in the <code>issuer</code> component of the CRL. If the names being compared are distinguished names (as opposed to names of other forms within the <code>GeneralNames</code> construct), the <code>distinguishedNameMatch</code> matching rule is used to compare the two DNs for equality.

For CRLs distributed via a directory, the following rules apply. If the CRL is a dCRL it shall be distributed via the deltaRevocationList attribute of the associated distribution point or, if no distribution point is identified, via the deltaRevocationList attribute of the CRL issuer entry, regardless of the settings for public-key certificate types covered by the CRL. Unless the CRL is a dCRL:

- a CRL which has onlyContainsCACerts set to TRUE and does not contain an aAissuingDistributionPoint extension shall be distributed via the authorityRevocationList attribute of the associated distribution point or, if no distribution point is identified, via the authorityRevocationList attribute of the CRL issuer entry;
- a CRL which has onlyContainsCACerts set to TRUE and contains an aAissuingDistributionPoint extension with containsUserAttributeCerts set to FALSE shall be distributed via the authorityRevocationList attribute of the associated distribution point or, if no distribution point is identified, via the authorityRevocationList attribute of the CRL issuer entry;
- a CRL which has only onlyContainsCACerts set to FALSE shall be distributed via the
  certificateRevocationList attribute of the associated distribution point or, if no distribution point
  is identified, via the certificateRevocationList attribute of the CRL issuer entry.

This extension shall always be flagged as critical. A relying party that does not understand this extension cannot assume that the CRL contains a complete list of revoked public-key certificates of the identified CA. CRLs not containing critical extensions shall contain all current CRL entries for the issuing authority, including entries for all revoked end-entity certificates and authority certificates.

NOTE 2 – The means by which revocation information is communicated by CAs to CRL issuers is beyond the scope of this Specification.

If an authority publishes a CRL with onlyContainsUserPublicKeyCerts or onlyContainsCACerts set to TRUE, then the authority shall ensure that all CA certificates covered by this CRL contain the basicConstraints extension.

#### 9.6.2.3 Certificate issuer extension

This CRL entry extension identifies the CA associated with an entry in an indirect CRL, i.e., a CRL that has the indirectCRL indicator set in its issuing distribution point extension. If this extension is not present on the first entry in an indirect CRL, the CA defaults to the CRL issuer. On subsequent entries in an indirect CRL, if this extension is not present, the CA for the entry is the same as that for the preceding entry.

This extension is defined as follows:

```
certificateIssuer EXTENSION ::= {
   SYNTAX          GeneralNames
   IDENTIFIED BY id-ce-certificateIssuer }
```

This extension shall always be flagged as critical. If an implementation ignores this extension, it cannot correctly pair CRL entries to CAs.

NOTE – This extension may also be included in ACRL entries as specified in clause 17.2.2.3.

#### 9.6.2.4 Delta CRL indicator extension

The delta CRL indicator extension identifies a CRL as being a delta CRL (dCRL) that provides updates to a referenced base CRL. The referenced base CRL is a CRL that was explicitly issued as a CRL that is complete for a given scope. The CRL containing the delta CRL indicator extension contains updates to the public-key certificate revocation status for that same scope. This scope does not necessarily include all revocation reasons or all public-key certificates issued by a CA, especially in the case where the CRL is a CRL distribution point. However, the combination of a CRL containing the delta CRL indicator extension plus the CRL referenced in the <code>BaseCRLNumber</code> component of this extension is equivalent to a full CRL, for the applicable scope, at the time of publication of the dCRL.

This extension is defined as follows:

The value of type **BaseCRLNumber** identifies the CRL number of the base CRL that was used as the foundation in the generation of this dCRL. The referenced CRL shall be a CRL that is complete for the applicable scope.

This extension shall always be flagged as critical. A relying party that does not understand the use of dCRLs should not use a CRL containing this extension, as the CRL may not be as complete as the user expects.

NOTE – This extension may also be included in dACRL entries as specified in clause 17.2.2.4.

#### 9.6.2.5 Base update time extension

The base update extension is for use in dCRLs and is used to identify the date/time after which this delta provides updates to the revocation status. This extension should only be used in dCRLs that contain the deltaCRLIndicator extension. A dCRL that instead contains the crlscope extension (deprecated) does not require this extension as the baseThisUpdate component of the crlscope extension can be used for the same purpose.

This extension shall always be flagged as non-critical.

NOTE – This extension may also be included in dACRL as specified in clause 17.2.2.5.

#### 9.6.2.6 Freshest CRL extension

The freshest CRL extension may be used as either a public-key certificate or CRL extension. Within public-key certificates, this extension may be used in CA certificates, as well as end-entity public-key certificates. This extension identifies the CRL to which a relying party should refer to obtain the freshest revocation information (e.g., latest dCRL). This extension is defined as follows:

The CRLDistPointsSyntax data type is as defined in the CRL distribution points extension in clause 9.6.2.1.

This extension may, at the option of the CA, be either be flagged as critical or as non-critical. If the freshest CRL extension is flagged as critical, a relying party shall not use the public-key certificate without first retrieving and checking the freshest CRL. If the extension is flagged as non-critical, the relying party may use local means to determine whether the freshest CRL is required to be checked.

NOTE - This extension may also be included in attribute certificates and ACRLs as specified in clause 17.2.2.6.

## 9.7 Authorization and validation list extensions

#### 9.7.1 Introduction

There is a need to provide capabilities for an authorizer to impose specifications on how a relying party shall act in its communication with different entities. The following extension is defined for that purpose:

a) protocol restrictions extension.

### 9.7.2 Protocol restrictions extensions

The protRestrict extension may be added to an AVL entry to restrict the protocols that the AVL entity holding the AVL uses in its communication with the entity represented by the AVL entry.

A value of the **ProtRestriction** data type shall hold one or more object identifiers identifying communications protocols. When a peer entity attempts to establish a communication with an AVL entity having an AVL with this restriction using a protocol not reflected by a listed object identifier, the communications shall be rejected.

## 9.8 Alternative cryptographic algorithms and digital signature extensions

#### 9.8.1 Introduction

There is a need to provide capabilities for easy migration within a PKI from one set of cryptographic algorithms to another more suitable set of cryptographic algorithms. The following cryptographic algorithm and digital signature extensions are defined for that purpose:

- a) subject alternative public key information extension;
- b) alternative digital signature algorithm extension; and
- c) alternative signature value extension.

These extensions may be included in both CA certificates and end-entity public-key certificates. Alternative digital signature algorithm extension and alternative signature value extension may also be used as CRL and AVL extensions.

## 9.8.2 Subject alternative public key information extension

This public-key certificate extension, when present, shall contain the subject's alternative public key information

The SubjectAltPublicKeyInfo data type has the following components:

- the algorithm subcomponent, which shall hold the algorithm that this public key is an instance of; and
- the subjectAltPublicKey subcomponent, which shall hold the alternative public key.

This extension may be flagged as critical or as non-critical.

NOTE – It is recommended that it be flagged as non-critical. Flagging it as critical would require relying parties to understand this extension and the alternative public-key algorithm.

### 9.8.3 Alternative signature algorithm extension

This extension may be used as a public-key certificate extension, a CRL extension or an AVL extension. It shall contain the algorithm identifier for the alternative digital signature algorithm used by the signer when creating an alternative digital signature and by the relying party when validating the alternative digital signature.

When the altSignatureAlgorithm extension is included in a particular value that is an instance of a data type that supports extensions, the altSignatureValue extension shall also be included.

```
NOTE 1 — By having a separate altSignatureAlgorithm extension, instead of having it combined with the altSignatureValue extension, the alternative digital signature algorithm is protected by the alternative signature.
```

This extension may be flagged either as critical or as non-critical.

NOTE 2 – It is recommended that it be flagged as non-critical. Flagging it as critical would require all relying parties to understand the extension and the alternative public-key algorithms.

## 9.8.4 Alternative signature value

This extensionmay be used as a public-key certificate extension, a CRL extension or an AVL extension.

This alternative signature shall be created by the issuer using its alternative private key, and it shall be verified using the alternative public key of the issuer.

```
altSignatureValue EXTENSION ::= {
   SYNTAX AltSignatureValue
   IDENTIFIED BY id-ce-altSignatureValue }

AltSignatureValue ::= BIT STRING
```

This extension can only be created by a signer holding a multiple cryptographic algorithms public-key certificate. When creating the alternative digital signature on an issued public-key certificate or CRL, the signer shall use its alternative private key.

The procedures for creating and validating alternative digital signatures are specified in:

- clause 7.2.2 for public-key certificates;
- clause 7.10.3 for CRLs: and
- clause 11.4 for AVLs.

# 10 Delta CRL relationship to base

A dCRL includes a **deltaCRLIndicator** extension (or a deprecated **crlScope** extension) to indicate the base revocation information that is being updated with this dCRL.

If the **deltaCRLIndicator** is present in a dCRL, the base revocation information that is being updated is the base CRL referenced in that extension. The base CRL referenced by a **deltaCRLIndicator** extension shall be a CRL that is issued as complete for its scope (i.e., it is not itself a dCRL).

If the deprecated <code>crlScope</code> extension is present and contains the <code>baseRevocationInfo</code> component to reference the base revocation information that is being updated, this is a reference to a particular point in time from which this dCRL provides updates. The <code>baseRevocationInfo</code> component references a CRL that may or may not have been issued as one that is complete for that scope (i.e., the referenced CRL may only have been issued as a dCRL). However, the dCRL containing the <code>baseRevocationInfo</code> component updates the revocation information that is complete for the scope of the referenced CRL at the time that the referenced CRL was issued. The relying party may apply the dCRL to a CRL that is complete for the given scope and that was issued at the same time as or after the CRL referenced in the dCRL containing the <code>baseRevocationInfo</code> component was issued.

Because of the potential for conflicting information, a CRL shall not contain both the **deltaCRLIndicator** extension and a **crlScope** extension with the **baseRevocationInfo** component. A CRL may contain both the **deltaCRLIndicator** extension and **crlScope** extension only if the **baseRevocationInfo** component is not present in the **crlScope** extension.

A dCRL may also be an indirect CRL in that it may contain updated revocation information related to base CRLs issued by one or more than one CAs (see clause 7.12).

Application of a dCRL to the referenced base revocation information shall accurately reflect the current status of revocation.

- A public-key certificate's revocation notice, with revocation reason certificateHold, may appear on either a dCRL or a CRL that is complete for a given scope. This reason code is intended to indicate a temporary revocation of the public-key certificate pending a further decision on whether to permanently revoke the public-key certificate or reinstate it as one that is not revoked.
  - a) If a public-key certificate was listed as revoked with revocation reason certificateHold on a CRL (either a dCRL or a CRL that is complete for a given scope), whose crlnumber is n, and the hold is subsequently released, the public-key certificate shall be included in all dCRLs issued after the hold is released where the crlnumber of the referenced base CRL is less than or equal to n. Depending on the extension used to indicate that this CRL is a dCRL, the CRL number of a referenced base CRL is either the value of the BaseCrlnumber data type of the deltaCrlindicator extension or the crlnumber element of the BaseRevocationInfo data type of the crlscope extension. The public-key certificate shall be listed with revocation reason removeFromCrl unless the public-key certificate is subsequently revoked again for one of the revocation reasons covered by the dCRL, in which case the public-key certificate shall be listed with the revocation reason appropriate for the subsequent revocation.
  - b) If the certificate was not removed from hold, but was permanently revoked, then it shall be listed on all subsequent dCRLs where the crlnumber of the referenced base CRL is less than the crlnumber of the CRL (either a dCRL or a CRL that is complete for the given scope) on which the permanent revocation notice first appeared. Depending on the extension used to indicate that this CRL is a dCRL, the CRL number of a referenced base CRL is either the value of the BaseCrlnumber data type of the deltaCrlindicator extension or the crlnumber element of the BaseRevocationInfo data type of the crlscope extension.
- A public-key certificate's revocation notice may first appear on dCRL and it is possible that the public-key certificate's validity period might expire before the next CRL that is complete for the applicable scope is

issued. In this situation, that revocation notice shall be included in all subsequent dCRLs until that revocation notice is included on at least one issued CRL that is complete for the scope of that public-key certificate.

A CRL that is complete for a given scope, at the current time, can be constructed locally in either of the following ways:

- by retrieving the current dCRL for that scope, and combining it with an issued CRL that is complete for
  that scope and that has a crlnumber greater than or equal to the crlnumber of the base CRL referenced
  in the dCRL; or
- by retrieving the current dCRL for that scope and combining it with a locally constructed CRL that is complete for that scope and that was constructed with a dCRL that has a crlnumber greater than or equal to the crlnumber of the base CRL referenced in the current dCRL.

## 11 Authorization and validation lists

## 11.1 Authorization and validation list concept

An authorization and validation list (AVL) is a list providing authorization and validation information to a relying party, called an AVL entity. Such an AVL entity may also act as an end entity been equipped with an end-entity public-key certificate. An AVL provides information to an AVL entity about potential communications partner and possible restrictions on how and what to communicate with such partners.

In some environments, entities may have a requirement only to communicate with a few selected entities and may not accept PDUs from any other entity. Validation may be optimized in such environments by use of AVLs. If a PDU is received from an entity not represented in the AVL or the constraints on the communication are violated, the PDU may be discarded, subject to local policies. An AVL is created, maintained and signed by an entity called the authorizer, which is an outside entity to which responsibility for all or part of public-key certificate validation has been outsourced. An authorizer is typically closely related to the AVL entities it serves, e.g., being part of the same organization. It may then act as a trust anchor for the AVL entities it serves. These AVL entities may hold trust anchor information of the authorizer. For some AVL entities, this may be the only trust anchor information needed.

Three scenarios are recognized here:

- a) An AVL is placed in an AVL entity with no or minor constraints allowing the AVL entity to perform much of the validation on its own. In this case, the AVL is mainly used to restrict communications to selected entities and possibly to put restriction on such communications. An AVL may in this scenario have information representing each public-key certificates allocated to potential communication partners and/or it may have information representing a group of communication partners having the same distinguished naming prefix.
- b) An AVL is placed in an AVL entity that is constrained with respect to processing power, storage, communications capabilities and/or response time to a degree where it cannot afford to go to a third party when doing validation, meaning that the entity locally needs to have sufficient updated information available to do the validation. In this scenario, the authorizer is using a subscription service to get revocation information from relevant CAs and updates the AVLs at AVL entities as required.
- c) An AVL entity may not have continuously online access to revocation information, such as OCSP, and at the same time not be able to hold long CRLs. In this case, it is also relevant to have reasonable updated validation information available locally. Also in this scenario, the authorizer is using a subscription service to get revocation information from relevant CAs and updates the AVLs at AVL entities as required when communication is possible.
- d) A relying party, not being an AVL entity, may not have one continuously online access to revocation information. Such a relying party does not use the service of an authorizer, but uses the same subscription type as an authorizer to keep status information about a set public-key certificates for potential communication partners.

### 11.2 The authorizer

The behaviour of the authorizer is dependent on whether it maintains AVLs for AVL entities in a non-constrained environment or for AVL entities in a constrained environment.

If the AVL is to be placed in a non-constrained AVL entity, the AVL shall only contain rather stable information not affected by state changes of associated public-key certificates.

If the AVL is to be placed in a constrained AVL entity, the authorizer shall locally maintain a list of complete certification paths required for each of the peer entities with which the AVL entity communicates. The authorizer shall continuously ensure that the certification paths validate positively. This included checking for restrictions and expired or revoked public-key certificates. When a certification path can no longer validate positively, affected AVLs may be renewed at affected AVL entities. It is a local policy as to whether or when such an update occurs.

NOTE – An invalid certification path may cause critical entities to be put out of operation. It is outside the scope of this Specification to provide recommendations as to how or when a certification path is failing to a degree where an affected AVL entity should stop communication with some other entity.

# 11.3 Authorization and validation list syntax

The Certavl ASN.1 data type specifies the syntax of an AVL.

```
CertAVL ::= SIGNED {TBSCertAVL}
TBSCertAVL ::= SEQUENCE {
  version
                            IMPLICIT Version DEFAULT v1,
  serialNumber
                            AvlSerialNumber OPTIONAL,
  signature
                            AlgorithmIdentifier {{SupportedAlgorithms}},
  issuer
                            Name,
                            BOOLEAN.
  constrained
  entries
                            SEQUENCE (SIZE (1..MAX)) OF SEQUENCE {
   idType
                              CHOICE {
                           [0] PKCertIdentifier,
     certIdentifier
     entityGroup
                                DistinguishedName, -- only for constrained = FALSE
      ... },
                        [1] IMPLICIT Extensions OPTIONAL,
   entryExtensions
    ... },
  avlExtensions
                            Extensions OPTIONAL }
AvlSerialNumber ::= INTEGER (0..MAX)
PKCertIdentifier ::= CHOICE {
  issuerSerialNumber
                            IssuerSerialNumber.
  fingerprintPKC
                       [0] IMPLICIT FINGERPRINT {Certificate},
  fingerprintPK
                      [1] IMPLICIT FINGERPRINT {PublicKey},
IssuerSerialNumber ::= SEQUENCE {
          Name,
  issuer
  serialNumber CertificateSerialNumber,
```

When generating a digital signature using the **SIGNED** parameterized data type, only one digital signature shall be generated, i.e., the **altAlgorithmIdentifier** and the **altSignature** components shall be absent.

The TBSCertAVL components are specified in the following.

The version component shall hold the version of the AVL. This component shall either be absent or have the value v1.

The **serialNumber** component, when present, shall contain a serial number that is unique for a specific authorizer within the AVL entity where the AVL is placed. This component shall be present if the authorizer places more than one AVL in a particular AVL entity. It should be present if the authorizer intends to add additional AVLs in the future. Otherwise, it is optional.

NOTE 1-Multiple authorizers may in principle each place multiple AVLs in a particular AVL entity. This capability is included to cope with more complex environments and should be used with great care. In a typical environment, only a single AVL from a single authorizer will be place in a particular AVL entity.

The signature component shall contain the algorithm identifier for the digital signature algorithm used by the authorizer when signing the AVL. This component shall have the same value as used in the algorithmIdentifier component of the SIGNATURE data type when signing the AVL.

NOTE 2 - By including this component, the digital signature algorithm is protected by the signature on the AVL.

The **issuer** component shall be the distinguished name of the authorizer issuing the AVL. It shall be the same name as the subject name of the public-key certificate used for evaluating the signature on the AVL.

The **constrained** component shall take the value **TRUE** if the AVL is to be placed in a constrained AVL entity, and it shall take the value **FALSE** if the AVL is to be placed in a non-constrained AVL entity.

The **entries** component shall consist of a number of elements each representing an AVL entry. Each element shall have the following components:

- a) The idType component has the following two alternatives:
  - The certIdentifier alternative shall hold an identifier of the public-key certificate represented by this element. This alternative shall always be taken if the constrained component takes the value TRUE. It has the following three alternatives:
    - i) the **issuerSerialnumber** alternative, which is a sequence of the distinguished name of the public-key certificate issuer and the public-key certificate serial number;
    - ii) the fingerprintPKC alternative, which is a fingerprint of the public-key certificate; or
    - iii) the fingerprintPK alternative, which is a fingerprint of the public key within the public-key certificate.
  - The entityGroup alternative shall be taken when the entry represents an entity group with which the entity may accept communications. An entity group is characterized by having a distinguished name prefix in common within the name of the subject component for public-key certificates issued to the members of the group. This alternative shall not be taken if the constrained component takes the value TRUE.
- b) The **entryExtensions** component, when present, shall contain one or more AVL entry extensions. One use of entry extensions is to impose restrictions on what type of communications the relying party may have with the entity in question.

The avlExtensions component, when present, shall contain one or more AVL extensions.

## 11.4 Multiple cryptographic algorithms for authorization and validation list

It is possible for an AVL to hold:

- an alternative digital signature algorithm to be used instead of the algorithm specified in the signature component; and
- an alternative digital signature to be checked instead of the native digital signature.

Such alternative specifications are provided as AVL extensions.

An AVL that includes the multiple cryptographic algorithm extensions shall have an alternative digital signature algorithm value in the altSignatureAlgorithm extension (see clause 9.8.3) and an alternative digital signature value in the altSignatureValue extension (see clause 9.8.4).

An authorizer generating an AVL with the alternative cryptographic algorithms and alternative digital signature shall:

- when generating the value in the altSignatureValue extension, exclude the signature component
  and the altSignatureValue extension from the AVL and generate the digital signature over the
  remaining DER encoded AVL using the algorithm specified in the altSignatureAlgorithm extension;
  and
- when generating the value in the **signature** component, the **altSignatureAlgorithm** and the **altSignatureValue** extensions shall be included in the DER encoding of the AVL.

An AVL entity that has not migrated to support alternative cryptographic algorithms and alternative digital signatures shall verify the native digital signature. The altSignatureAlgorithm and altSignatureValue extensions shall then be included in the DER encoding of the AVL.

An AVL entity that has migrated to support alternative cryptographic algorithms and alternative digital signatures shall verify the alternative digital signature. The **signature** component and the **altSignatureValue** extension shall then be excluded from the DER encoding of the AVL. Thus, the relying party shall decode the AVL and then re-DER-encode the same AVL after the above modifications have been made, otherwise the validation of the alternative digital signature will fail.

# 12 Certification path processing procedure

Certification path processing is carried out by a relying party, a trust broker or authorizer, which needs to verify that a particular end-entity public-key certificate is trustworthy. The extensions for certificate policies, basic constraints, name constraints and policy constraints have been designed to facilitate automated, self-contained implementation of certification path processing logic.

The following is an outline of a procedure for validating certification paths. An implementation shall be functionally equivalent to the external behaviour resulting from this procedure. The algorithm used by a particular implementation to derive the correct output(s) from the given inputs is not standardized.

## 12.1 Path processing inputs

The inputs to the certification path processing procedure are:

- a) a set of public-key certificates comprising a certification path;
- b) trust anchor information with a public-key for use in verifying the first public-key certificate in the certification path;
- c) an initial-policy-set comprising one or more certificate policy identifiers, indicating that any one of these policies would be acceptable to the relying party for the purposes of certification path processing; this input can also take the special value any-policy, but it cannot be null;
- d) an initial-explicit-policy indicator value, which indicates if an acceptable policy identifier needs to explicitly appear in the certificate policies extension of all public-key certificates in the path;
- e) an initial-policy-mapping-inhibit indicator value, which indicates if policy mapping is forbidden in the certification path;
- an initial-inhibit-policy indicator value, which indicates if the special value anyPolicy, if present in a
  certificate policies extension, is considered a match for any specific certificate policy value in a constrained
  set;
- g) the current date/time (if not available internally to the relying party);
- h) an initial-permitted-subtrees-set containing an initial set of subtree specifications defining subtrees within which subject names (of the name form used to specify the subtrees) are permitted. In the public-key certificates in the certification path all subject names of a given name form, for which initial permitted subtrees are defined, shall fall within the permitted subtrees set for that given name form. This input may also contain the special value unbounded to indicate that initially all subject names are acceptable. Subject names are those name values appearing in the subject component or the subjectAltName extension;
- i) an initial-excluded-subtrees-set containing an initial set of subtree specifications defining subtrees within which the subject names in the public-key certificates in the certification path cannot fall. This input may also be an empty set to indicate that initially no subtree exclusions are in effect;
- j) an initial-required-name-forms containing an initial set of name forms indicating that all public-key certificates in the path must include a subject name of at least one of the specified name forms. This input may also be an empty set to indicate that no specific name forms are required for subject names in the certificates.

The values of c), d), e) and f) will depend upon the policy requirements of the user-application combination that needs to use the certified end-entity public key.

Because these are individual inputs to the path validation process, a relying party may limit the trust it places in any given trusted public key to a given set of certificate policies. This can be achieved by ensuring that a given public key is the input to the process only when initial-policy-set input includes policies for which the relying party trusts that public key. Since another input to the process is the certification path itself, this control could be exercised on a transaction by transaction basis.

# 12.2 Path processing outputs

The outputs of the procedure are:

- a) an indication of success or failure of certification path validation;
- b) if validation failed, a diagnostic code indicating the reason for failure;
- c) the set of authorities-constrained policies and their associated qualifiers in accordance with which the certification path is valid, or the special value any-policy;

- d) the set of user-constrained policies, formed from the intersection of the authorities-constrained-policy-set and the initial-policy-set;
- e) explicit-policy-indicator, indicating whether the relying party or an authority in the path requires that an acceptable policy be identified in every public-key certificate in the path; and
- f) details of any policy mapping that occurred in processing the certification path;
- g) if the evaluation was performed by a trust broker, the requesting entity is informed about the outcome (see clause 22);
- h) if the evaluation was performed by an authorizer, then:
  - if the authorizer is using the information for generating an AVL, then:
    - i) if the procedure yielded success, the appropriate entry may be added to the AVL
    - ii) if the procedure yielded failure, depending on type of failure, it is a local policy issue whether to add the entry to the AVL or to leave it out,
  - if the authorizer is using the information for possible update of one or more AVLs, then:
    - i) if the procedure yielded success, the affected AVLs do not need to be replaced based on the validation of the public-key certificate in question
    - ii) if the procedure yielded failure, depending on type of failure, it is a local policy issue whether to replace affected AVLs.

NOTE – If validation is successful, the relying party may still choose not to use the public-key certificate as a result of values of policy qualifiers or other information in the public-key certificate.

# 12.3 Path processing variables

The procedure makes use of the following set of state variables:

- a) authorities-constrained-policy-set: A table of policy identifiers and qualifiers from the public-key certificates of the certification path (rows represent policies, their qualifiers and mapping history, and columns represent public-key certificates in the certification path).
- b) permitted-subtrees: A set of subtree specifications defining subtrees within which all subject names in subsequent public-key certificates in the certification path need to fall, or may take the special value unbounded.
- c) excluded-subtrees: A (possibly empty) set of subtree specifications (each comprising a subtree base name and maximum and minimum level indicators) defining subtrees within which no subject name in a subsequent public-key certificate in the certification path may fall.
- d) required-name-forms: A (possibly empty) set of sets of name forms. For each set of name forms, every subsequent public-key certificate must contain a name of one of the name forms in the set.
- e) explicit-policy-indicator: Indicates whether an acceptable policy needs to be explicitly identified in every public-key certificate in the path.
- f) path depth: An integer equal to one more than the number of public-key certificates in the certification path for which processing has been completed.
- g) policy-mapping-inhibit-indicator: Indicates whether policy mapping is inhibited.
- h) inhibit-any-policy-indicator: Indicates whether the special value anyPolicy is considered a match for any specific certificate policy.
- pending-constraints: Details of explicit-policy inhibit-policy-mapping and/or inhibit-any-policy
  constraints which have been stipulated but have yet to take effect. There are three one-bit indicators called
  explicit-policy-pending, policy-mapping-inhibit-pending and inhibit-any-policy-pending together with,
  for each, an integer called skip-certificates which gives the number of public-key certificates yet to skip
  before the constraint takes effect.

## 12.4 Initialization step

The procedure involves an initialization step, followed by a series of public-key certificate-processing steps. The initialization step comprises:

- 1) Write any-policy in the zeroth and first columns of the zeroth row of the authorities-constrained-policy-set table.
- 2) Initialize the permitted-subtrees variable to the initial-permitted-subtrees-set value.

- 3) Initialize the excluded-subtrees variable to the initial-excluded-subtrees-set value.
- 4) Initialize the required-name-forms variable to the initial-required-name-forms value.
- 5) Initialize the explicit-policy-indicator to the initial-explicit-policy value.
- 6) Initialize path-depth to one.
- 7) Initialize the policy-mapping-inhibit-indicator to the initial-policy-mapping-inhibit value.
- 8) Initialize the inhibit-any-policy-indicator to the initial-inhibit-policy value.
- 9) Initialize the three pending-constraints indicators to unset.

## 12.5 Public-key certificate processing

Each public-key certificate is then processed in turn, starting with the public-key certificate signed using the trust anchor public key. The last public-key certificate is considered to be the end-entity public-key certificate; any other public-key certificates are considered to be intermediate CA certificates.

# 12.5.1 Basic public-key certificate checks

The following checks are applied to a public-key certificate. Self-signed certificates, if encountered in the path, are ignored.

- a) If the relying party has not migrated to support alternative digital signatures, then check that the signature verifies. If the relying party does support support alternative digital signatures, check that the alternative signature verifies. Check that dates are valid, that the public-key certificate subject and public-key certificate issuer names chain correctly, and that the public-key certificate has not been revoked.
- b) For an intermediate version 3 CA certificate, check that **basicConstraints** is present and that the **cA** component in the **basicConstraints** extension is **TRUE**. If the **pathLenConstraint** component is present, check that the current certification path does not violate that constraint (ignoring intermediate self-issued certificates).
- c) If the public-key certificate policies extension is not present, then set the authorities-constrained-policy-set to null by deleting all rows from the authorities-constrained-policy-set table.
- d) If the public-key certificate policies extension is present, then for each policy, P, in the extension other than anyPolicy, attach the policy qualifiers associated with P to each row in the authorities-constrained-policy-set table whose [path-depth] column entry contains the value P. If no row in the authorities-constrained-policy-set table contains P in its [path-depth] column entry but the value in authorities-constrained-policy-set[0, path-depth] is any-policy, then add a new row to the table by duplicating the zeroth row and writing the policy identifier P along with its qualifiers in the [path-depth] column entry of the new row.
- e) If the public-key certificate policies extension is present and does not include the value anyPolicy or if the inhibit-any-policy-indicator is set and the certificate is not a self-issued intermediate certificate, then delete any row for which the [path-depth] column entry contains the value any-policy along with any row for which the [path-depth] column entry does not contain one of the values in the certificate policies extension.
- f) If the public-key certificate policies extension is present and includes the value anyPolicy and the inhibit-any-policy-indicator is not set, then attach the policy qualifiers associated with anyPolicy to each row in the authorities-constrained-policy-set table whose [path-depth] column entry contains the value any-policy or contains a value that does not appear in the certificate policies extension.
- g) If the public-key certificate is not an intermediate self-issued certificate, check that the subject name is within the name-space given by the value of permitted-subtrees and is not within the name-space given by the value of excluded-subtrees.
- h) If the public-key certificate is not an intermediate self-issued certificate, and if required-name-forms is not an empty set, for each set of name forms in required-name-forms check that there is a subject name in the public-key certificate of one of the name forms in the set.

### 12.5.2 Processing intermediate certificates

For an intermediate CA certificate, the following constraint recording actions are then performed, in order to correctly set up the state variables for the processing of the next certificate. Self-signed certificates, if encountered in the path, are ignored.

- 1) If the nameConstraints extension with a permittedSubtrees component is present in the certificate, set the permitted-subtrees state variable to the intersection of its previous value and the value indicated in the certificate extension.
- 2) If the nameConstraints extension with an excludedSubtrees component is present in the certificate, set the excluded-subtrees state variable to the union of its previous value and the value indicated in the certificate extension.
- 3) If policy-mapping-inhibit-indicator is set:
  - process any policy mappings extension by, for each mapping identified in the extension, locating all
    rows in the authorities-constrained-policy-set table whose [path-depth] column entry is equal to the
    issuer domain policy value in the extension and delete the row.
- 4) If policy-mapping-inhibit-indicator is not set:
  - process any policy mappings extension by, for each mapping identified in the extension, locating all rows in the authorities-constrained-policy-set table whose [path-depth] column entry is equal to the issuer domain policy value in the extension, and write the subject domain policy value from the extension in the [path-depth+1] column entry of the same row. If the extension maps an issuer domain policy to more than one subject domain policy, then the affected row is copied and the new entry added to each row. If the value in authorities-constrained-policy-set[0, path-depth] is any-policy, then write each issuer domain policy identifier from the policy mappings extension in the [path-depth] column, making duplicate rows as necessary and retaining qualifiers if they are present, and write the subject domain policy value from the extension in the [path-depth+1] column entry of the same row;
  - if the policy-mapping-inhibit-pending indicator is set and the certificate is not self-issued, decrement
    the corresponding skip-certificates value and, if this value becomes zero, set the policy-mappinginhibit-indicator;
  - if the inhibitPolicyMapping component of the policyConstraints extension is present in the certificate, perform the following. For a SkipCerts value of 0, set the policy-mapping-inhibit-indicator. For any other SkipCerts value, set the policy-mapping-inhibit-pending indicator, and set the corresponding skip-certificates value to the lesser of the SkipCerts value and the previous skip-certificates value (if the policy-mapping-inhibit-pending indicator was already set).
- 5) For any row not modified in step 3) (and every row in the case that there is no mapping extension present in the certificate), write the policy identifier from [path-depth] column in the [path-depth+1] column of the row.
- 6) If inhibit-any-policy-indicator is not set:
  - If the inhibit-any-policy-pending indicator is set and the certificate is not self-issued, decrement the
    corresponding skip-certificates value and, if this value becomes zero, set the inhibit-any-policyindicator.
  - If the inhibitAnyPolicy extension is present in the certificate, perform the following. For a **SkipCerts** value of 0, set the inhibit-any-policy-indicator. For any other **SkipCerts** value, set the inhibit-any-policy-pending indicator, and set the corresponding skip-certificates value to the lesser of the **SkipCerts** value and the previous skip-certificates value (if the inhibit-any-policy-pending indicator was already set).
- 7) Increment [path-depth].

## 12.5.3 Explicit policy indicator processing

For all certificates, the following actions are then performed:

- 1) If explicit-policy-indicator is not set:
  - if the explicit-policy-pending indicator is set and the certificate is not a self-issued intermediate CA certificate, decrement the corresponding skip-certificates value and, if this value becomes zero, set explicit-policy-indicator.
  - If the requireExplicitPolicy component of the policyConstraints extension is present in the certificate, perform the following. For a SkipCerts value of 0, set the explicit-policy-indicator. For any other SkipCerts value, set the explicit-policy-pending indicator, and set the corresponding skip-certificates value to the lesser of the SkipCerts value and the previous skip-certificates value (if the explicit-policy-pending indicator was already set).
  - If the requireExplicitPolicy component of the policyConstraints is present, and the
    certification path includes a certificate issued by a nominated CA, it is necessary for all certificates in
    the path to contain, in the certificate policies extension, an acceptable policy identifier. An acceptable

policy identifier is the identifier of the certificate policy required by the user of the certification path, the identifier of a policy which has been declared equivalent to it through policy mapping, or any-policy. The nominated CA is either the issuer CA of the certificate containing this extension (if the value of **requireExplicitPolicy** is 0) or a CA which is the subject of a subsequent certificate in the certification path (as indicated by a non-zero value).

## 12.5.4 Final processing

Once all certificates in the path have been processed, the following actions are then performed:

- 1) Determine the authorities-constrained-policy-set from the authorities-constrained-policy-set table. If the table is empty, then the authorities-constrained-policy-set is the empty or null set. If the authorities-constrained-policy-set[0, path-depth] is any-policy, then the authorities-constrained-policy-set is any-policy. Otherwise, the authorities-constrained-policy-set is, for each row in the table, the value in the left-most cell which does not contain the identifier any-policy.
- 2) Calculate the user-constrained-policy-set by forming the intersection of the authorities-constrained-policy-set and the initial-policy-set.
- 3) If the explicit-policy-indicator is set, check that neither the authorities-constrained-policy-set nor the user-constrained-policy-set is empty.

If any of the above checks were to fail, then the procedure shall terminate, returning a failure indication, an appropriate reason code, the *explicit-policy-indicator*, the *authorities-constrained-policy-set* and the *user-constrained-policy-set*. If the failure is due to an empty *user-constrained-policy-set*, then the path is valid under the authority-constrained policy(s), but none is acceptable to the user.

If none of the above checks were to fail on the end certificate, then the procedure shall terminate, returning a success indication together with the *explicit-policy-indicator*, the *authorities-constrained-policy-set* and the *user-constrained-policy-set*.

# 13 PKI directory schema

This clause defines the directory schema elements used to represent PKI information in a directory. It includes specifications of relevant object classes, attribute types and attribute value matching rules.

### 13.1 PKI directory object classes and name forms

This subclause includes the definition of object classes used to represent PKI objects in a directory.

#### 13.1.1 PKI user object class

The PKI user object class is used in defining entries for objects that may be the subject of end-entity public-key certificates.

### 13.1.2 PKI CA object class

The PKI CA object class is used in defining entries for objects (entities) that act as CAs.

```
pkiCA OBJECT-CLASS ::= {
  SUBCLASS OF
                       {top}
  KIND
                       auxiliary
  MAY CONTAIN
                       {cACertificate |
                        certificateRevocationList |
                        eepkCertificateRevocationList |
                        authorityRevocationList |
                       crossCertificatePair}
  LDAP-NAME
                       {"pkiCA"}
                       "X.509 PKI Certificate Authority"
  LDAP-DESC
  ID
                       id-oc-pkiCA }
```

### 13.1.3 CRL distribution points object class and name form

The CRL distribution point object class is used in defining entries for objects which act as CRL distribution points.

```
cRLDistributionPoint OBJECT-CLASS ::= {
  SUBCLASS OF
                     {top}
 KIND
                     structural
 MUST CONTAIN
                    {commonName}
                    {certificateRevocationList |
 MAY CONTAIN
                      eepkCertificateRevocationList |
                      authorityRevocationList |
                      deltaRevocationList}
 LDAP-NAME
                      {"cRLDistributionPoint"}
                     "X.509 CRL distribution point"
 LDAP-DESC
  TD
                      id-oc-cRLDistributionPoint }
```

The CRL distribution point name form specifies how entries of object class cRLDistributionPoint may be named.

### 13.1.4 Delta CRL object class

The delta CRL object class is used in defining entries for objects that hold delta revocation lists (e.g., CAs, AAs etc.).

### 13.1.5 Certificate Policy and CPS object class

The CP CPS object class is used in defining entries for objects that contain certificate policy and/or certification practice information.

### 13.1.6 PKI certification path object class

The PKI cert path object class is used in defining entries for objects that contain PKI paths. It will generally be used in conjunction with entries that include auxiliary object class **pkiCA** or **pkiUser**.

# 13.2 PKI directory attributes

This subclause includes the definition of directory attributes to store PKI information elements in a directory.

# 13.2.1 User certificate attribute

An attribute value of type userCertificate holds an end-entity public-key certificate.

An entity may obtain one or more end-entity public-key certificates from one or more CAs.

#### 13.2.2 CA certificate attribute

The **cACertificate** attribute of a CA's directory entry shall be used to store self-issued certificates (if any) and CA certificates issued to this CA by CAs in the same realm as this CA. The definition of realm is purely a matter of local policy.

### 13.2.3 Cross-certificate pair attribute type

The issuedToThisCA component of the crossCertificatePair attribute of a CA's directory entry shall be used to store all, except self-issued certificates issued to this CA. Optionally, the issuedByThisCA component of the crossCertificatePair attribute, of a CA's directory entry may contain a subset of CA certificates issued by this CA to other CAs. If a CA issues a certificate to another CA, and the subject CA is not a subordinate to the issuer CA in a hierarchy, then the issuer CA shall place that certificate in the issuedByThisCA element of the crossCertificatePair attribute of its own directory entry. When both the issuedToThisCA and the issuedByThisCA elements are present in a single attribute value, the issuer name in one CA certificate shall match the subject name in the other and vice versa, and the subject public key in one CA certificate shall be capable of verifying the digital signature on the other CA certificate and vice versa. The term forward was used in previous editions for issuedByThisCA.

When an issuedByThisCA element is present, the issuedToThisCA element value and the issuedByThisCA element value need not be stored in the same attribute value; in other words, they can be stored in either a single attribute value or two attribute values.

```
crossCertificatePair ATTRIBUTE ::= {
 WITH SYNTAX
                        CertificatePair
 EQUALITY MATCHING RULE certificatePairExactMatch
  LDAP-SYNTAX
                          x509CertificatePair.&id
 LDAP-NAME
                          {"crossCertificatePair"}
                          "X.509 cross certificate pair"
 LDAP-DESC
  ID
                          id-at-crossCertificatePair }
CertificatePair ::= SEQUENCE {
  issuedToThisCA [0] Certificate OPTIONAL,
  issuedByThisCA [1] Certificate OPTIONAL,
  (WITH COMPONENTS { ..., issuedToThisCA PRESENT} |
   WITH COMPONENTS { ..., issuedByThisCA PRESENT})
```

## 13.2.4 Public-key certificate revocation list attribute type

A value of this attribute type holds a CRL providing information about revoked public-key certificates.

### 13.2.5 End-entity public-key certificate revocation list attribute type

A value of the following attribute type holds a CRL providing information about revoked end-entity public-key certificates.

# 13.2.6 CA revocation list attribute type

A value of the following attribute type contains a list of revoked CA certificates.

#### 13.2.7 Delta revocation list attribute

The following attribute type is defined for holding a dCRL in a directory entry:

### 13.2.8 Supported algorithms attribute

A directory attribute is defined to support the selection of an algorithm for use when communicating with a remote end entity using end-entity public-key certificates as defined in this Specification. The following ASN.1 defines this (multi-valued) attribute type:

```
supportedAlgorithms ATTRIBUTE ::= {
 WITH SYNTAX
                          SupportedAlgorithm
 EQUALITY MATCHING RULE algorithmIdentifierMatch
 LDAP-SYNTAX
                          x509SupportedAlgorithm.&id
 LDAP-NAME
                           {"supportedAlgorithms"}
 LDAP-DESC
                           "X.509 support algorithms"
                          id-at-supportedAlgorithms }
SupportedAlgorithm ::= SEQUENCE {
 algorithmIdentifier
                                   AlgorithmIdentifier{{SupportedAlgorithms}},
                              [0] KeyUsage OPTIONAL,
 intendedUsage
 intendedCertificatePolicies [1] CertificatePoliciesSyntax OPTIONAL,
```

Each value of the multi-valued attribute shall have a distinct algorithmIdentifier value. The value of the intendedUsage component provides an indication of the intended usage of the algorithm (see clause 9.2.2.3 for recognized uses). The value of the intendedCertificatePolicies component identifies the certificate policies and, optionally, certificate policy qualifiers with which the identified algorithm may be used.

## 13.2.9 Certification practice statement attribute

The certificationPracticeStmt attribute is used to store information about a CA's certification practice statement.

```
certificationPracticeStmt ATTRIBUTE ::= {
  WITH SYNTAX   InfoSyntax
  ID         id-at-certificationPracticeStmt }
InfoSyntax ::= CHOICE {
```

```
content UnboundedDirectoryString,
pointer SEQUENCE {
  name     GeneralNames,
  hash     HASH{HashedPolicyInfo} OPTIONAL,
     ... },
     ... }

POLICY ::= TYPE-IDENTIFIER

HashedPolicyInfo ::= POLICY.&Type({Policies})

Policies POLICY ::= {...} -- Defined by implementers
```

If content is present, the complete content of the authority's certification practice statement is included.

If **pointer** is present, the **name** component references one or more locations where a copy of the authority's certification practice statement can be located. If the **hash** component is present, it contains a HASH of the content of the certification practice statement that should be found at a referenced location. This hash can be used to perform an integrity check of the referenced document.

# 13.2.10 Certificate policy attribute

The certificatePolicy attribute is used to store information about a certificate policy.

The policyIdentifier component includes the object identifier registered for the particular certificate policy.

The policySyntax component (see clause 13.2.9) has the following two alternatives:

- a) If the content alternative is taken, the complete content of the certificate policy is included.
- b) If the pointer alternative is taken, then
  - the name component references one or more locations where a copy of the certificate policy can be located.
  - If the hash component is present, it contains a HASH of the content of the certificate policy that should be found at a referenced location. This hash can be used to perform an integrity check of the referenced document.

NOTE – The option to include a hash in this attribute is purely to perform an integrity check against data located from a source other than a directory. The HASH stored in a directory needs to be protected. Directory security services, including strong authentication, access control and/or signed attributes could be used for this purpose. In addition, even if the HASH matches the original CP/CPS document, there are additional security requirements to ensure that the original specification itself is the correct document (e.g., the document is signed by an appropriate authority).

## 13.2.11 PKI path attribute

The PKI path attribute is used to store certification paths, each consisting of a sequence of public-key certificates.

```
pkiPath ATTRIBUTE ::= {
  WITH SYNTAX PkiPath
  ID id-at-pkiPath }
```

An attribute of this type may be stored in a directory entry of object class pkiCA or pkiUser.

When stored in **pkiCA** entries, values of this attribute type contain certification paths excluding end-entity public-key certificates. As such, the attribute is used to store certification paths that are frequently used by relying parties associated with that CA. A value of this attribute can be used in conjunction with any end-entity public-key certificate issued by the last certificate subject in the attribute value.

When stored in **pkiUser** entries, values of this attribute contain certification paths that include the end-entity public-key certificate. In this case, the end entity is the entity whose entry holds this attribute. The values of the attribute represent complete certification paths for public-key certificates issued to this user.

## 13.2.12 Supported public-key algorithms attribute type

The **supportedPublicKeyAlgorithms** multivalued attribute type may be used by a CA to inform a subject that applies for a public-key certificate what types of public-key algorithms are acceptable to the CA.

The **supportedPublicKeyAlgorithms** attribute type has the following syntax:

```
supportedPublicKeyAlgorithms ATTRIBUTE ::= {
 WITH SYNTAX
                         SupportedPublicKeyAlgorithms
 EQUALITY MATCHING RULE algorithmIdentifierMatch
 LDAP-SYNTAX
                         x509SupportedPublicKeyAlgos.&id
 T.DAP-NAME
                         {"supportedPublicKeyAlgorithms"}
 LDAP-DESC
                         "X.509 supported publiv key algorithms"
  ID
                         id-at-supportedPublicKeyAlgorithms }
SupportedPublicKeyAlgorithms ::= SEQUENCE {
  algorithmIdentifier AlgorithmIdentifier{{SupportedPublicKeyAlgos}},
 minKeySize
                           INTEGER.
                      [0] SEQUENCE SIZE (1..MAX) OF OidOrAttr OPTIONAL,
  extensions
  ...}
SupportedPublicKeyAlgos ALGORITHM ::= { ... }
OidOrAttr ::= CHOICE {
  oid
           ATTRIBUTE.&id ({ ExtAttributes }),
  attribute Attribute {{ ExtAttributes }},
ExtAttributes ATTRIBUTE ::= {...}
```

The SupportedPublicKeyAlgorithms data type has the following components:

- a) The algorithmIdentifier component shall specify a public-key algorithm acceptable for the CA.
- b) The minKeySize component shall specify the minimum key size for the key-pair generated based on the algorithm.
- c) The extensions component, if present, shall specify one or more extensions that are associated with the particular public-key algorithm. Each extension is defined by the OidOrAttr data type, which is a choice with the following alternatives:
  - the oid alternative specifies the object identifier of the attribute type for the extension to be included, but not the content of the extension;
  - the attribute alternative specifies an attribute containing the complete specification of the required extension.

# 13.3 PKI directory matching rules

This subclause defines matching rules for use with values of attribute types with syntax Certificate, CertificatePolicy and SupportedAlgorithm, respectively. This subclause also defines matching rules to facilitate the selection of 'public-key certificates or CRLs with specific characteristics from multi-valued attributes holding multiple public-key certificates or CRLs. The enhanced certificate matching rule provides the ability to perform more sophisticated matching against public-key certificates held in directory entries.

#### 13.3.1 Certificate exact match

The certificate exact match rule compares for equality a presented value with an attribute value with syntax Certificate. It uniquely selects a single certificate.

```
certificateExactMatch MATCHING-RULE ::= {
   SYNTAX    CertificateExactAssertion
   ID      id-mr-certificateExactMatch }

CertificateExactAssertion ::= SEQUENCE {
   serialNumber   CertificateSerialNumber,
```

```
issuer Name,
```

This matching rule returns TRUE if the components in the attribute value match those in the presented value.

#### 13.3.2 Certificate match

The certificate match rule compares a presented value with an attribute value with syntax Certificate. It selects one or more certificates on the basis of various characteristics.

```
certificateMatch MATCHING-RULE ::= {
 SYNTAX CertificateAssertion
  ID
         id-mr-certificateMatch }
CertificateAssertion ::= SEQUENCE {
  serialNumber
                          [0] CertificateSerialNumber OPTIONAL,
                          [1] Name OPTIONAL,
  issuer
 subjectKeyIdentifier
                          [2] SubjectKeyIdentifier OPTIONAL,
  authorityKeyIdentifier [3] AuthorityKeyIdentifier OPTIONAL,
 certificateValid [4] Time OPTIONAL,
 privateKeyValid
                          [5]
                              GeneralizedTime OPTIONAL,
  subjectPublicKeyAlgID [6]
                              OBJECT IDENTIFIER OPTIONAL,
 keyUsage
                          [7] KeyUsage OPTIONAL,
  subjectAltName
                          [8] AltNameType OPTIONAL
                          [9] CertPolicySet OPTIONAL,
  policy
  pathToName
                          [10] Name OPTIONAL,
  subject
                          [11] Name OPTIONAL,
                          [12] NameConstraintsSyntax OPTIONAL,
 nameConstraints
  ... }
AltNameType ::= CHOICE {
 builtinNameForm ENUMERATED {
    rfc822Name
                              (1),
                              (2),
    dNSName
    x400Address
                              (3),
                              (4),
    directorvName
    ediPartyName
                              (5),
    uniformResourceIdentifier (6),
                              (7),
    i PAddress
    registeredId
                              (8).
    ...},
  otherNameForm
                OBJECT IDENTIFIER,
```

CertPolicySet ::= SEQUENCE SIZE (1..MAX) OF CertPolicyId

This matching rule returns TRUE if all of the components that are present in the presented value match the corresponding components of the attribute value, as follows:

serialNumber matches if the value of this component in the attribute value equals that in the presented value;

issuer matches if the value of this component in the attribute value equals that in the presented value;

**subjectKeyIdentifier** matches if the value of this component in the stored attribute value equals that in the presented value; there is no match if the stored attribute value contains no subject key identifier extension;

authorityKeyIdentifier matches if the value of this component in the stored attribute value equals that in the presented value; there is no match if the stored attribute value contains no authority key identifier extension or if not all components in the presented value are present in the stored attribute value;

certificateValid matches if the presented value falls within the validity period of the stored attribute value;

**privateKeyValid** matches if the presented value falls within the period indicated by the private key usage period extension of the stored attribute value, or if there is no private key usage period extension in the stored attribute value;

subjectPublicKeyAlgID matches if it is equal to the algorithm component of the algorithmIdentifier of the subjectPublicKeyInformation component of the stored attribute value;

**keyUsage** matches if all of the bits set in the presented value are also set in the key usage extension in the stored attribute value, or if there is no key usage extension in the stored attribute value;

**subjectAltName** matches if the stored attribute value contains the subject alternative name extension with an **AltNames** component of the same name type as indicated in the presented value;

policy matches if at least one member of the CertPolicySet presented appears in the certificate policies extension in the stored attribute value or if either the presented or stored public-key certificate contains the special value anyPolicy in the policy component. There is no match if there is no certificate policies extension in the stored attribute value;

pathToName matches unless the public-key certificate has a name constraints extension which inhibits the construction of a certification path to the presented name value;

subject matches if the value of this component in the attribute value equals that in the presented value;

nameConstraints matches if the subject names in the stored attribute value are within the name space given by the value of the permitted-subtrees component of the presented value and are not within the name space given by the value of the excluded-subtrees component of the presented value.

### 13.3.3 Certificate pair exact match

The certificate pair exact match rule compares for equality a presented value with an attribute value of type CertificatePair. It uniquely selects a single cross-certificate pair.

```
certificatePairExactMatch MATCHING-RULE ::= {
   SYNTAX   CertificatePairExactAssertion
   ID    id-mr-certificatePairExactMatch }

CertificatePairExactAssertion ::= SEQUENCE {
   issuedToThisCAAssertion [0]   CertificateExactAssertion OPTIONAL,
   issuedByThisCAAssertion [1]   CertificateExactAssertion OPTIONAL,
   ... }

(WITH COMPONENTS { ..., issuedToThisCAAssertion    PRESENT } |
   WITH COMPONENTS { ..., issuedByThisCAAssertion    PRESENT } )
```

This matching rule returns TRUE if the components that are present in the <code>issuedToThisCAAssertion</code> and <code>issuedByThisCAAssertion</code> components of the presented value match the corresponding components of the <code>issuedToThisCA</code> and <code>issuedByThisCA</code> components, respectively, in the stored attribute value.

### 13.3.4 Certificate pair match

The certificate pair match rule compares a presented value with an attribute value of type CertificatePair. It selects one or more cross-certificate pairs on the basis of various characteristics of either the issuedToThisCA or issuedByThisCA certificate of the pair.

```
certificatePairMatch MATCHING-RULE ::= {
   SYNTAX CertificatePairAssertion
   ID    id-mr-certificatePairMatch }

CertificatePairAssertion ::= SEQUENCE {
   issuedToThisCAAssertion [0] CertificateAssertion OPTIONAL,
   issuedByThisCAAssertion [1] CertificateAssertion OPTIONAL,
   ... }

   (WITH COMPONENTS {..., issuedToThisCAAssertion PRESENT } |
   WITH COMPONENTS {..., issuedByThisCAAssertion PRESENT } )
```

This matching rule returns TRUE if all of the components that are present in the <code>issuedToThisCAAssertion</code> and <code>issuedByThisCAAssertion</code> components of the presented value match the corresponding components of the <code>issuedToThisCA</code> and <code>issuedByThisCA</code> components, respectively, in the stored attribute value.

## 13.3.5 Certificate list exact match

The certificate list exact match rule compares for equality a presented value with an attribute value of type CertificateList. It uniquely selects a single CRL.

The distributionPoint component, when present, matches if the stored attribute value contains an issuing distribution point extension and the value of this component in the presented value equals the corresponding value, in at least one name form, in that extension.

The rule returns TRUE if the components in the stored attribute value match those in the presented value.

### 13.3.6 Certificate list match

The certificate list match rule compares a presented value with an attribute value of type CertificateList. It selects one or more CRLs based on various characteristics.

```
certificateListMatch MATCHING-RULE ::= {
 SYNTAX CertificateListAssertion
         id-mr-certificateListMatch }
CertificateListAssertion ::= SEOUENCE {
                                                     OPTIONAL,
 issuer
                              Name
 minCRLNumber
                         [0] CRLNumber
                                                    OPTIONAL.
 maxCRLNumber
                        [1] CRLNumber
                                                    OPTIONAL,
 reasonFlags
                              ReasonFlags
                                                     OPTIONAL,
 dateAndTime
                              Time
                                                    OPTIONAL,
 distributionPoint [2] DistributionPointName OPTIONAL,
 authorityKeyIdentifier [3] AuthorityKeyIdentifier OPTIONAL,
```

The matching rule returns TRUE if all of the components that are present in the presented value match the corresponding components of the stored attribute value, as follows:

issuer matches if the value of this component in the attribute value equals that in the presented value;

minCRLNumber matches if its value is less than or equal to the value in the CRL number extension of the stored attribute value; there is no match if the stored attribute value contains no CRL number extension;

maxCRLNumber matches if its value is greater than or equal to the value in the CRL number extension of the stored attribute value; there is no match if the stored attribute value contains no CRL number extension;

reasonFlags matches if any of the bits that are set in the presented value are also set in the onlySomeReasons components of the issuing distribution point extension of the stored attribute value; there is also a match if the stored attribute value contains no reasonFlags in the issuing distribution point extension, or if the stored attribute value contains no issuing distribution point extension;

NOTE – Even though a CRL matches on a particular value of **reasonFlags**, the CRL may not contain any revocation notices with that reason code.

dateAndTime matches if the value is equal to or later than the value in the thisUpdate component of the stored attribute value and is earlier than the value in the nextUpdate component of the stored attribute value; there is no match if the stored attribute value contains no nextUpdate component;

distributionPoint matches if the stored attribute value contains an issuing distribution point extension and the value of this component in the presented value equals the corresponding value, in at least one name form, in that extension;

authorityKeyIdentifier matches if the value of this component in the stored attribute value equals that in the presented value; there is no match if the stored attribute value contains no authority key identifier extension or if not all components in the presented value are present in the stored attribute value.

### 13.3.7 Algorithm identifier match

The algorithm identifier match rule compares for equality a presented value with an attribute value of type SupportedAlgorithms.

```
algorithmIdentifierMatch MATCHING-RULE ::= {
   SYNTAX AlgorithmIdentifier {{SupportedAlgorithms}}
   ID id-mr-algorithmIdentifierMatch }
```

The rule returns TRUE if the presented value is equal to the algorithmIdentifier component of the stored attribute value.

### 13.3.8 Policy match

The policy match rule compares for equality a presented value with an attribute value of type CertificatePolicy or an attribute value of type privPolicy.

```
policyMatch MATCHING-RULE ::= {
   SYNTAX PolicyID
   ID    id-mr-policyMatch }
```

The rule returns TRUE if the presented value is equal to the policyIdentifier component of the stored attribute value.

### 13.3.9 PKI path match

The **pkiPathMatch** match rule compares for equality a presented value with an attribute value of type **pkiPath**. A relying party may use this matching rule to select a path beginning with a public-key certificate issued by a CA which it trusts and ending with a public-key certificate issued to the specified subject.

```
pkiPathMatch MATCHING-RULE ::= {
   SYNTAX   PkiPathMatchSyntax
   ID        id-mr-pkiPathMatch }

PkiPathMatchSyntax ::= SEQUENCE {
   firstIssuer   Name,
   lastSubject   Name,
   ... }
```

This matching rule returns TRUE if the presented value in the **firstIssuer** component matches the corresponding elements of the **issuer** component of the first public-key certificate in the **SEQUENCE** in the stored value and the presented value in the **lastSubject** component matches the corresponding elements of the **subject** component of the last public-key certificate in the **SEQUENCE** in the stored value. This matching rule returns FALSE if either match fails.

#### 13.3.10 Enhanced certificate match

The enhanced certificate match rule compares a presented value with an attribute value of type **Certificate**. It selects one or more public-key certificates based on various characteristics.

```
enhancedCertificateMatch MATCHING-RULE ::= {
  SYNTAX EnhancedCertificateAssertion
          id-mr-enhancedCertificateMatch }
EnhancedCertificateAssertion ::= SEQUENCE {
                          [0] CertificateSerialNumber OPTIONAL,
  serialNumber
                          [1] Name OPTIONAL,
  issuer
  subjectKeyIdentifier
                          [2] SubjectKeyIdentifier OPTIONAL,
  authorityKeyIdentifier [3]
                              AuthorityKeyIdentifier OPTIONAL,
 certificateValid
                          [4]
                              Time OPTIONAL,
 privateKeyValid
                          [5]
                              GeneralizedTime OPTIONAL,
  subjectPublicKeyAlgID
                          [6]
                              OBJECT IDENTIFIER OPTIONAL.
                          [7]
                              KeyUsage OPTIONAL,
 kevUsage
  subjectAltName
                          [8]
                              AltName OPTIONAL,
                          [9] CertPolicySet OPTIONAL,
 policy
 pathToName
                          [10] GeneralNames OPTIONAL,
  subject
                          [11] Name OPTIONAL,
  nameConstraints
                         [12] NameConstraintsSyntax OPTIONAL,
  (ALL EXCEPT ({ -- none; at least one component shall be present --}))
AltName ::= SEQUENCE {
  altnameType
               AltNameType,
  altNameValue GeneralName OPTIONAL }
```

The directory search operation allows for multiple values of **EnhancedCertificateAssertion** to be combined in filter specifications, including and/or logic. This matching rule returns TRUE if all of the components that are present in the presented value match the corresponding components of the attribute value, as follows:

Matching for serialNumber; issuer; subjectKeyIdentifier; authorityKeyIdentifier; certificateValid, privateKeyValid, policy, subject, and nameConstraints components is as defined for the same components in the certificateMatch matching rule.

subjectAltName component contains an altNameType and optional altNameValue components. If altNameValue is present, the value shall be of the same name form as indicated in altNameType.

subjectAltName matches if at least one of the following conditions is true:

- The presented value contains only the altNameType component and the stored attribute value contains
  the subject alternative name extension with an AltNames component of the same type as indicated in the
  presented value.
- The presented value contains both the altNameType and altNameValue components and the stored attribute value contains the subject alternative name extension with an AltNames component of the same type and value indicated in the presented value.

subjectAltName match fails if at least one of the following conditions is true:

- The stored attribute value does not contain the subject alternative name extension.
- The stored attribute value contains the subject alternative name extension but the AltNames component does not include the same type as identified in the presented value.
- The presented value contains both the altNameType and altNameValue components and the stored attribute value contains the subject alternative name extension with an AltNames component of the same type indicated in the presented value, but the stored value does not contain the same value of that type as in the presented value.

subjectAltName match is undefined if the presented value contains both the altNameType and altNameValue components and the stored attribute value contains the subject alternative name extension with an AltNames component of the same type indicated in the presented value, but the type is one for which the directory is unable to compare values for the purposes of determining a match. This may be because the name form is not appropriate for matching or because the directory is unable to perform the required comparisons.

pathToName matches unless the public-key certificate has a name constraints extension which inhibits the construction of a certification path to any of the presented name values. For example, if attempting to retrieve public-key certificates that form a path to an end-entity public-key certificate which has a subject value of "dc=com; dc=corporate; cn=john.smith", it may be useful to include an assertion in the search operation containing this distinguished name in the pathToName component. A stored public-key certificate that contained a name constraints extension that excluded the complete subtree below base "dc=com; dc=company A" would fail in certification path validation to that end-entity public-key certificate and would therefore not be a matched value for this sample assertion.

## 13.4 PKI directory syntax definitions

#### 13.4.1 X.509 Certificate syntax

A value which has LDAP **x509Certificate** syntax is the specification of a public-key certificate expressed in a binary encoding as specified in IETF RFC 4523.

### 13.4.2 X.509 Certificate List syntax

A value which has LDAP **x509CertificateList** syntax is the specification of a public-key certificate list expressed in a binary encoding as specified in IETF RFC 4523.

## 13.4.3 X.509 Certificate Pair syntax

A value which has LDAP **x509CertificatePair** syntax is the specification of a public-key certificate pair expressed in a binary encoding as specified in IETF RFC 4523.

## 13.4.4 X.509 Supported Algorithm

A value which has LDAP **x509SupportedAlgorithm** syntax is the specification of supported algorithms expressed in a binary encoding as specified in IETF RFC 4523.

#### 13.4.5 X.509 Certificate Exact Assertion

A value which has LDAP **x509CertificateExactAssertion** syntax is the specification of public-key exact assertion expressed in a Generic String Encoding Rules encoding as specified in IETF RFC 4523.

### 13.4.6 X.509 Certificate Assertion

A value which has LDAP **x509CertificateAssertion** syntax is the specification of public-key assertion expressed in a Generic String Encoding Rules encoding as specified in IETF RFC 4523.

#### 13.4.7 X.509 Certificate Pair Exact Assertion

A value which has LDAP **x509CertificatePairExactAssertion** syntax is the specification of public-key certificate pair exact assertion expressed in a Generic String Encoding Rules encoding as specified in IETF RFC 4523.

#### 13.4.8 X.509 Certificate Pair Assertion

A value which has LDAP **x509CertificatePairAssertion** syntax is the specification of a public-key certificate pair assertion expressed in a Generic String Encoding Rules encoding as specified in IETF RFC 4523.

#### 13.4.9 X.509 Certificate List Exact Assertion syntax

A value which has LDAP **x509CertificateListExactAssertion** syntax is the specification of a public-key certificate list exact assertion expressed in a Generic String Encoding Rules encoding as specified in IETF RFC 4523.

## 13.4.10 X.509 Certificate List Assertion syntax

A value which has LDAP **x509CertificateListAssertion** syntax is the specification of a public-key certificate list assertion expressed in a Generic String Encoding Rules encoding as specified in IETF RFC 4523.

# 13.4.11 X.509 Algorithm Identifier syntax

A value which has LDAP **x509AlgorithmIdentifie** syntax is the specification of an algorithm identifier expressed in a binary encoding as specified in IETF RFC 4523.

## 13.4.12 Supported public-key algorithms syntax

## SECTION 3 – ATTRIBUTE CERTIFICATE FRAMEWORK

The attribute certificate framework defined here provides a foundation upon which privilege management infrastructures (PMI) can be built. These infrastructures can support applications such as access control.

The binding of a privilege to an entity is provided by an authority through a digitally signed data structure called an attribute certificate or through a public-key certificate containing the **subjectDirectoryAttributes** extension defined explicitly for this purpose. The format of attribute certificates is defined here, including an extensibility mechanism and a set of specific attribute certificate extensions. Some of these extensions defined in Section 2 are also relevant for attribute certificates. Revocation of attribute certificates may or may not be needed. For example, in some environments, the attribute certificate validity periods may be very short (e.g., minutes), negating the need for a revocation scheme. If, for any reason, an authority revokes a previously issued attribute certificate, users relying on the content of an attribute certificate (privilege verifier) need to be able to learn that revocation has occurred so they do not use an untrustworthy attribute certificate. Revocation lists are one scheme that can be used to notify privilege verifiers of revocations. The format of revocation lists is defined in Section 2 of this Specification, including an extensibility mechanism and a set of revocation list extensions. Some of these extensions are also relevant for attribute certificate revocation lists. Additional extensions are defined here. In both the attribute certificate and revocation list case, other bodies may also define additional extensions that are useful to their specific environments.

An entity relying on an attribute certificate to verify some asserted privilege is called a privilege verifier. A privilege verifier needs to validate an attribute certificate prior to using that attribute certificate for an application. Procedures for performing that validation are also defined here, including verifying the integrity of the attribute certificate itself, its revocation status, and its validity with respect to the intended use.

This framework includes a number of optional elements that are appropriate only in some environments. Although the models are defined as complete, this framework can be used in environments where not all components of the defined models are used. For example, there are environments where the revocation of attribute certificates is not required. Privilege delegation and the use of roles are also aspects of this framework that are not universally applicable. However, these are included in this Specification so that those environments that do have requirements for them can also be supported.

# 14 Attribute certificates

## 14.1 General

Public-key certificates are principally intended to provide an identity service upon which other security services, such as data integrity, entity authentication, confidentiality and authorization, may be built. There are two distinct mechanisms provided in this Specification for binding a privilege attribute to a holder.

Public-key certificates, used in combination with the entity authentication service, can provide an authorization service directly, if privileges are associated with the subject. Public-key certificates may contain a subjectDirectoryAttributes extension that contains privileges associated with the subject of the public-key certificate (see clause 9.3.2.3). This mechanism is appropriate in situations where the CA issuing the public-key certificate has an associated authority for delegating the privilege (i.e., an AA) and the validity period of the privilege corresponds to the validity period of the public-key certificate. If any of the extensions defined in clause 17 are included in a public-key certificate, those extensions apply equally to all privileges assigned in the subjectDirectoryAttributes extension of that public-key certificate.

In the more general case, entity privileges will have lifetimes that do not match the validity period for a public-key certificate. Privileges will often have a much shorter lifetime. The authority for the assignment of privilege will frequently be one other than the authority issuing that same entity a public-key certificate and different privileges may be assigned by different attribute authorities (AA). Privileges may also be assigned based on a temporal context and the 'turn on/turn off' aspect of privileges may well be asynchronous with the lifetime of the public-key certificate and/or asynchronous with entity privileges issued from a different AA. The use of attribute certificates issued by an AA provides a flexible privilege management infrastructure (PMI) which can be established and managed independently from a PKI. At the same time, there is a relationship between the two whereby the PKI is used to authenticate identities of issuers and holders in attribute certificates.

## 14.2 Attribute certificate syntax

An attribute certificate is a separate structure from a subject's public-key certificate. A subject may have multiple attribute certificates associated with each of its public-key certificates. There is no requirement that the same authority create both the public-key certificate and attribute certificate(s) for an entity; in fact, a separation of duties will frequently dictate otherwise. In environments where different authorities have responsibility for issuing public key and attribute certificates, the public-key certificate(s) issued by a CA and the attribute certificate(s) issued by an attribute authority (AA) would be signed using different private signing keys. In environments where a single entity is both the CA, issuing public-key certificates, and the AA, issuing attribute certificates, it is strongly recommended that a different key be used to sign attribute certificates than the key used to sign public-key certificates. Exchanges between the issuing authority and the entity receiving an attribute certificate are outside the scope of this Specification.

The attribute certificate syntax is defined as follows.

AttributeCertificate ::= SIGNED{TBSAttributeCertificate}

```
TBSAttributeCertificate ::= SEQUENCE {
                         AttCertVersion, -- version is v2
  version
 holder
                         Holder.
 issuer
                         AttCertIssuer,
  signature
                         AlgorithmIdentifier{{SupportedAlgorithms}},
  serialNumber
                         CertificateSerialNumber,
 attrCertValidityPeriod AttCertValidityPeriod,
  attributes
                          SEQUENCE OF Attribute{{SupportedAttributes}},
  issuerUniqueID
                         UniqueIdentifier OPTIONAL,
  . . . ,
                          OPTIONAL }
  extensions
AttCertVersion ::= INTEGER {v2(1)}
Holder ::= SEQUENCE {
 baseCertificateID [0] IssuerSerial OPTIONAL,
  entityName
                    [1] GeneralNames OPTIONAL,
  objectDigestInfo [2] ObjectDigestInfo OPTIONAL }
  (WITH COMPONENTS {..., baseCertificateID PRESENT } |
   WITH COMPONENTS {..., entityName PRESENT } |
  WITH COMPONENTS {..., objectDigestInfo PRESENT } )
IssuerSerial ::= SEQUENCE {
  issuer GeneralNames,
  serial
            CertificateSerialNumber,
  issuerUID UniqueIdentifier OPTIONAL,
  ...}
ObjectDigestInfo ::= SEQUENCE {
  digestedObjectType ENUMERATED {
    publicKey
                     (0),
    publicKeyCert
                     (1),
    otherObjectTypes (2) },
  otherObjectTypeID OBJECT IDENTIFIER OPTIONAL,
  digestAlgorithm
                     AlgorithmIdentifier{{SupportedAlgorithms}},
  objectDigest
                     BIT STRING,
  ...}
AttCertIssuer ::= [0] SEQUENCE {
  issuerName
                          GeneralNames OPTIONAL,
 baseCertificateID [0]
                         IssuerSerial OPTIONAL,
  objectDigestInfo
                   [1] ObjectDigestInfo OPTIONAL,
  (WITH COMPONENTS {..., issuerName PRESENT } |
  WITH COMPONENTS {..., baseCertificateID PRESENT } |
  WITH COMPONENTS {..., objectDigestInfo PRESENT } )
AttCertValidityPeriod ::= SEQUENCE {
 notBeforeTime GeneralizedTime.
 notAfterTime GeneralizedTime,
  ... }
```

When generating a digital signature using the **SIGNED** parameterized data type, only one digital signature shall be generated, i.e., the **altAlgorithmIdentifier** and the **altSignature** components shall be absent.

The **TBSAttributeCertificate** data type is the unsigned attribute certificate and is referred to as a to-be-signed attribute certificate. It shall be encoded using the DER.

The **version** component shall specify the version of the attribute certificate. For attribute certificates issued in accordance with the syntax in this Specification, **version** shall be **v2**.

The holder component shall convey the identity of the holder of the attribute certificate by the following components:

- a) The **baseCertificateID** component, if present, shall identify a particular public-key certificate that is to be used to authenticate the identity of this holder when asserting privileges with this attribute certificate.
- b) The entityName component, if present, shall hold one or more names for the holder. If entityName is the only component present in holder, any public-key certificate that has one of these names as its subject can be used to authenticate the identity of this holder when asserting privileges with this attribute certificate. If the baseCertificateID and entityName components are both present, only the public-key certificate specified by baseCertificateID may be used. In this case, the entityName component is included only as a tool to help the privilege verifier locate the identified public-key certificate.
  - NOTE 1 There is a risk with the sole use of <code>GeneralNames</code> to identify the holder in that this points only to a name for the holder. This is generally insufficient to enable the authentication of a holder's identity for the purposes of issuing privileges to that holder. Use of the issuer name and serial number of a specific public-key certificate, however, enables the issuer of attribute certificates to rely on the authentication process performed by the CA when issuing that particular public-key certificate. Also, some of the options in <code>GeneralNames</code> (e.g., <code>IPAddress</code>) are inappropriate for use in naming an attribute certificate holder, especially when the holder is a role and not an individual entity. Another problem with <code>GeneralNames</code> alone as an identifier for a holder is that many name forms within that construct do not have strict registration authorities or processes for the assignment of names.
- c) The objectDigestInfo component, if present, is used directly to authenticate the identity of a holder, including an executable holder (e.g., an applet). The holder is authenticated by comparing a digest of the corresponding information, created by the privilege verifier with the same algorithm identified in objectDigestInfo with the content of objectDigest. If the two are identical, the holder is authenticated for the purposes of asserting privileges with this attribute certificate.
  - publickey shall be indicated when a hash of an entity's public key is included. Hashing a public key may not uniquely identify one public-key certificate (i.e., the identical key value may appear in multiple public-key certificates). In order to link an attribute certificate to a public key, the hash is calculated over the representation of that public key which would be present in a public-key certificate. Specifically, the input for the hash algorithm shall be the DER encoding of a SubjectPublicKeyInfo representation of the key. Note that this includes the AlgorithmIdentifier, as well as the BIT STRING. Also, note that if the public key value used as input to the hash function has been extracted from a public-key certificate, then it is possible (e.g., if parameters for the digital signature algorithm were inherited) that this may not be sufficient input for the HASH. The correct input for hashing in this context will include the value of the inherited parameters and thus may differ from the SubjectPublicKeyInfo present in the public-key certificate.
  - publicKeyCert shall be indicated when a public-key certificate is hashed; the hash is over the entire
     DER encoding of the public-key certificate, including the signature bits.
  - otherObjectTypes shall be indicated when objects other than public-keys or public-key certificates are hashed (e.g., software objects). The identity of the type of object may optionally be supplied. The portion of the object to be hashed can be determined either by the explicitly stated identifier of the type or, if the identifier is not supplied, by the context in which the object is used.

The issuer component shall convey the identity of the AA that issued the attribute certificate.

- a) The issuerName component, if present, shall identify one or more names for the issuer.
- b) The baseCertificateID component, if present, shall identify the issuer by reference to a specific public-key certificate for which this issuer is the subject.
- c) The objectDigestInfo component, if present, shall identify the issuer by providing a hash of identifying information for the issuer.

The signature component shall identify the cryptographic algorithm used to digitally sign the attribute certificate.

NOTE 2 – By including this component, the digital signature algorithm is protected by the signature.

The serialNumber component shall be a serial number that uniquely identifies the attribute certificate within the scope of its issuer.

The attrCertValidityPeriod component shall convey the time period during which the attribute certificate is considered valid, expressed in GeneralizedTime format.

The attributes component shall contain the attributes associated with the holder that are being certified (e.g., the privileges).

NOTE 3 - In the case of attribute descriptor attribute certificates, this sequence of attributes can be empty.

The issuerUniqueID component may be used to identify the issuer of the attribute certificate in instances where the issuer component is not sufficient.

NOTE 4 — The use of the **issuerUniqueID** component is deprecated. This component was added because at one time there was some fear of the reuse of distinguished names.

The extensions component, when present, shall hold one or more extensions as defined in clause 17.

If unknown elements appear within the extension, and the extension is not flagged as critical, those unknown elements shall be ignored according to the rules of extensibility documented in clause 12.2.2 of Rec. ITU-T X.519 | ISO/IEC 9594-5.

The framework for attribute certificates described in this section is primarily focused on the model in which privilege is placed within attribute certificates. Some of the attribute certificate extensions defined in in clause 17 can also be placed in a public-key certificate when including the **subjectDirectoryAttributes** extension.

## 14.3 Multiple cryptographic algorithms for attribute certificates

It is possible for an attribute certificate to hold:

- an alternative digital signature algorithm to be used instead of the algorithm specified in the signature component; and
- an alternative digital signature to be checked instead of the native digital signature.

Such alternative specifications are provided as attribute certificate extensions.

An attribute certificate that includes the alternative cryptographic algorithm extensions shall contain an alternative digital signature algorithm value in the altSignatureAlgorithm extension and an alternative signature value in the altSignatureValue extension.

An AA generating an attribute certificate with the alternative cryptographic algorithms and alternative digital signature shall:

- when generating the value in the altSignatureValue extension, exclude the signature component and the altSignatureValue extension from the attribute certificate, and shall generate the digital signature over the remaining DER encoded attribute certificate using the algorithm specified in the altSignatureAlgorithm extension; and
- when generating the value in the signature component, the subjectAltPublicKeyInfo, the altSignatureAlgorithm and the altSignatureValue extensions shall be included in the DER encoding of the attribute certificate.

A privilege verifier that has not migrated to support alternative cryptographic algorithms and alternative digital signatures shall verify the native digital signature. The **subjectAltPublicKeyInfo**, **altSignatureAlgorithm** and **altSignatureValue** extensions shall then be included in the DER encoding of the attribute-key certificate.

A privilege verifier that has migrated to support alternative cryptographic algorithms and alternative digital signatures shall verify the alternative digital signature. The **signature** component and the **altSignatureValue** extension shall then be excluded from the DER encoding of the attribute certificate. Thus, the privilege verifier shall decode the attribute certificate and then re-DER-encode the same attribute certificate after the above modifications have been made, otherwise the validation of the alternative signature will fail even if valid.

## 14.4 Delegation paths

Just as with public-key certificates, there may be a requirement to convey a delegation path (e.g., within an application protocol to assert privileges). The following ASN.1 data type can be used to represent a delegation path:

```
AttributeCertificationPath ::= SEQUENCE {
   attributeCertificate AttributeCertificate,
```

### 14.5 Attribute certificate revocation lists

### 14.5.1 Attribute certificate revocation list principles

The AA that issues attribute certificates also has the responsibility to indicate the validity of the attribute certificates that it issues. Generally, attribute certificates are subject to possible subsequent revocation. This revocation and a notification of the revocation may be done directly by the same AA that issued the attribute certificate, or indirectly by another authority duly authorized by the AA that issued the attribute certificate. An AA that issues attribute certificates is required to state, possibly through a published statement of their practices, through the attribute certificates themselves, or through some other identified means, whether:

- the attribute certificates cannot be revoked;
- the attribute certificates may be revoked by the same issuing AA directly; or
- the issuing AA authorizes a different entity to perform revocation.

AAs that do revoke attribute certificates are required to state, through similar means, what mechanism(s) can be used by privilege verifiers to obtain revocation status information about attribute\_certificates issued by that AA. This Specification defines an attribute certificate revocation list (ACRL) mechanism but does not preclude the use of alternative mechanisms. Privilege verifiers check revocation status information, as appropriate, for all attribute certificates considered during the delegation path processing procedure described in clause 18 to validate an attribute\_certificate.

Only an AA that is authorized to issue ACRLs may choose to delegate that authority to another entity. If this delegation is done, it shall be verifiable at the time of attribute certificate/ACRL verification. The <code>crlDistributionPoints</code> extension (see clause 17.2.2.1) may be used for this purpose. The <code>crlIssuer</code> component of this extension is populated with the name(s) of any entities, other than the issuing AA itself, that have been authorized to issue CRLs concerning the revocation status of the attribute\_certificate in question.

Attribute certificates shall have a lifetime associated with them, at the end of which they expire. In order to provide continuity of service, the AA shall ensure timely availability of replacement attribute certificates to supersede expired/expiring attribute certificates. Revocation notice date is the date/time that a revocation notice for an attribute certificate first appears on an ACRL, regardless of whether it is a base or dACRL. In the ACRL, revocation notice date is the value contained in the thisUpdate component. Revocation date is the date/time the AA actually revoked the attribute certificate, which could be different from the first time it appears on an ACRL. In the ACRL, revocation date is the value contained in the revocationDate component. Invalidity date is the date/time at which it is known or suspected that the attribute certificate should be considered invalid. This date may be earlier than the revocation date. In the ACRL, invalidity date is the value contained in the invalidityDate entry extension.

Two related points are:

- Validity of attribute certificates may be designed so that each becomes valid at the time of expiry of its predecessor, or an overlap may be allowed. The latter prevents the AA from having to install and distribute a large number of attribute certificates that may run out at the same expiration date.
- Expired attribute certificates will normally be removed from a directory. It is a matter for the security
  policy and responsibility of the AA to keep old attribute certificates for a period if needed for later
  verification.

Attribute certificates may be revoked prior to their expiration time, e.g., if the entity no longer holds the privilege delegated to it by the AA, or if the AA's public-key certificate is assumed to be compromised.

An AA that issues and subsequently revokes attribute certificates:

- a) may be required to maintain an audit record of its revocation events for all attribute\_certificate types issued by that AA (e.g., end-entity attribute certificates, as well as attribute certificates to other AAs);
- b) shall provide revocation status information to privilege verifiers using ACRLs or another mechanism for the publication of revocation status information;
- if using ACRLs, it shall maintain and publish ACRLs even if the lists of revoked attribute certificates are empty;

d) if using only partitioned ACRLs, it shall issue a full set of partitioned ACRLs covering the complete set of attribute certificates whose revocation status will be reported using the ACRL mechanism. Thus, the complete set of partitioned ACRLs shall be equivalent to a full ACRL for the same set of attribute certificates, if the ACRL issuer was not using partitioned ACRLs.

Privilege verifiers may use a number of mechanisms to locate revocation status information provided by an AA. For example, there may be a pointer in the attribute certificate itself that directs the privilege verifier to a location where revocation information is provided. There may be a pointer in a revocation list that redirects the privilege verifier to a different location. The privilege verifier may locate revocation information in a repository (e.g., a directory) or through other means outside the scope of this Specification (e.g., locally configured).

The maintenance of directory entries affected by the AA's revocation lists is the responsibility of the directory and its users, acting in accordance with the security policy. For example, the user may modify its object entry by replacing the old attribute certificate with a new one.

If revocation lists are published in a directory, they are held within entries as attributes of the following types:

- attributeCertificateRevocationList;
- eeAttrCertificateRevocationList;
- attributeAuthorityRevocationList; and
- deltaRevocationList.

## 14.5.2 Attribute certificate revocation list syntax

The syntax for ACRLs is the same as for CRLs as defined in clause 7.10.2.

The associated text is the same with the following exceptions:

- CA shall be replaced with AA;
- public-key certificate shall be replaced with attribute certificate;
- CRL shall be replaced with ACRL;
- NOTE 3 is not relevant for attribute certificates; and
- extensions for ACRLs are defined in clause 17.

## 14.5.3 Multiple cryptographic algorithms for attribute certificate revocation lists

It is possible for an ACRL to hold:

- an alternative digital signature algorithm to be used instead of the algorithm specified in the signature component; and
- an alternative digital signature to be checked instead of the native digital signature.

Such alternative specifications are provided as ACRL extensions.

An ACRL that includes the multiple cryptographic algorithm extensions shall have an alternative digital signature algorithm value in the altSignatureAlgorithm extension and an alternative digital signature value in the altSignatureValue extension.

An ACRL issuer generating an ACRL with the alternative cryptographic algorithms and alternative digital signature shall:

- when generating the value in the altSignatureValue extension, exclude the signature component and the altSignatureValue extension from the ACRL, and generate the digital signature over the remaining DER encoded ACRL using the algorithm specified in the altSignatureAlgorithm extension; and
- when generating the value in the **signature** component, the **altSignatureAlgorithm** and the **altSignatureValue** extensions shall be included in the DER encoding of the ACRL.

A privilege verifier that has not migrated to support alternative cryptographic algorithms and alternative digital signatures shall verify the native digital signature. The altSignatureAlgorithm and altSignatureValue extensions shall then be included in the DER encoding of the ACRL.

A privilege verifier that has migrated to support alternative cryptographic algorithms and alternative digital signatures shall verify the alternative digital signature. The **signature** component and the **altSignatureValue** extension shall then be excluded from the DER encoding of the ACRL. Thus, the privilege verifier shall decode the CRL and then re-DER-encode the same ACRL after the above modifications have been made, otherwise the validation of the alternative digital signature will fail even if valid.

# 15 Attribute authority, source of authority and certification authority relationship

The attribute authority (AA) and certification authority (CA) are logically completely independent. The creation and maintenance of "identity" can (and often should) be separated from the PMI. Thus the entire PKI, including CAs, may be existing and operational prior to the establishment of the PMI. The CA, although it is the source of authority (SOA) for identity within its domain, is not automatically the SOA for privilege. The CA, therefore, will not necessarily itself be an AA and, by logical implication, will not necessarily be responsible for the decision as to what other entities will be able to function as AAs.

The SOA is the entity that is trusted by a privilege verifier as the entity with ultimate responsibility for the assignment of a set of privileges. A resource may limit the SOA authority by trusting certain SOAs for specific functions (e.g., one for read privileges and a different one for write privileges). An SOA is itself an AA as it issues attribute certificates to other entities in which privileges are assigned to those entities. An SOA is analogous to a trust anchor in the PKI, in that a privilege verifier trusts attribute certificates signed by the SOA. In some environments there is a need for CAs to have tight control over the entities that can act as SOAs. This framework provides a mechanism for supporting that requirement. In other environments, that control is not needed and mechanisms for determining the entities that can act as SOAs in such environments may be outside the scope of this Specification.

This framework is flexible and can satisfy the requirements of many types of environments.

- a) In many environments, all privileges will be assigned directly to individual entities by a single AA, namely the SOA.
- b) Other environments may require support for the optional roles feature, whereby entities are issued attribute or public-key certificates that assign various roles to them. The privileges associated with the role are implicitly assigned to such entities. The role privileges may themselves be assigned in an attribute certificate issued to the role itself or through other means (e.g., locally configured).
- c) In some scenarios it might be required for an AA to issue privileges to a group of entities that share a common property, for example, a set of web servers or a team of people, rather than to a single entity.
- d) Another optional feature of this framework is the support of privilege delegation. If delegation is done, the SOA assigns privilege to an entity that is permitted to also act as an AA and further delegate the privilege. Delegation may continue through several intermediary AAs until it is ultimately assigned to an entity acting as an PMI end entity that cannot further delegate that privilege. The intermediary AAs may or may not also be able to act as privilege asserters for the privileges they delegate.
- e) When identity and/or privilege information is conveyed within the **subjectDirectoryAttributes** extension of a public-key certificate, the AA is then responsible for those aspects of the CA that relate to assigning identity and/or privilege information. The AA may either be a separate entity or and integrated part of the CA.
- f) Some environments, such as virtual organizations, may need to link together their individual PMIs to form a federated PMI. This requirement is known as recognition of authority in this Specification since one PMI (the local PMI) recognizes the authority of the SOA (and optionally the AAs) in the other PMI (the remote PMI) to have some control over the privilege management in the local PMI. Such recognition of authority may or may not be mutual between PMIs.

When attribute certificates point to public-key certificates for their issuers and holders, the PKI is used to authenticate holders (privilege asserters) and verify the digital signatures of the issuers.

Two delegation models are described in this Specification. The first delegation model is one where the privilege delegator is an AA that can issue attribute certificates delegating that privilege to others. The second model allows for an independent delegation service (DS) in which the entity issues attribute certificates on behalf of another AA (that may or may not be able to issue attribute certificates itself). This DS cannot itself act as a claimant for that privilege. The DS model is particularly relevant to environments that wish to maintain some central management over the set of privileges delegated within their domain. For example, a set of one or more DS servers performing delegation, rather than individual privilege holders, allows the total set of privileges delegated within an environment to be determined from a centralized facility and enables policy and management decisions to be modified accordingly. Two distinct deployment models are possible for DS servers. In one model, a privilege is assigned by an SOA to privilege holders and those holders are authorized to delegate that privilege to others. However, rather than issue the attribute certificates that delegate the privilege themselves, the privilege holder requests the DS to delegate that privilege on their behalf. The DS does not itself hold that privilege and therefore cannot act as a claimant for that privilege; however, the DS is authorized by the SOA to issue attribute certificates on behalf of other privilege holders. The second deployment model is similar to the first with the following exception. The DS is actually a holder that is assigned the privilege to be delegated, but the DS is not authorized to act as a claimant for the privilege, only as a delegator. In this case, the noAssertion extension must be set in the attribute certificate issued to the DS by the SOA. The DS is termed an indirect issuer.

In both deployment models, the SOA issues attributes/privileges to subordinate AAs. The AAs then request the DS to issue a subset of these privilege attributes to other holders. In the second deployment model, the DS can check that an AA is delegating within the overall scope set by the SOA; in the first deployment model, the DS cannot check and the privilege verifier will have to check that delegation was performed correctly.

Two recognition of authority (RoA) models are described in this Specification, static RoA and dynamic RoA. With static RoA, extra information is added into the local PMI policy that is loaded into the local policy decision point (PDP) prior to them making access control decisions for users who originate from the remote domain. No support for static RoA is provided in this Specification. With dynamic RoA, the local SOA issues new supplementary policy attribute certificates that add additional information to the current policy. Remote SOAs may also be recognized to issue supplementary policy attribute certificates for the local PDPs. In both cases, these new supplementary policy attribute certificates need to be read in by the local PDPs prior to them making access control decisions for requests from a user of the remote domain.

## 15.1 Privilege in attribute certificates

Entities may acquire privilege in two ways:

- An AA may unilaterally assign privilege to an entity through the creation of an attribute certificate (perhaps totally on its own initiative, or at the request of a third party). This attribute certificate may be stored in a publicly accessible repository and may subsequently be processed by one or more privilege verifiers to make an authorization decision. All of this may occur without the entity's knowledge or explicit action.
- Alternatively, an entity may request a privilege of an AA. Once created, this attribute certificate may be returned (only) to the requesting entity, which explicitly supplies it when requesting access to a protected resource.

Note that in both procedures the AA needs to perform its due diligence to ensure that the entity should really be assigned this privilege. This may involve some out-of-band mechanisms, analogous to the certification of an identity/key-pair binding by a CA.

The attribute certificate based PMI is suitable in environments where any one of the following is true:

- A different entity is responsible for assigning a particular privilege to a holder than for issuing public-key certificates to the same subject;
- there are a number of privilege attributes to be assigned to a holder, from a variety of authorities;
- the lifetime of a privilege differs from that of the holder's public-key certificate validity (generally the lifetime of privileges is much shorter); or
- the privilege is valid only during certain intervals of time which are asynchronous with that user's public-key validity or validity of other privileges.

# 15.2 Privilege in public-key certificates

In some environments, privilege may be put directly into public-key certificates (thereby reusing much of an already-established infrastructure), rather than issuing attribute certificates. In such cases, the privilege is included in the subjectDirectoryAttributes extension of the public-key certificate.

This mechanism is suitable in environments where one or more of the following are true:

- the lifetime of the privilege is aligned with that of the public-key included in the certificate;
- delegation of privilege is not permitted; or
- delegation is permitted, but for any one delegation, all privileges in the public-key certificate (in the subjectDirectoryAttributes extension) have the same delegation parameters and all extensions relevant to delegation apply equally to all privileges in the public-key certificate.

## 16 PMI models

# 16.1 General model

The general privilege management model consists of three entities: the object, the privilege asserter and the privilege verifier.

The object may be a resource being protected, for example, in an access control application. The resource being protected is referred to as the object. This type of object has methods which may be invoked (for example, the object may be a firewall which has an "Allow Entry" object method, or the object may be a file in a file system which has Read, Write,

and Execute object methods). Another type of object in this model may be an object that was signed in a non-repudiation application.

The privilege asserter is the entity that holds a particular privilege and asserts its privileges for a particular context of use.

The privilege verifier is the entity that makes the determination as to whether or not asserted privileges are sufficient for the given context of use.

The pass/fail determination made by the privilege verifier is dependent upon four things:

- privilege of the privilege asserter;
- privilege policy in place;
- current environment variables, if relevant; and
- sensitivity of the object method, if relevant.

The privilege of a privilege holder reflects the degree of trust placed in that holder, by the certificate issuer, that the privilege holder will adhere to those aspects of policy which are not enforced by technical means. This privilege is encapsulated in the privilege holder's attribute certificate(s) (or subjectDirectoryAttributes extension of its public-key certificate), which may be presented to the privilege verifier in the invocation request, or may be distributed by other means, such as via a directory. Codifying privilege is done through the use of the Attribute construct, containing an AttributeType and a SET OF AttributeValue. Some attribute types used to specify privilege may have very simple syntax, such as a single INTEGER or an OCTET STRING. Others may have more complex syntaxes. This Specification defines one simple privilege attribute type. Other examples are provided in Annex G.

The privilege policy specifies the degree of privilege which is considered sufficient for a given object method's sensitivity or context of use. The privilege policy needs to be protected for integrity and authenticity. A number of possibilities exist for conveying policy. At one extreme is the idea that policy is not really conveyed at all, but is simply defined and only ever kept locally in the privilege verifier's environment. At the other extreme is the idea that some policies are "universal" and should be conveyed to, and known by, every entity in the infrastructure. Between these extremes are many shades of variation. Schema elements for storing privilege policy information in a directory are defined in this Specification.

Privilege policy specifies the threshold for acceptance for a given set of privileges. That is, it defines precisely when a privilege verifier should conclude that a presented set of privileges is "sufficient" in order that it may grant access (to the requested object, resource, application, etc.) to the privilege asserter.

Syntax for the definition of privilege policy is not standardized in this Specification. Annex G contains a couple of examples of syntaxes that could be used for this purpose. However, these are examples only. Any syntax may be used for this purpose, including clear text. Regardless of the syntax used to define the privilege policy, each instance of privilege policy shall be uniquely identified. Object identifiers are used for this purpose.

# PrivilegePolicy ::= OBJECT IDENTIFIER

The environment variables, if relevant, capture those aspects of policy required for the pass/fail determination (e.g., time of day or current account balance) which are available through local means to the privilege verifier. Representation of environment variables is entirely a local matter.

The object method sensitivity, if relevant, may reflect attributes of the document or request to be processed, such as the monetary value of a funds transfer that it purports to authorize, or the confidentiality of a document's content. The object method's sensitivity may be explicitly encoded in an associated security label or in an attribute certificate held by the object method, or it may be implicitly encapsulated in the structure and contents of the associated data object. It may be encoded in one of a number of different ways. For instance, it may be encoded outside the scope of the PMI in the ITU-T X.411 label associated with a document, in the components of an EDIFACT interchange, or hard-coded in the privilege verifier's application. Alternatively, it may be done within the PMI, in an attribute certificate associated with the object method. For some contexts of use, no object method sensitivity is used.

There is not necessarily any binding relationship between a privilege verifier and any particular AA. Just as privilege holders may have attribute certificates issued to them by many different AAs, privilege verifiers may accept attribute certificates issued by numerous AAs, which need not be hierarchically related to one another, to grant access to a particular resource.

The attribute certificate framework can be used to manage privileges of various types and for a number of purposes. The terms used in this Specification, such as privilege asserter, privilege verifier, etc., are independent of the particular application or use.

#### 16.1.1 PMI in access control context

There is a standard framework for access control (Rec. ITU-T X.812 | ISO/IEC 10181-3) that defines a corresponding set of terms that are specific to the access control application. A mapping of the generic terms used in this Specification to those in the access control framework is provided here, to clarify the relationship between this model and this Specification.

Service request in this Specification corresponds to the 'access request' defined in the access control framework.

Privilege asserter in this Specification would be acting in the role of an 'initiator' in the access control framework.

Privilege verifier in this Specification would be acting in the role of an 'access control decision function (ADF)' in the access control framework.

Object method for which privilege is being asserted in this Specification would correspond to the 'target' defined in the access control framework.

Environmental variables in this Specification would correspond to the 'contextual information' in the access control framework.

Privilege policy discussed in this Specification could include 'access control policy', and 'access control policy rules' as defined in the access control framework.

This model allows a PMI to be overlaid fairly seamlessly on an existing network of resources to be protected. In particular, having the privilege verifier act as a gateway to a sensitive object method, granting or denying requests for invocation of that object method, enables the object to be protected with little or no impact to the object itself. The privilege verifier screens all requests and only those that are properly authorized are passed on to the appropriate object methods.

## 16.1.2 PMI in a non-repudiation context

There is a standard framework for non-repudiation (Rec. ITU-T X.813 | ISO/IEC 10181-4) which defines a corresponding set of terms that are specific to non-repudiation. A mapping of the generic terms used in this Specification to those in the non-repudiation framework is provided here, to clarify the relationship between this model and that Specification.

Privilege asserter in this Specification would be acting in the role of an 'evidence subject' or an 'originator' in the non-repudiation framework.

Privilege verifier in this Specification would be acting in the role of an 'evidence user' or a 'recipient' in the non-repudiation framework.

Object method for which privilege is being asserted in this Specification would correspond to the 'target' defined in the non-repudiation framework.

Environmental variables in this Specification would correspond to the date and time the evidence was generated or verified' in the non-repudiation framework.

Privilege policy discussed in this Specification could include 'non-repudiation security policy' in the non-repudiation framework.

## 16.2 Control model

The control model illustrates how control is exerted over access to the sensitive object method. There are five components of the model: the privilege asserter, the privilege verifier, the object method, the privilege policy, and environmental variables (see Figure 6). The privilege asserter has privilege; the object method has sensitivity. The techniques described here enable the privilege verifier to control access to the object method by the privilege asserter, in accordance with the privilege policy. Both the privilege and the sensitivity may be multi-valued parameters.

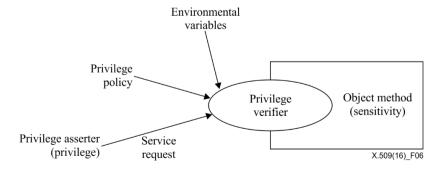


Figure 6 – Control model

The privilege asserter may be an entity identified by a public-key certificate, or an executable object identified by the digest of its disk image, etc.

## 16.3 Delegation model

In some environments there may be a need to delegate privilege; however, this is an optional aspect of the framework and is not required in all environments. There are four components of the delegation model: the privilege verifier, the SOA, other AAs and the privilege asserter (see Figure 7).

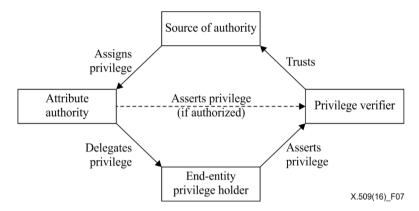


Figure 7 – Delegation model

As with environments where delegation is not used, the SOA is the initial issuer of attribute certificates that assign privilege to privilege holders. However, in this case the SOA authorizes the privilege holder to act as AA and further delegate that privilege to other entities through the issuance of attribute certificates that contain the same privilege (or a subset thereof). The SOA may impose constraints on the delegation that can be done (e.g., limit the path length, limit the name space within delegation can be done). Each of these intermediary AAs may, in attribute certificates that it issues to further privilege holders, authorize further delegation to be done by those holders also acting as AAs. A universal restriction on delegation is that no AA can delegate more privilege than it holds. A delegator may also further restrict the ability of downstream AAs.

When delegation is used, the privilege verifier trusts the SOA to delegate some or all of those privileges to holders, some of which may further delegate some or all of those privileges to other holders.

The privilege verifier trusts the SOA as the authority for a given set of privileges for the resource. If the privilege asserter's certificate is not issued by that SOA, then the privilege verifier shall locate a delegation path of certificates from that of the privilege asserter to one issued by the SOA. The validation of that delegation path includes checking that each AA had sufficient privileges and was duly authorized to delegate those privileges.

For the case in which privileges are conveyed by means of attribute certificates, the delegation path is distinct from the certification path used to validate the public-key certificates of the entities involved in the delegation process. However, the quality of authenticity offered by the public-key certificate validation process shall be commensurate with the sensitivity of the object method that is being protected.

A delegation path shall either consist completely of attribute certificates or completely of public-key certificates. A delegator that obtains its privilege in an attribute certificate may only delegate, if authorized, by issuance of subsequent attribute certificates. Similarly, a delegator that obtains its privilege in a public-key certificate, if authorized, may only delegate by issuance of subsequent public-key certificates. Only entities acting as AAs may delegate privilege. Entities acting as PMI end entities cannot.

### 16.4 Group assignment model

In some scenarios it might be required for an AA to issue privileges to a group of entities that share a common property, for example, a set of web servers or a team of people, rather than to a single entity. This is achieved by assigning a group attribute certificate to the group.

There are two ways of identifying the members of a group who are assigned a group attribute certificate. These methods are called direct group naming and group role naming.

## 16.4.1 Direct group naming

In direct group naming, the **holder** component of the group attribute certificate shall take the **entityName** option, and the **directoryName** of **GeneralName** shall name a subtree in the DIT. Each entry in the subtree is assigned the attribute(s) in this group attribute certificate.

### 16.4.2 Group role naming

In group role naming, the members of the group are identified by the attributes that they hold, such attributes being assigned to them in role assignment attribute certificates. In group role naming, the holder component of the group attribute certificate takes the entityName option and holds the role(s) of the group members who are being assigned the attributes in this group attribute certificate. The GeneralNames should contain a single GeneralName containing a directoryName with a single relative distinguished name (RDN), whose attribute type is the role attribute defined in clause 16.5.1. If roleAuthority in the role attribute is present, this identifies the attribute authorities who are responsible for issuing the role assignment certificates to holders who are members of this group. If roleAuthority is absent from the role attribute, the identity of the responsible AAs to issue the role assignment certificates shall be determined through means outside this Specification. The roleName component of the role attribute identifies the role(s) of the group who are being assigned the attributes in this group attribute certificate.

NOTE 1 – Group role naming allows attribute based role assignments, role mappings and role hierarchies to be defined, by specifying that members of other (more powerful) roles are assigned the roles of this group attribute certificate.

NOTE 2 — Where the role in the **holder** component is the same as the role in the **attributes** component of this group attribute certificate, this is delegation of authority from the issuer of the group attribute certificate to the **roleAuthority** in the **role** attribute. However, a much simpler way of achieving the same effect is to use the **roleAuthority** as the holder.

#### 16.5 Roles model

Roles provide a means to indirectly assign privileges to individuals. Individuals are issued role assignment certificates that assign one or more roles to them through an instance the role attribute type contained in the certificate. Specific privileges are assigned to a role name through role specification certificates, rather than to individual privilege holders through attribute certificates. This level of indirection enables, for example, the privileges assigned to a role to be updated, without impacting the certificates that assign roles to individuals. Role assignment certificates may be attribute certificates or public-key certificates. Role specification certificates may be attribute certificates, but not public-key certificates. If role specification certificates are not used, the assignment of privileges to a role may be done through other means (e.g., may be locally configured at a privilege verifier).

The following are all possible:

- any number of roles can be defined by any AA;
- the role itself and the members of a role can be defined and administered separately, by different AAs;
- role membership, just as any other privilege, may be delegated; and
- roles and membership may be assigned any suitable lifetime.

If the role assignment certificate is an attribute certificate, the role attribute is contained in the attributes component of the attribute certificate. If the role assignment certificate is a public-key certificate, the role attribute is contained in the subjectDirectoryAttributes extension. In the latter case, any additional privileges contained in the public-key certificate are privileges that are directly assigned to the public-key certificate subject, not privileges assigned to the role.

Thus, a privilege asserter may present a role assignment certificate to the privilege verifier demonstrating only that the privilege asserter has a particular role (e.g., "manager", or "purchaser"). The privilege verifier may know *a priori*, or may have to discover by other means, the privileges associated with the asserted role in order to make a pass/fail authorization decision. The role specification attribute certificate can be used for this purpose.

A privilege verifier needs to have an understanding of the privileges specified for the role. The assignment of those privileges to the role may be done within the PMI in a role specification attribute certificate or outside the PMI (e.g., locally configured). If the role privileges are asserted in a role specification attribute certificate, mechanisms for linking that certificate with the relevant role assignment attribute certificate for the privilege asserter are provided in this Specification. A role specification attribute certificate cannot be delegated to any other entity. The issuer of the role assignment certificate may be independent of the issuer of the role specification certificate and these may be administered (expired, revoked, and so on) entirely separately. The same certificate (attribute certificate or public-key certificate) can be a role assignment certificate, as well as contain assignment of other privileges directly to the same individual. However, a role specification attribute certificate shall be a separate certificate.

NOTE – The use of roles within an authorization framework can increase the complexity of path processing, because such functionality essentially defines another delegation path which needs to be followed. The delegation path for the role assignment certificate may involve different AAs and may be independent of the AA that issued the role specification certificate.

#### 16.5.1 Role attribute type

The specification of privilege attribute types is generally an application-specific issue that is outside the scope of this Specification. The single exception to this is an attribute defined here for the assignment of a holder to a role. The specification of values for the role attribute is outside the scope of this Specification.

```
role ATTRIBUTE ::= {
  WITH SYNTAX RoleSyntax
  ID         id-at-role }

RoleSyntax ::= SEQUENCE {
  roleAuthority [0] GeneralNames OPTIONAL,
  roleName     [1] GeneralName,
  ... }
```

An attribute of this privilege attribute type may be used to populate the **attributes** component of a role assignment certificate or to populate the **holder** component of a role specification or group attribute certificate, or both.

If the role assignment certificate is a public-key certificate rather than an attribute certificate, the role attribute may be used to populate the subjectDirectoryAttributes extension of that public-key certificate.

When the role attribute is used to populate the attributes component of a role assignment attribute certificate, the roleAuthority, if present, identifies the recognized authority that is responsible for issuing the role specification attribute certificate. If there are multiple occurrences of GeneralName, they shall all be alternative names for the same authority.

If roleAuthority is present, and a privilege verifier uses a role specification certificate to determine the privileges assigned to the role, at least one of the names in roleAuthority shall be present in the issuer component of that role specification attribute certificate. If the privilege verifier has used means other than a role specification attribute certificate to determine the privileges assigned to the role, mechanisms to ensure that those privileges were assigned by an authority named in this component are outside the scope of this Specification.

If roleAuthority is absent, the identity of the responsible authority shall be determined through other means. The roleSpecCertIdentifier extension in a role assignment certificate is one way to achieve this binding, in the case where a role specification certificate was used to assign privileges to the role.

The **roleName** component identifies the role to which the holder of this role assignment attribute certificate is assigned. If a privilege verifier uses a role specification certificate to determine the privileges assigned to that role, this role name shall also appear in the **holder** component of the role specification attribute certificate.

When the role attribute is used to populate the holder component of a group attribute certificate, the roleAuthority, if present, identifies the recognized authorities that are responsible for issuing role assignment certificates to holders who are members of the group being assigned the attributes in this group attribute certificate. If roleAuthority is absent, the identity of the responsible authorities to issue the role assignment certificates shall be determined through other means. The roleName component identifies the role(s) of the group of holders who are being assigned the attributes in this group attribute certificate. This roleName shall also appear in the attributes component of the role assignment certificates of the group of holders who are being assigned the attributes in this group attribute certificate. Where more than one role value is present in roleName, a group member must be assigned all the role values (in one or more role assignment certificates) in order to be assigned the attributes in this group attribute certificate.

When the role attribute is used to populate both the holder component and the attributes component, this is a role mapping attribute certificate.

# 16.6 Recognition of Authority Model

Figure 8 shows the control model for a single domain PMI.

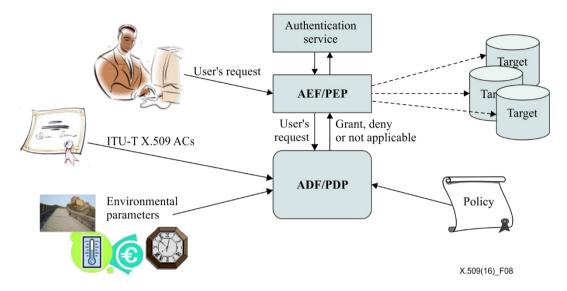


Figure 8 - The control model for a single domain PMI

The PMI policy contains information that directs the PDP in making its access control decisions. This information typically includes data about the trusted SOA, the delegation rules, which attributes are known and used, and which privileges are needed to gain access to which resources, etc. The policy information may be statically configured into the PDP, or may be dynamically obtained, for example, by passing a protected privilege policy attribute certificate to the PDP.

In order to support federations between organizations, and the construction of dynamic virtual organizations, it is essential that PMIs can be plugged together, so that attribute certificates issued in one domain can be used effectively in another PMI domain to gain access to its resources. Otherwise, the second PMI domain will have to issue another set of attribute certificates to the users of the first domain. This is both inefficient and cumbersome for the users to manage.

Recognition of Authority is the feature that will facilitate the rapid integration of PMIs from different domains into a single federated PMI.

In Figure 9, the user, who is a member of the TopLeft domain, wishes to access the resources of the BottomRight domain. He or she might contact the BottomRight domain directly, or his or her request may be relayed by the gatekeeper (AEF/PEP) in the TopLeft domain. Either way, the PDP in the BottomRight domain needs to understand the attribute certificates issued by the TopLeft domain, and the BottomRight policy needs to tell the BottomRight PDP whether they are sufficient to grant access to the requested resource or not.

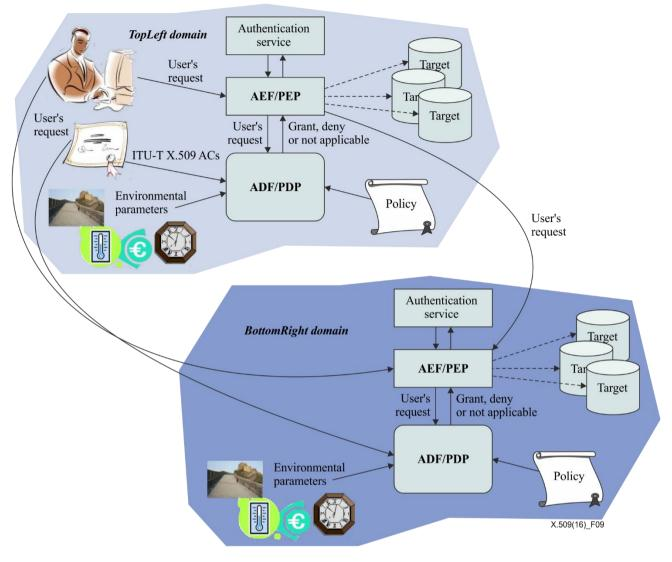


Figure 9 - Two federated PMI domains

The SOA in the trusting (local) domain (e.g., the BottomRight domain) needs to update its policy so that the SOA of the remote domain (e.g., the TopLeft domain) becomes trusted or recognized. The local policy can be updated in (at least) one of two ways:

- a) statically, by adding extra information into the policy that is loaded into the local PDP prior to it making access control decisions:
- b) dynamically, by issuing a new supplementary policy that adds additional information to the current policy. This dynamic addition to the local policy could be by the local SOA issuing a policy attribute certificate to the remote SOA or by the local SOA issuing an administrative role attribute certificate to the remote SOA so that the remote SOA may issue its own policy attribute certificate. In both cases, these need to be read in by the local PDP prior to validating a request from a user of the remote domain.

When the local SOA issues a policy attribute certificate to the remote SOA, it may be as follows:

- the holder component identifies the SOA of the remote domain;
- the issuer component identifies the local SOA;
- the attributes of the attribute certificate are the union of all the privilege attributes that the remote SOA is trusted to issue. If any of these privilege attributes are newly defined roles, then new role specification attribute certificates may also need to be issued;
- basicAttConstraints extension is included with authority set to TRUE to indicate that the remote
   SOA is an AA. Path length constraint (pathLenConstraint) is set as appropriate to indicate the length of the delegation chain that is allowed in the remote domain;

- holderNameConstraints may be set to limit the name forms and namespaces in which the remote SOA can assign privilege attributes to users;
- allowedAttributeAssignments may be set to further constrain which groups of remote holders can
  be assigned which sets of privilege attributes;
- attributeMappings may be set to inform the local PDPs which remotely assigned attributes should be considered equal to which locally assigned attributes.

When the local SOA issues an administrative role attribute certificate to the remote SOA, it may work as follows:

- 1) The local SOA defines an administrative role for the local domain and the permissions that may be administered by this administrative role. This may be defined in a role specification attribute certificate in which the holder is the administrative role and the attribute is the permission attribute (defined in clause 16.8.1 below). The set of permissions for an administrative role is called the administrative scope of an administrative role. These permissions may also be assigned to local roles, so that users with these local roles will inherit these permissions. Issuing an administrative role specification attribute certificate allows remote administrators to learn their administrative scope.
- 2) The local SOA delegates this administrative role to the remote SOA by issuing a role-assignment attribute certificate to the remote SOA containing the assigned administrative role. The remote SOA may also be allowed to delegate the administrative role to other administrators in the remote domain, as determined by pathLenConstraint in the basicAttConstraints extension in the role-assignment attribute certificate.
- 3) The remote SOA (or subordinate AA) that has been assigned this administrative role is now recognized as an entity able to issue two types of delegated-policy attribute certificate, either a delegated-role specification attribute certificate or a delegated attribute mapping attribute certificate. In a delegated-role-specification attribute certificate, the remote SOA (or AA) directly assigns the permissions from the administrative scope to new remotely defined attributes as described below. In a delegated attribute mapping attribute certificate, new remotely defined attributes are mapped into existing local roles as described below.
- 4) In order to ensure that the remote SOA (or AA) cannot overstep its delegated authority, the authorization system has to validate that the privileges stated or implied by a delegated policy attribute certificate lie within the administrative scope defined for the administrative role. If they do, the delegated policy attribute certificate is accepted, and its policy rules become dynamically incorporated into the local SOA's policy. If they do not, the delegated policy attribute certificate is rejected, and its policy rules will be ignored.

A delegated role specification attribute certificate comprises:

- the holder is the newly specified remote role;
- the issuer component identifies the remote SOA (or AA) of the remote domain that issued this attribute certificate;
- the attributes of the attribute certificate are the privileges that will be assigned to users in the remote domain who are assigned the remote role;
- holderNameConstraints may be set to limit the name forms and namespaces of the users which may
  be assigned these privilege attributes;
- allowedAttributeAssignments may be set to further constrain which groups of remote holders can
  be assigned which sets of remotely defined privilege attributes.

A delegated attribute mapping policy attribute certificate comprises:

- the **holder** and the **issuer** components identify the remote SOA (or AA) of the remote domain that issued this attribute certificate;
- the attributes component is null;
- holderNameConstraints may be set to limit the name forms and namespaces of the users which may
  be assigned these privilege attributes;
- allowedAttributeAssignments may be set to further constrain which groups of remote holders can be assigned which sets of privilege attributes;
- attributeMappings is set to inform the PDP which remotely assigned attributes should be considered
  equal to which locally assigned attributes.

The remote SOA will subsequently issue privilege attribute within attribute certificates to end users and/or to AAs in its domain. Whether the remote AAs are trusted or not, and if trusted, the number of AAs that are allowed in a delegation chain, may be set by the pathLenConstraint in the attribute certificate issued to the remote SOA. The privilege attributes in the attribute certificates issued by the remote SOA may contain either:

- permissions that are understood by the PDPs in the local domain; or
- roles which may or may not be understood by the PDPs in the local domain.

When an attribute certificate contains roles that are not understood by the local PDPs, the latter must know how to map these unknown roles into local permissions. This can be achieved in at least one of four ways. If the local SOA knows what these roles are likely to be prior to recognizing the remote SOA, then if it issues a policy attribute certificate to the remote SOA an attribute mapping extension can be placed in the policy attribute certificate issued to the remote SOA, or alternatively attribute mapping rules can be added into the policy loaded by the local PDP. If the remote roles are not known prior to recognizing the remote SOA, the remote SOA will need to either issue an attribute mapping policy attribute certificate or place the attribute mapping extension in the attribute certificates that it issues to its users.

If the remote SOA issues an attribute mapping policy attribute certificate, this should contain:

- a holder and issuer name which is that of the remote SOA:
- the attributes component shall be an empty sequence;
- attributeMappings extension set to describe the attribute mappings.

NOTE – A remote SOA should not issue an attribute mapping attribute certificate in which both the holder and attributes are roles, since this type of attribute mapping should be issued by the local SOA only.

This attribute mapping policy attribute certificate needs to be made available to the local PDPs at decision time. This can be done by either storing the policy attribute certificate in the directory entry of the remote SOA and giving the local PDPs read access to it (the pull model) or by including the policy attribute certificate in the set of attribute certificates presented by the remote user when accessing the local resource (the push model).

## 16.7 XML privilege information attribute

The specification of privileges is generally an application-specific issue that is outside the scope of this Specification. While this attribute does not define any specific privilege information, it provides a container attribute in which XML-encoded privileges can be conveyed in attribute certificates.

```
xmlPrivilegeInfo ATTRIBUTE ::= {
   WITH SYNTAX UTF8String --contains XML-encoded privilege information
   ID id-at-xMLPrivilegeInfo }
```

The XML schema for the role attribute type can be defined either with ASN.1 or with XML Schema Definition (XSD).

The XML contained within the UTF8String needs to be self-identifying.

The following is an ASN.1 schema defining an XML role attribute type. It is followed by an XSD specification for the same attribute type, and by an example XML instance. The example instance is a valid instance for both the ASN.1 and the XSD schema instances, and can be validated by either ASN.1 or XSD tools.

The example schema defines a role attribute with an ID, an issuing authority and the name of the role.

<element name="authorities">

<complexType>

complexType>
 <sequence>

An example of an instance conforming to the above schema definitions, that would be a value of the **xMLPrivilegeInfo** attribute type would be:

## 16.8 Permission attribute and matching rule

#### 16.8.1 Permission attribute

This attribute defines a general permission, which is an operation on an object, e.g., a read operation on a file object. The specification of values for the operations or objects is outside the scope of this Specification. Note that the names of both operations and objects are case sensitive.

An attribute of the **permission** attribute type is intended to be used to populate the **attributes** component of an attribute certificate and is not intended for storing as an attribute of a directory entry.

## 16.8.2 Dual string matching rule

The dualStringMatch matching rule is a case sensitive matching rule and is defined as follows:

```
dualStringMatch MATCHING-RULE ::= {
   SYNTAX DualStringSyntax
   ID id-mr-dualStringMatch }
```

The dualStringMatch matching rule performs a case sensitive comparison for equality between a pair of presented strings and an attribute value of type DualStringSyntax, in which the first presented string is the operation and the second presented string is the object.

## 17 Attribute certificate and attribute certificate revocation list extensions

The following certificate extensions may be included in certificates for the purposes of privilege management. Along with the definition of the extensions themselves, the rules for certificate types in which the extension may be present are also provided.

With the exception of the SOA identifier extension, any of the extensions that may be included in a public-key certificate shall only be included if that public-key certificate is one that assigns privilege to its subject (i.e., the subjectDirectoryAttributes extension shall be present). If any of these extensions is present in a public-key certificate, that extension applies to all privileges present in the subjectDirectoryAttributes extension.

Revocation lists used to publish revocation notices for attribute certificates may contain any CRL or CRL entry extension as defined for use in CRLs in Section 2 of this Specification. There are also public-key certificate extensions that are

applicable for attribute certificates. How such extensions are to be included in attribute certificates and ACRLs, is specified in this clause.

This clause specifies extensions in the following areas:

- a) Basic privilege management: These certificate extensions convey information relevant to the assertion of a privilege.
- b) Privilege revocation: These certificate extensions convey information regarding the location of revocation status information.
- c) Source of authority (SOA): These certificate extensions relate to the trusted source of privilege assignment by a verifier for a given resource.
- d) Roles: These certificate extensions convey information regarding the location of related role specification certificates.
- e) Delegation: These certificate extensions allow constraints to be set on the subsequent delegation of assigned privileges.
- f) Recognition of authority: These certificate extensions allow PMIs to be federated together.

# 17.1 Basic privilege management extensions

## 17.1.1 Requirements

The following requirements relate to basic privilege management:

- a) Issuers need to be able to place constraints on the time during which a privilege can be asserted.
- b) Issuers need to be able to target attribute certificates to specific servers/services.
- c) It may be necessary for issuers to convey information intended for display to privilege asserters and/or privilege verifiers using the certificate.
- d) Issuers may need to be able to place constraints on the privilege policies with which the assigned privilege can be used.
- e) Issuers may need to be able to issue an attribute certificate that can only be asserted once within its lifetime.
- f) Issuers may need to be able to issue privilege attributes to a group of entities that share a common property.

### 17.1.2 Basic privilege management extension

The following extensions are defined:

- a) Time specification;
- b) Targeting information;
- c) User notice;
- d) Acceptable privilege policies;
- e) Indirect issuer;
- f) Single use;
- g) Group attribute certificate.

# 17.1.2.1 Time specification extension

# 17.1.2.1.1 Time specification extension definition

The time specification extension can be used by an AA to restrict the specific periods of time during which the privilege, assigned in the certificate containing this extension, can be asserted by the privilege holder. For example, an AA may issue a certificate assigning privileges which can only be asserted between Monday and Friday and between the hours of 9:00 a.m. and 5:00 p.m.. Another example, in the case of delegation, might be a manager delegating the signing authority to a subordinate for the time that the manager will be away on vacation.

This extension is defined as follows:

This extension may be present in attribute certificates or in public-key certificates with the subjectDirectoryAttributes extension issued to entities that may act as privilege asserters. This extension shall

not be included in public-key certificates that contain the **sOAldentifier** extension or in attribute certificates issued to entities acting as AAs that may not also act as privilege asserters.

If this extension is present in an attribute certificate issued to an entity acting as an AA, it applies only to that entity's assertion of the privileges contained in the attribute certificate. It does not impact the time period during which the AA is able to issue attribute certificates.

Because this extension is effectively specifying a refinement on the validity period of the certificate that contains it, this extension shall be flagged as critical (i.e., the issuer, by including this extension, is explicitly defining the privilege assignment to be invalid outside the time specified).

If this extension is present, but not understood by the privilege verifier, the certificate shall be considered invalid.

### 17.1.2.1.2 Time specification matching rule

The time specification matching rule compares for equality a presented value with an attribute value of type AttributeCertificate.

```
timeSpecificationMatch MATCHING-RULE ::= {
   SYNTAX    TimeSpecification
   ID     id-mr-timeSpecMatch }
```

This matching rule returns TRUE if the attribute/public-key certificate as stored in a directory contains the **timeSpecification** extension and if components that are present in the presented value match the corresponding components of the stored attribute/public-key certificate **timeSpecification** extension.

## 17.1.2.2 Targeting information extension

The targeting information extension enables the targeting of an attribute certificate to a specific set of servers/services. An attribute certificate that contains this extension should only be usable at the specified servers/services.

This extension is defined as follows.

```
targetingInformation EXTENSION ::= {
 SYNTAX
          SEQUENCE SIZE (1..MAX) OF Targets
 IDENTIFIED BY id-ce-targetingInformation }
Targets ::= SEQUENCE SIZE (1..MAX) OF Target
Target ::= CHOICE {
 targetName [0]
                  GeneralName,
 targetGroup [1] GeneralName,
 targetCert [2] TargetCert,
TargetCert ::= SEQUENCE {
  targetCertificate IssuerSerial,
 targetName
                    GeneralName OPTIONAL,
 certDigestInfo
                    ObjectDigestInfo OPTIONAL }
```

The **Target** data type has the following three alternatives:

- a) The targetName alternative shall provide the name of target servers/services for which the containing attribute certificate is targeted.
- b) The targetGroup alternative shall provide the name of a target group for which the containing attribute certificate is targeted. How the membership of a target within a targetGroup is determined is outside the scope of this Specification.
- The targetCert alternative shall identify target servers/services by reference to their certificate.

This extension may be present in attribute certificates issued by AAs, including SOAs, to entities that may act as privilege asserters, including other AAs and end entities. This extension shall not be included in public-key certificates or in attribute certificates issued to AAs that may not also act as privilege asserters.

If this extension is present in an attribute certificate issued to an entity that is an AA, it applies only to that entity's assertion of the privileges contained in the attribute certificate. It does not impact the AA ability to issue certificates.

This extension shall always be flagged as critical.

If this extension is present, but the privilege verifier is not among those specified, the attribute certificate should be considered invalid.

If this extension is not present, then the attribute certificate is not targeted and may be accepted by any server.

#### 17.1.2.3 User notice extension

The user notice extension enables an AA to include a notice that should be displayed to the holder, when asserting their privilege, and/or to a privilege verifier when making use of the attribute certificate containing this extension.

This extension is defined as follows:

This extension may be present in attribute certificates or in public-key certificates with the **subjectDirectoryAttributes** extension issued to entities that may act as privilege asserters. This extension shall not be included in public-key certificates that contain the **soAldentifier** extension or in attribute certificates issued to entities acting as AAs that may not also act as privilege asserters.

If this extension is present in a certificate issued to an entity that is an AA, it applies only to that entity's assertion of the privileges contained in the certificate. It does not impact the AA ability to issue attribute certificates.

This extension may, at the option of the certificate issuer, be either flagged as critical or as non-critical.

If this extension is flagged as critical, the user notices shall be displayed to a privilege verifier each time a privilege is asserted. If the privilege asserter supplies the attribute certificate to the privilege verifier (i.e., the privilege verifier does not retrieve it directly from a repository), the user notices shall also be displayed to the privilege asserter.

If this extension is flagged as non-critical, the privilege asserted in the certificate may be granted by a privilege verifier regardless of whether or not the user notices were displayed to the privilege asserter and/or privilege verifier.

The UserNotice data type is defined in IETF RFC 5280 and provided here for easy reference:

# 17.1.2.4 Acceptable privilege policies extension

The acceptable privilege policies extension is used to constrain the assertion of the assigned privileges for use with a specific set of privilege policies.

This extension is defined as follows:

```
AcceptablePrivilegePoliciesSyntax ::= SEQUENCE SIZE (1..MAX) OF PrivilegePolicy
```

This extension may be present in attribute certificates or in public-key certificates with the **subjectDirectoryAttributes** extension issued to entities that may act as privilege asserters. If this extension is contained in a public-key certificate it relates only to the subject's ability to act as a privilege asserter for the privileges contained in the **subjectDirectoryAttributes** extension.

If present, this extension shall be flagged as critical.

If this extension is present and the privilege verifier understands it, the privilege verifier shall ensure that the privilege policy that these privileges are being compared to is one of those identified in this extension.

If this extension is present, but not understood by the privilege verifier, the certificate shall be considered invalid.

### 17.1.2.5 Single use extension

In some scenarios, an AA may wish to issue an attribute certificate that can only be asserted once to a privilege verifier within the lifetime of the attribute certificate. The **singleUse** extension is defined as follows:

```
singleUse EXTENSION ::= {
   SYNTAX          NULL
   IDENTIFIED BY id-ce-singleUse }
```

This extension may be present in end-entity attribute certificates issued by AAs and SOAs. This extension shall not be included in public-key certificates or in attribute certificates issued to AAs.

This extension shall always be flagged as critical.

Any privilege verifier that accepts a **singleUse** attribute certificate should keep a record of at least the issuer and serial number of the attribute certificate, until after the expiry date of the attribute certificate in order to ensure that the holder cannot use the attribute certificate again. Ideally, all privilege verifiers for which the attribute certificate is valid should have a coordination capability to ensure that the holder is not able to use the **singleUse** certificate with multiple privilege verifiers. Alternatively, the issuer of the **singleUse** attribute certificate should include a **targetingInformation** extension in the attribute certificate to limit the privilege verifier at which the attribute certificate is valid.

#### 17.1.2.6 Group attribute certificate extension

In some scenarios it might be required for an AA to issue an attribute certificate to a group of entities that share a common property, for example, a set of web servers or a team of people, rather than to a single entity. Each group attribute certificate may be flagged as such by adding the group attribute certificate extension into the attribute certificate.

```
groupAC EXTENSION ::= {
   SYNTAX          NULL
   IDENTIFIED BY id-ce-groupAC }
```

This extension may be flagged as critical or as non-critical. This extension shall only be added to end-entity attribute certificates, and not to AA attribute certificates or to public-key certificates.

## 17.1.2.7 Authority key identifier extension

### 17.2 Privilege revocation extensions

### 17.2.1 Requirements

The following requirements relate to the revocation of attribute certificates:

- a) In order to control ACRL sizes, it may be necessary to assign subsets of the set of all certificates issued by one AA to different ACRLs.
- b) Attribute certificate issuers need to be able to indicate, in an attribute certificate, that no revocation information is available for that attribute certificate.

## 17.2.2 Privilege revocation extensions

## 17.2.2.1 Use of CRL distribution points extension as ACRL extension

The CRL distribution points extension is defined in clause 9.6.2.1 for use in public-key certificates. This extension may also be included in an attribute certificate. It may be present in attribute certificates issued to entities acting as AAs, including SOAs, as well as attribute certificates issued to entities acting ad PMI end entities.

If present in an attribute certificate, a privilege verifier shall process this extension in exactly the same manner as described for a relying party in clause 9.6.2.1 for public-key certificates by substituting public-key certificate, CA and CRL by attribute certificate, AA and ACRL, respectively.

### 17.2.2.2 AA issuing distribution point extension

This ACRL extension identifies the ACRL distribution point for attribute certificates for this particular ACRL, and indicates if the ACRL is indirect or if it is limited to covering only a subset of the revocation information. The limitation may be based on a subset of the attribute certificate population or on a subset of revocation reasons. The ACRL is signed by the ACRL issuer's private key – ACRL distribution points do not have their own key pairs. However, for an ACRL distributed via a directory, the ACRL is stored in the entry of the CRL distribution point, which may not be the directory entry of the ACRL issuer. If the issuing distribution point extension, the AA issuing distribution point extension, and the CRL scope extension are all absent, the ACRL shall contain entries for all revoked unexpired attribute certificates issued by the ACRL issuer.

After an attribute certificate appears on an ACRL, it may be deleted from a subsequent ACRL after the attribute certificate's expiry.

This extension is defined as follows:

```
aAissuingDistributionPoint EXTENSION ::= {
                 AAIssuingDistPointSyntax
 SYNTAX
 IDENTIFIED BY id-ce-aAissuingDistributionPoint }
AAIssuingDistPointSyntax ::= SEQUENCE {
 distributionPoint
                              [0] DistributionPointName OPTIONAL,
 onlySomeReasons
                              [1]
                                   ReasonFlags OPTIONAL,
 indirectCRL
                              [2]
                                   BOOLEAN DEFAULT FALSE,
 containsUserAttributeCerts [3]
                                  BOOLEAN DEFAULT TRUE.
 containsAACerts
                              [4] BOOLEAN DEFAULT TRUE,
                              [5] BOOLEAN DEFAULT TRUE,
 containsSOAPublicKeyCerts
  ... }
```

The distributionPoint component contains the name of the distribution point in one or more name forms. If onlySomeReasons is present, the ACRL only contains revocations for attribute certificates for the identified reason or reasons; otherwise, the ACRL contains revocations for all reasons.

If indirectCRL is TRUE, then the ACRL may contain revocation notifications for attribute certificates from AAs other than the issuer of the ACRL. The particular AA responsible for each entry is as indicated by the certificate issuer ACRL entry extension in that entry or in accordance with the defaulting rules described in clause 17.2.2.3. In such an ACRL, it is the responsibility of the ACRL issuer to ensure that the ACRL is complete in that it contains all revocation entries, consistent with containsUserAttributeCerts, containsAACerts, containsSOAPublicKeyCerts and onlySomeReasons indicators, from all AAs that identify this ACRL issuer in their attribute certificates.

If containsUserAttributeCerts is TRUE, the ACRL contains revocations for end-entity attribute certificates. If containsAACerts is TRUE, the ACRL contains revocations for attribute certificates issued to subjects that are themselves AAs.

If containsSOAPublicKeyCerts is TRUE, the ACRL contains revocations for public-key certificates issued to an entity that is an SOA for the purposes of privilege management (i.e., attribute certificates that contain the SOAIdentifier extension). For ACRLs distributed via a directory, the following rules apply. If the ACRL is a dACRL, it shall be distributed via the deltaRevocationList attribute of the associated distribution point or, if no distribution point is identified, via an attribute of type aDeltaRevocationList of the ACRL issuer entry, regardless of the settings for certificate types covered by the ACRL. Unless the ACRL is a dACRL:

- an ACRL that does not contain an issuingDistributionPoint extension which has only containsAACerts and/or containsSOAPublicKeyCerts set to TRUE shall be distributed via the attributeAuthorityRevocationList attribute of the associated distribution point or, if no distribution point is identified, via the attributeAuthorityRevocationList attribute of the CRL issuer entry;
- an ACRL that does not contain an issuingDistributionPoint extension which has containsUserAttributeCerts set to TRUE (with or without containsAACerts and/or containsSOAPublicKeyCerts also set) shall be distributed via the attributeCertificateRevocationList attribute of the associated distribution point or, if no distribution point is identified, via the attributeCertificateRevocationList attribute of the ACRL issuer entry;
- an ACRL which contains an issuingDistributionPoint extension shall be distributed as specified in clause 9.6.2.2.

This extension shall always be flagged as critical. A privilege verifier that does not understand this extension cannot assume that the ACRL contains a complete list of revoked certificates of the identified authority. CRLs not containing critical extensions shall contain all current CRL entries for the issuing authority, including entries for all revoked endentity certificates and authority certificates.

NOTE – The means by which revocation information is communicated by authorities to ACRL issuers is beyond the scope of this Specification.

If an authority publishes a ACRL with the **containsAACerts** component set to TRUE and the **containsUserAttributeCerts** not set to TRUE, then the authority shall ensure that all AA certificates covered by this CRL contain the **basicAttConstraints** extension.

If an authority publishes an ACRL with contains **SOAPublicKeyCerts** set to **TRUE**, then the authority shall ensure that all SOA certificates covered by this ACRL contain the **SOAIdentifier** extension.

#### 17.2.2.3 Use of certificate issuer extension

The certificate issuer extension is defined in clause 9.6.2.3 for use in indirect CRLs. This extension may also be included in indirect ACRLs.

The procedure in clause 9.6.2.3 applies by replacing issuing distribution point extension, CRL and CA with AA issuing distribution point extension, ACRL and AA, respectively.

#### 17.2.2.4 Use of delta CRL indicator extension

The delta CRL indicator extension is defined in clause 9.6.2.4 for use in a dCRL to an CRL and may also be used in a dACRL to an ACRL.

The procedure specified in clause 9.6.2.4 shall be followed by replacing public-key certificate, CA, CRL and dCRL with attribute certificate, AA, ACRL and dACRL, respectively.

## 17.2.2.5 Use of base update extension

This extension shall be used as specified in clause 9.6.2.5 by replacing dCRLs with dACRLs.

#### 17.2.2.6 Use of freshest CRL extension

The freshest CRL extension is defined in clause 9.6.2.6 for use in a dCRL. It may also be used for a dACRL.

The procedure specified in clause 9.6.2.6 shall be followed by replacing public-key certificate, CA, CRL, dCRL and relying party with attribute certificate, AA, ACRL, dACRL and privilege verifier, respectively.

#### 17.2.2.7 No revocation information available extension

In some environments (e.g., where attribute certificates are issued with very short validity periods), there may not be a need to revoke attribute certificates. An AA may use this extension to indicate that revocation status information is not provided for this attribute certificate. This extension is defined as follows:

This extension may be present in attribute certificates issued by AAs, including SOAs, to entities acting as PMI end entities. This extension shall not be included in public-key certificates or in attribute certificates issued to AAs.

This extension shall always be flagged as non-critical.

If this extension is present in an attribute certificate, a privilege verifier need not seek revocation status information.

### 17.2.2.8 Use of CRL number extension for ACRL

This ACRL extension conveys a monotonically increasing sequence number for each ACRL issued by a given ACRL issuer through a given ACRL directory attribute (see clauses 19.2.4 to 19.2.6) or ACRL distribution point. It allows a privilege verifier to detect whether ACRLs issued prior to the one being processed were also seen and processed. This extension syntax is as defined in clause 9.5.2.1.

This extension shall always be flagged as non-critical.

NOTE - The extension defined here is relevant for both CRLs and ACRLs). Only ACRL aspects are considered here. For CRL aspects, see clause 9.5.2.1.

#### 17.2.2.9 Use of status referral extension for ACRL

The status referral extension is defined in 9.5.2.2 for use in CRLs. This extension may also be used in ACRLs.

The procedure specified in 9.5.2.2 also applies here by replacing public-key certificate, CRL and relying party with attribute certificate, ACRL and privilege verifier, respectively.

#### 17.2.2.10 Use of CRL stream identifier for ACRL

The CRL stream identifier extension is defined in 9.5.2.3 for use in CRLs. This extension may also be used in ACRLs.

The procedure specified in 9.5.2.3 also applies here by replacing CRL with ACRL.

#### 17.2.2.11 Use of order list extension for ACRL

The CRL stream identifier extension is defined in 9.5.2.4 for use in CRLs. This extension may also be used in ACRLs.

The procedure specified in 9.5.2.4 also applies here by replacing public-key certificate and CRL with attribute certificate and ACRL, respectively.

#### 17.2.2.12 Use of delta information extension for ACRL

The delta information extension is defined in 9.5.2.5 for use in CRLs. This extension may also be used in ACRLs.

The procedure specified in 9.5.2.5 also applies here by replacing CRL, dCRL and relying party with ACRL, dACRL and privilege verifier, respectively.

## 17.2.2.13 Use of expired certificates on ACRL extension

The use of expired certificates extension is defined in 9.5.2.8 for use in CRLs. This extension may also be used in ACRLs.

The procedure specified in 9.5.2.8 also applies here by replacing public-key certificate and CRL with attribute certificate and ACRL, respectively.

#### 17.2.2.14 Use of to be revoked extension as ACRL extension

This ACRL extension allows for the notification that attribute certificates\_will be revoked as of a specified date and time in the future. The toBeRevoked extension is used to specify the reason for the attribute certificate revocation, the date and time at which the attribute certificate will be revoked, and the group of attribute certificates to be revoked. Each list can contain a single attribute certificate serial number, a range of attribute certificate serial numbers or a named subtree.

NOTE – The following ASN.1 is copied from 9.5.2.6 for easy reference.

```
toBeRevoked EXTENSION ::= {
  SYNTAX
                ToBeRevokedSyntax
  IDENTIFIED BY id-ce-toBeRevoked }
ToBeRevokedSyntax ::= SEQUENCE SIZE (1..MAX) OF ToBeRevokedGroup
ToBeRevokedGroup ::= SEQUENCE {
 certificateIssuer [0] GeneralName OPTIONAL,
 reasonInfo [1] ReasonInfo OPTIONAL, revocationTime
 certificateGroup
                         CertificateGroup,
  ... }
ReasonInfo ::= SEQUENCE {
                       CRLReason,
  reasonCode
 holdInstructionCode HoldInstruction OPTIONAL,
  ... }
CertificateGroup ::= CHOICE {
  serialNumbers
                [0] CertificateSerialNumbers,
  serialNumberRange
                    [1]
                         CertificateGroupNumberRange,
                    [2] GeneralName,
 nameSubtree
  ... }
CertificateGroupNumberRange ::= SEQUENCE {
  startingNumber [0]
                      INTEGER.
  endingNumber
                  [1]
                      INTEGER.
  ... }
```

 $\texttt{CertificateSerialNumbers} \ ::= \ \texttt{SEQUENCE} \ \ \texttt{SIZE} \ \ (\texttt{1..MAX}) \ \ \texttt{OF} \ \ \texttt{CertificateSerialNumber}$ 

The **certificateIssuer** component, if present, identifies the AA that issued all the attribute certificates listed in this ToBeRevokedGroup. If certificateIssuer is omitted, it defaults to the ACRL issuer name.

The reasonInfo component, if present, identifies the reason for the attribute certificate revocations. If present, this extension indicates that all attribute certificates identified in ToBeRevokedGroup will be revoked for the reason indicated in this component. If the reasonCode component contains the value certificateHold, the holdInstructionCode component may also be present. If present, the holdInstructionCode component indicates the action to be taken on encountering any of the attribute certificates identified in RevokedGroup. This action should only be taken, after the revocation time indicated in the revocationTime component has passed.

The revocationTime component indicates the date and time at which this group of attribute\_certificates will be revoked and should therefore be considered invalid. This date shall be later than the thisUpdate time of the ACRL containing this extension. If revocationTime is before the nextUpdate time of the ACRL containing this extension, the attribute certificates shall be considered revoked between the revocationTime and the nextUpdate time by a relying party using an ACRL containing this extension. Otherwise, this is a notice that at a specified time in the future these attribute certificates will be revoked. Once the revocation time has passed, either the AA has revoked the attribute\_certificate or not. If it has revoked the attribute certificate, future ACRLs shall include this on the list of revoked certificates, at least until the attribute\_certificate expires. If the AA has not revoked the attribute certificate, but still intends to revoke it in the future, it may include the attribute certificate in this extension on subsequent ACRLs with a revised revocationTime. If the AA no longer intends to revoke the attribute certificate, it may be excluded from all subsequent ACRLs and the attribute certificate shall not be considered revoked.

The certificateGroup component lists the set of public-key certificates to be revoked. This component identifies the attribute certificates issued by the AA identified in the certificateIssuer to be revoked at the date/time identified in revocationTime. This set of public-key certificates is not further refined by any outside controls (e.g., issuingDistributionPoint).

The **serialNumbers** component, if present, shall hold the serial number(s) of the attribute certificate(s) issued by the identified issuing AA that will be revoked at the specified time.

If the **serialNumberRange** component is present, all attribute\_certificates in the range beginning with the starting serial number and ending with the ending serial number and issued by the identified issuing AA will be revoked at the specified time.

If the nameSubtree component is present, all attribute certificates with a holder name that is subordinate to the specified name and issued by the identified issuing AA will be revoked at the specified time. If the nameSubtree contains a distinguished name then all distinguished names associated with the subject of an attribute certificate (i.e., holder component of an attribute certificate) need to be considered. For other name forms, the holder component of attribute certificates need to be considered. If at least one of the names associated with the holder, contained in the attribute certificate, is within the subtree specified in nameSubtree, that attribute certificate will be revoked at the specified time. As with the nameConstraints extension, not all name forms are appropriate for subtree specification. Only those that have recognized subordination rules should be used in this extension.

This extension may, at the option of the ACRL issuer, be flagged as critical or as non-critical. As the information provided in this extension applies to revocations that will occur in the future, it is recommended that it be flagged as non-critical, reducing the risk of problems with interoperability and backward compatibility.

### 17.2.2.15 Use of revoked group of certificates extension as ACRL extension

A set of attribute certificates that have been revoked can be published using the following CRL extension. Each list of attribute certificates to be revoked is associated with a specific attribute certificate issuer and revocation time. Each list can contain a range of attribute certificate serial numbers or a named subtree.

NOTE – The following ASN.1 is copied from 9.5.2.7 for easy reference.

```
revokedGroups EXTENSION ::= {
  SYNTAX
                 RevokedGroupsSyntax
  IDENTIFIED BY id-ce-revokedGroups }
RevokedGroupsSyntax ::= SEQUENCE SIZE (1..MAX) OF RevokedGroup
RevokedGroup ::= SEQUENCE {
                           [0]
                                GeneralName OPTIONAL,
  certificateIssuer
  reasonInfo
                           [1]
                               ReasonInfo OPTIONAL,
  invalidityDate
                           [2] GeneralizedTime OPTIONAL,
  revokedcertificateGroup [3] RevokedCertificateGroup,
  ... }
RevokedCertificateGroup ::= CHOICE {
  serialNumberRange NumberRange,
  nameSubtree
                     GeneralName }
```

The **certificateIssuer** component, if present, identifies the AA that issued all the attribute certificates listed in this RevokedGroup. If certificateIssuer is omitted, it defaults to the ACRL issuer name.

The reasonInfo component, if present, identifies the reason for the attribute\_certificate revocations. If present, this component indicates that all attribute\_certificates identified in RevokedGroup component were revoked for the reason indicated in this component. If the reasonCode contains the value certificateHold, the holdInstructionCode

may also be present. If present, **holdInstructionCode** indicates the action to be taken on encountering any of the attribute certificates identified in the value of the **RevokedGroup** data type.

The invalidityDate component, if present, indicates the time from which all attribute\_certificates identified in RevokedGroup should be considered invalid. This date shall be earlier than the date contained in thisUpdate component of the ACRL. If omitted, all attribute certificates identified in RevokedGroup should be considered invalid at least from the time indicated in the thisUpdate component of the ACRL. If the status of the attribute\_certificate prior to the thisUpdate time is critical to a privilege verifier (e.g., to determine whether a digital signature that was created prior to this ACRL issuance occurred while the attribute certificate was still valid or after it had been revoked), additional revocation status checking techniques will be required to determine the actual date/time from which a given attribute certificate should be considered invalid.

The revokedCertificateGroup component lists the set of attribute\_certificates that have been revoked. This component identifies the attribute\_certificates issued by the AA identified in certificateIssuer revoked under the specified conditions. This set of attribute\_certificates is not further refined by any outside controls (e.g., issuingDistributionPoint).

If the **serialNumberRange** is present, all attribute\_certificates containing certificate serial numbers within the specified range, issued by the identified AA are applicable.

If the nameSubtree component is present, all certificates with a holder name that is subordinate to the specified name and issued by the identified AA will be revoked at the specified time. If the nameSubtree contains a distinguished name then all distinguished names associated with the holder component of an attribute certificate need to be considered. For other name forms, the holder component of attribute certificates needs to be considered. If at least one of the names associated with the holder, contained in the certificate, is within the subtree specified in nameSubtree, that attribute certificate has been revoked. As with the nameConstraints extension, not all name forms are appropriate for subtree specification. Only those that have recognized subordination rules should be used in this extension.

This extension is always flagged as critical. Otherwise, a privilege verifier may incorrectly assume that attribute certificates, identified as revoked within this extension, are not revoked. When this extension is present it may be the only indication of revoked attribute\_certificates in an ACRL (i.e., the revokedCertificates component of the ACRL may be empty) or it may list revoked attribute\_certificates that are in addition to those indicated in the revokedCertificates component. A revoked attribute\_certificate shall not be listed both in the revokedCertificates component and in this extension.

## 17.2.3 Use of CRL entry extensions

#### 17.2.3.1 Use of reason code extension

The reason code extension is specified in clause 9.5.3.1 for use in CRL entries. This extension may also be used in ACRL entries

The meaning of the reason codes defined in clause 9.5.3.1 as they relate to ACRL entries are as follows:

- unspecified can be used to revoke attribute certificates for reasons other than the specific codes.
- keyCompromise is not relevant for ACRLs.
- cacompromise is not relevant for ACRLs.
- affiliationChanged indicates that information in the attribute certificate has been modified.
- **superseded** indicates that the attribute certificate has been superseded.
- cessationOfOperation indicates that the attribute certificate is no longer needed for the purpose for which it was issued.
- privilegeWithdrawn indicates that the attribute certificate was revoked because a privilege contained within that attribute certificate has been withdrawn.
- aACompromise indicates that it is known or suspected that aspects of the AA validated in the attribute certificate have been compromised.

The procedure specified in clause 9.5.3.1 also applies here by substituting public-key certificate and CRL entry with attribute certificate and ACRL entry, respectively.

#### 17.2.3.2 Use of hold instruction code extension

The use of hold instruction code extension is defined in 9.5.3.2 for use in CRL entries. This extension may also be used in ACRL entries.

The procedure specified in 9.5.3.2 also applies here by replacing public-key certificate and CRL with attribute certificate and ACRL, respectively.

## 17.3 Source of authority extensions

### 17.3.1 Requirements

The following requirements relate to SOAs:

- a) In some environments there is a need for tight control by a CA, of the entities that can act as SOAs.
- b) There is a need to make the valid syntax definitions and domination rules for privilege attributes available by the responsible SOAs.

### 17.3.2 SOA extensions

The following extensions are defined:

- a) SOA identifier;
- b) Attribute descriptor.

### 17.3.2.1 SOA identifier extension

### 17.3.2.1.1 SOA identifier extension definition

This extension may only be present in a public-key certificate issued to an SOA. It shall not be included in attribute certificates or public-key certificates issued to other AAs.

The SOA identifier extension indicates that the public-key certificate subject may act as an SOA for the purposes of privilege management. As such, the public-key certificate subject may define attributes that assign privilege, issue attribute descriptor certificates for those attributes and use the private key corresponding to the certified public key to issue attribute certificates that assign privileges to holders. If the public key certificate is a CA certificate, the subject of that CA certificate may also issue public-key certificates with a **subjectDirectoryAttributes** extension containing the privileges.

In some environments, this extension is not required and other mechanisms may be used to determine the entities that may act as SOAs. This extension is required only in environments where tight centralized control by a CA is required to manage the entities that act as SOAs.

This extension is defined as follows:

```
sOAldentifier EXTENSION ::= {
   SYNTAX          NULL
   IDENTIFIED BY id-ce-sOAldentifier }
```

If this extension is not present in a certificate, the subject/holder ability to act as an SOA shall be determined by other means.

Cross-certification applies only to public-key certificates and not to attribute certificates. Therefore, a cross-certificate issued to the CA that is the issuer of a certificate containing the SOA identifier extension does not provide transitive trust to the SOA identified in this extension.

This extension shall always be flagged as non-critical.

## 17.3.2.1.2 SOA identifier matching rule

The SOA identifier matching rule compares a presented value with an attribute value of type Certificate.

```
sOAldentifierMatch MATCHING-RULE ::= {
   SYNTAX    NULL
   ID    id-mr-sOAldentifierMatch }
```

This matching rule returns TRUE if the stored public-key certificate contains a sOAldentifier extension.

#### 17.3.2.2 Attribute descriptor extension

## 17.3.2.2.1 Attribute descriptor extension definition

The definition of a privilege attribute, and the domination rules governing the subsequent delegation of that privilege, are needed by privilege verifiers to ensure that authorization is done correctly. These definitions and rules may be provided to privilege verifiers in a variety of ways outside the scope of this Specification (e.g., they may be locally configured at the privilege verifier).

This extension provides one mechanism that can be used by an SOA to make privilege attribute definitions and associated domination rules available to privilege verifiers. An attribute certificate that contains this extension is called an attribute descriptor certificate and is a special type of attribute certificate. Although syntactically identical to an **AttributeCertificate**, an attribute descriptor certificate:

- contains an empty SEQUENCE in its attributes component;
- is a self-issued certificate (i.e., the issuer and holder are the same entity); and
- includes the attribute descriptor extension.

This extension is defined as follows:

The identifier component of a value of the attributeDescriptor extension is the object identifier identifying the attribute type.

The attributeSyntax component contains the ASN.1 definition of the attribute's syntax. Such an ASN.1 definition shall be given as specified for the information component of the Matching Rules operational attribute defined in Rec. ITU-T X.501 | ISO/IEC 9594-2.

The name component optionally contains a user-friendly name by which the attribute may be recognized.

The description component optionally contains a user-friendly description of the attribute.

The **dominationRule** component specifies, for the attribute, what it means for a delegated privilege to be "less than" the corresponding privilege held by the delegator.

- The privilegePolicy component identifies the instance of privilege policy that contains the rules, by its object identifier.
- The privPolSyntax component contains either the privilege policy itself or a pointer to a location where
  it can be located. If a pointer is included, an optional hash of the privilege policy can also be included to
  allow an integrity check on the referenced privilege policy.

This extension may only be present in attribute descriptor certificates. This extension shall not be present in public-key certificates or in attribute certificates other than self-issued certificates of SOAs.

This extension shall always be flagged as non-critical.

The attribute descriptor certificate, created by the SOA at the time of creation/definition of the corresponding attribute type, is a means by which the universal constraint of delegating "down" can be understood and enforced in the infrastructure. In a directory, attribute certificates that contain this extension would be stored in the attributeDescriptorCertificate attribute of the SOA's directory entry.

# 17.3.2.2.2 Attribute descriptor matching rule

The attribute descriptor matching rule compares for equality a presented value with an attribute value of type AttributeCertificate.

```
attDescriptor MATCHING-RULE ::= {
   SYNTAX AttributeDescriptorSyntax
   ID id-mr-attDescriptorMatch }
```

This matching rule returns TRUE if the stored value contains the **attributeDescriptor** extension and if components that are present in the presented value match the corresponding components of the stored value.

### 17.4 Role extensions

#### 17.4.1 Requirements

The following requirement relates to roles:

 If a certificate is a role assignment certificate, a privilege verifier needs to be able to locate the corresponding role specification certificate that contains the specific privileges assigned to the role itself.

### 17.4.2 Role extensions

The following extension is defined:

Role specification certificate identifier.

## 17.4.2.1 Role specification certificate identifier extension

## 17.4.2.1.1 Role specification certificate identifier extension definition

This extension may be used by an AA as a pointer to a role specification certificate that contains the assignment of privileges to a role. It may be present in a role assignment certificate (i.e., a certificate that contains the role attribute).

A privilege verifier, when dealing with a role assignment certificate, needs to obtain the set of privileges of that role in order to determine whether to pass or fail the verification. If the privileges were assigned to the role in a role specification certificate, this extension may be used to locate that certificate.

This extension is defined as follows:

```
roleSpecCertIdentifier EXTENSION ::= {
  SYNTAX
                RoleSpecCertIdentifierSyntax
  IDENTIFIED BY {id-ce-roleSpecCertIdentifier} }
RoleSpecCertIdentifierSyntax ::=
  SEQUENCE SIZE (1..MAX) OF RoleSpecCertIdentifier
RoleSpecCertIdentifier ::= SEQUENCE {
 roleCertIssuer
                       [0]
                           GeneralName.
                       [1]
                           GeneralName,
  roleCertSerialNumber [2]
                           CertificateSerialNumber OPTIONAL,
                       [3] GeneralNames OPTIONAL,
  roleCertLocator
```

The **roleName** identifies the role. This name would be the same as that in the **holder** component of the role specification certificate being referenced by this extension.

The roleCertIssuer identifies the AA that issued the referenced role specification certificate.

The roleCertSerialNumber, if present, contains the serial number of the role specification certificate. Note that if the privileges assigned to the role itself change, then a new role specification certificate would be issued to the role. Any certificates that contain this extension, including the roleCertSerialNumber component, would then need to be replaced by certificates that referenced the new serial number. Although this behaviour is required in some environments, it is undesirable in many others. Typically, this component would be absent, enabling automatic updating of the privileges assigned to the role itself, without impacting the role assignment certificates.

The roleCertLocator, if present, contains information that can be used to locate the role specification certificate.

This extension may be present in role assignment certificates that are attribute certificates or public-key certificates issued by AAs, including SOAs, to other AAs or to end-entity privilege holders. This extension shall not be included in certificates that contain the SOA identifier extension.

If present, this extension can be used by a privilege verifier to locate the role specification certificate.

If this extension is not present, either:

- a) other means will be used to locate the role specification certificate; or
- b) mechanisms other than a role specification certificate were used to assign privileges to the role (e.g., role privileges may be locally configured at the privilege verifier).

This extension shall always be flagged as non-critical.

## 17.4.2.1.2 Role specification certificate ID matching rule

The role specification certificate identifier matching rule compares for equality a presented value with an attribute value of type AttributeCertificate.

```
roleSpecCertIdMatch MATCHING-RULE ::= {
   SYNTAX RoleSpecCertIdentifierSyntax
   ID id-mr-roleSpecCertIdMatch }
```

This matching rule returns TRUE if the stored value contains the **roleSpecCertIdentifier** extension and if components that are present in the presented value match the corresponding components of the stored value.

## 17.5 Delegation extensions

#### 17.5.1 Requirements

The following requirements relate to the delegation of privileges:

- a) End-entity privilege certificates need to be distinguishable from AA certificates, to protect against endentities establishing themselves as AAs without authorization. It also needs to be possible for an AA to limit the length of a subsequent delegation path.
- b) An AA needs to be able to specify the appropriate name space within which the delegation of privilege can occur. Adherence to these constraints needs to be checkable by the privilege verifier.
- c) An AA needs to be able to specify the acceptable certificate policies that privilege asserters further down a delegation path shall use to authenticate themselves when asserting a privilege delegation by this AA.
- d) A privilege verifier needs to be able to locate the corresponding attribute certificate for an issuer to ensure that the issuer had sufficient privilege to delegate the privilege in the current certificate.
- e) There is a requirement for an independent Delegation Service (DS) to issue certificates that delegate privileges, whilst the DS server cannot itself act as a claimant for those privileges.
- f) An independent Delegation Service may wish to insert the name of the authority that requested the privilege assertion to be issued.

# 17.5.2 Delegation extensions

The following extensions are defined:

- a) basic attribute constraints;
- b) delegated name constraints;
- c) acceptable certificate policies;
- d) authority attribute identifier;
- e) indirect issuer;
- f) issued on behalf of; and
- g) no assertion.

#### 17.5.2.1 Basic attribute constraints extension

#### 17.5.2.1.1 Basic attribute constraints extension definition

This extension indicates whether the subsequent delegation of the privileges assigned in the certificate containing this extension is permitted. If so, a delegation path length constraint may also be specified.

This extension is defined as follows:

The authority component indicates whether or not the holder is authorized to further delegate privilege. If authority is **TRUE** the holder is also an AA and is authorized to further delegate privilege, dependent on relevant constraints. If authority is **FALSE**, the holder is an end entity and is not authorized to delegate the privilege.

The pathLenConstraint component is meaningful only if authority is set to TRUE. It gives the maximum number of AA certificates that may follow this certificate in a delegation path. Value 0 indicates that the holder/subject of this certificate may issue certificates only to end entities and not to AAs. If no pathLenConstraint component appears in any certificate of a delegation path, there is no limit to the allowed length of the delegation path. Note that the constraint takes effect beginning with the next certificate in the path. The constraint controls the number of AA certificates between the AA certificate containing the constraint and end-entity certificate. The constraint restricts the length of the segment of the delegation path between the certificate containing this extension and the end-entity certificate containing this extension. Therefore, the length of a complete delegation path may exceed the maximum length of the segment constraint and the end-entity certificate. Therefore, the total length of this segment of the path may exceed the value of the constraint by as many as two certificates. (This includes the certificates at the two endpoints of the segment plus the AA certificates between the two endpoints that are constrained by the value of this extension.)

This extension may be present in attribute certificates or public-key certificates issued by AAs, including SOAs, to other AAs or to end entities. This extension shall not be included in certificates that contain the SOA identifier extension.

If this extension is present in an attribute certificate, and **authority** is **TRUE**, the holder is authorized to issue subsequent attribute certificates delegating the contained privileges to other entities, but not public-key certificates.

If this extension is present in a public-key certificate, and if the basicConstraints extension indicates that the subject is also a CA, the subject is authorized to issue subsequent public-key certificates that delegate these privileges to other entities, but not attribute certificates. If a path length constraint is included, the subject may only delegate within the intersection of the constraint specified in this extension and any specified in the basicConstraints extension. If this extension is present in a public-key certificate but the basicConstraints extension is absent, or indicates that the subject is an end entity, the subject is not authorized to delegate the privileges.

This extension may, at the option of the certificate issuer, be either flagged as critical or as non-critical. It is recommended that it be flagged critical, otherwise a holder that is not authorized to be an AA may issue certificates and the privilege verifier may unwittingly use such a certificate.

If this extension is present and is flagged as critical, then:

- if the value of authority is not set to TRUE, then the delegated attribute shall not be used to further delegate;
- if the value of authority is set to TRUE and pathLenConstraint is present, then the privilege verifier shall check that the delegation path being processed is consistent with the value of pathLenConstraint.

If this extension is present, flagged as non-critical, and is not recognized by the privilege verifier, then that entity should use other means to determine if the delegated attributes may be used to further delegate.

If this extension is not present, or if the extension is present with an empty **SEQUENCE** value, the holder is constrained to being only an end entity and not an attribute authority and no delegation of the privileges contained in the attribute certificate is permitted by the holder.

### 17.5.2.1.2 Basic attribute constraints matching rule

The basic attribute constraints matching rule compares for equality a presented value with an attribute value of type AttributeCertificate.

```
basicAttConstraintsMatch MATCHING-RULE ::= {
   SYNTAX BasicAttConstraintsSyntax
   ID id-mr-basicAttConstraintsMatch }
```

This matching rule returns TRUE if the stored value contains the basicAttConstraints extension and if components that are present in the presented value match the corresponding components of the stored value.

## 17.5.2.2 Delegated name constraints extension

### 17.5.2.2.1 Delegated name constraints extension definition

The delegated name constraints extension indicates a name space within which all holder names in subsequent certificates in a delegation path need to be located.

This extension is defined as follows:

```
delegatedNameConstraints EXTENSION ::= {
   SYNTAX      NameConstraintsSyntax
   IDENTIFIED BY id-ce-delegatedNameConstraints }
```

This extension is processed in the same manner as the nameConstraints extension for public-key certificates. If permittedSubtrees is present, of all the attribute certificates issued by the holder AA and subsequent AAs in the delegation path, only those attribute certificates with holder names within these subtrees are acceptable. If excludedSubtrees is present, any attribute certificate issued by the holder AA or subsequent AAs in the delegation path that has a holder name within these subtrees is unacceptable. If both permittedSubtrees and excludedSubtrees are present and the name spaces overlap, the exclusion statement takes precedence.

This extension may be present in attribute certificates or public-key certificates issued by AAs, including SOAs, to other AAs. This extension shall not be included in certificates issued to end-entities or certificates that contain the SOA identifier extension.

If this extension is present in a public-key certificate, and if the nameConstraints extension is also present, the subject may only delegate within the intersection of the constraint specified in this extension and that specified in the nameConstraints extension.

This extension may, at the option of the attribute certificate issuer, be either flagged as critical or as non-critical. It is recommended that it be flagged as critical, otherwise an attribute relying party may not check that subsequent attribute certificates in a delegation path are located in the name space intended by the issuing AA.

#### 17.5.2.2.2 Delegated name constraints matching rule

The delegated name constraints matching rule compares for equality a presented value with an attribute value of type AttributeCertificate.

```
delegatedNameConstraintsMatch MATCHING-RULE ::= {
   SYNTAX   NameConstraintsSyntax
   ID       id-mr-delegatedNameConstraintsMatch }
```

This matching rule returns TRUE if the stored value contains the **attributeNameConstraints** extension and if components that are present in the presented value match the corresponding components of the stored value.

## 17.5.2.3 Acceptable certificate policies extension

### 17.5.2.3.1 Acceptable certificate policies extension definition

The acceptable certificate policies extension is used, in delegation with attribute certificates, to control the acceptable certificate policies under which the public-key certificates for subsequent holders in a delegation path need to have been issued. By enumerating a set of policies in this extension, an AA is requiring that subsequent issuers in a delegation path only delegate the contained privileges to holders that have public-key certificates issued under one or more of the enumerated certificate policies. The policies listed here are not policies under which the attribute certificate was issued, but policies under which acceptable public-key certificates for subsequent holders need to have been issued.

This extension is defined as follows:

```
acceptableCertPolicies EXTENSION ::= {
```

```
SYNTAX AcceptableCertPoliciesSyntax
IDENTIFIED BY id-ce-acceptableCertPolicies }
```

AcceptableCertPoliciesSyntax ::= SEQUENCE SIZE (1..MAX) OF CertPolicyId

```
CertPolicyId ::= OBJECT IDENTIFIER
```

This extension may only be present in attribute certificates issued by AAs, including SOAs, to other AAs. This extension shall not be included in end-entity attribute certificates or in any public-key certificates. In the case of delegation using public-key certificates, this same functionality is provided by the **certificatePolicies** and other related extensions.

If present, this extension shall be flagged as critical.

If this extension is present and the privilege verifier understands it, the verifier shall ensure that all subsequent privilege asserters in the delegation path are authenticated with a public-key certificate under one or more of the enumerated certificate policies.

If this extension is present, but not understood by the privilege verifier, the attribute certificate shall be considered invalid.

## 17.5.2.3.2 Acceptable certificate policies matching rule

The acceptable certificate policies matching rule compares for equality a presented value with an attribute value of type AttributeCertificate.

```
acceptableCertPoliciesMatch MATCHING-RULE ::= {
   SYNTAX AcceptableCertPoliciesSyntax
   ID id-mr-acceptableCertPoliciesMatch }
```

This matching rule returns TRUE if the stored value contains the acceptableCertPolicies extension and if components that are present in the presented value match the corresponding components of the stored value.

### 17.5.2.4 Authority attribute identifier extension

#### 17.5.2.4.1 Authority attribute identifier extension definition

In privilege delegation, an AA that delegates privileges shall itself have at least the same privilege and the authority to delegate that privilege. An AA that is delegating privilege to another AA or to an end entity may place this extension in the AA or end-entity certificate that it issues. The extension is a back pointer to the certificate in which the issuer of the certificate containing the extension was assigned its corresponding privilege. The extension can be used by a privilege verifier to ensure that the issuing AA had sufficient privilege to be able to delegate to the holder of the certificate containing this extension.

This extension is defined as follows:

```
authorityAttributeIdentifier EXTENSION ::= {
   SYNTAX          AuthorityAttributeIdentifierSyntax
   IDENTIFIED BY {id-ce-authorityAttributeIdentifier} }
AuthorityAttributeIdentifierSyntax ::= SEQUENCE SIZE (1..MAX) OF AuthAttId
```

AuthAttId ::= IssuerSerial

A certificate that contains this extension may include the delegation of multiple privileges to the certificate holder. If the assignment of those privileges to the AA that issued this certificate was done in more than one certificate, then this extension would include more than one pointer.

This extension may be present in attribute certificates or public-key certificates issued by AAs to other AAs or to endentity privilege holders. This extension shall not be included in certificates issued by an SOA or in public-key certificates that contain the SOA identifier extension.

This extension shall always be flagged as non-critical.

### 17.5.2.4.2 AA identifier matching rule

The authority attribute identifier matching rule compares for equality a presented value with an attribute value of type AttributeCertificate.

```
authAttIdMatch MATCHING-RULE ::= {
   SYNTAX   AuthorityAttributeIdentifierSyntax
   ID       id-mr-authAttIdMatch }
```

This matching rule returns TRUE if the stored value contains the **authorityAttributeIdentifier** extension and if components that are present in the presented value match the corresponding components of the stored value.

#### 17.5.2.5 Indirect issuer extension

In some environments, privilege may be delegated indirectly. In such cases, the delegator requests that a DS server issue a certificate delegating privilege on their behalf to another entity. The indirect issuer extension is used in either an attribute certificate or a public-key certificate issued to a DS server by an SOA. Presence of this extension means that the subject AA (the DS server) is authorized by that SOA to act as a proxy and issue certificates that delegate privilege, on behalf of other delegators.

```
indirectIssuer EXTENSION ::= {
   SYNTAX          NULL
   IDENTIFIED BY id-ce-indirectIssuer }
```

This extension shall always be flagged as non-critical.

#### 17.5.2.6 Issued on behalf of extension

This extension is inserted into an attribute certificate by an indirect issuer (DS server). It indicates the AA that has requested the DS server to issue the attribute certificate, and allows the delegation chain to be constructed and validated.

The GeneralName is the name of the AA who has asked the indirect issuer (DS server) to issue this attribute certificate.

The issuer of this attribute certificate must have been granted the privilege to issue ACs on behalf of other AAs by an SOA, through the IndirectIssuer extension in its attribute certificate.

This extension may be flagged as critical or as non-critical as necessary to ensure delegation path validation.

#### 17.5.2.7 No assertion extension

If present, this extension indicates that the attribute certificate holder cannot assert the privileges indicated in the attributes of the attribute certificate. This extension can only be inserted into AA attribute certificates, and not into end-entity attribute certificates. If present, this extension shall always be flagged as critical.

```
noAssertion EXTENSION ::= {
   SYNTAX          NULL
   IDENTIFIED BY id-ce-noAssertion }
```

## 17.6 Recognition of authority extensions

### 17.6.1 Requirements

The following requirements relate to recognition of authority:

- a) the local SOA may wish to specify how attributes assigned in a remote domain are mapped into roles known to relying parties in the local domain;
- b) the local SOA may want to constrain which privilege attributes a remote SOA is trusted to assign to which entities;
- c) the local SOA may need to be able to constrain the name forms and name spaces within which a remote SOA can assign privilege attributes to users.

## 17.6.2 RoA extensions

The following extensions are defined:

- a) Allowed attribute assignments;
- b) Attribute mappings;
- c) Holder name constraints.

#### 17.6.2.1 Allowed attribute assignments extension

This extension says which privilege attributes a remote domain SOA is trusted to issue to whom.

Each allowed attribute assignment comprises a set of attribute types and/or values, together with the name space which defines the holder domain. Of the name forms available through the **GeneralName** type, only those name forms that have a well-defined hierarchical structure may be used for the holder domain. The value that is specified for the holder domain forms the superior node of a subtree within which all the holder names must fall.

All the allowed attributes specified in this extension should also be specified in the attributes component of the attribute certificate. If an attribute is specified in this extension, but it is not in the attributes component, then it is ignored (i.e., it is not trusted). If an attribute is in the attributes component, but not in this extension, then it is trusted and has no further constraints on the holders to which it can be issued (other than that which might optionally be specified in the name constraints extension).

If this extension is present, it shall be flagged as critical.

# 17.6.2.2 Attribute mappings extension

This extension says how the attributes in the remote, trusted domain map into attributes in the local domain.

```
attributeMappings EXTENSION ::= {
  SYNTAX
                AttributeMappings
  IDENTIFIED BY id-ce-attributeMappings }
AttributeMappings ::= SET OF CHOICE {
  typeMappings [0] SEQUENCE {
    local
                      [0] AttributeType,
                      [1] AttributeType,
    remote
    ... }.
  typeValueMappings [1] SEQUENCE {
                     [0] AttributeTypeAndValue,
    local
    remote
                      [1] AttributeTypeAndValue,
    ... } }
```

An attribute mapping can be at the type or value level.

When attribute mapping is at the attribute value level, each attribute value in the remote domain is mapped into an equivalent attribute value in the local domain.

NOTE 1 – Attribute value mappings may have a many-to-many relationship.

When attribute mapping is at the attribute type level, all the values assigned in the remote domain must already be understood by, and have an equal value in, the local domain.

NOTE 2 – This attribute mapping is a one-to-one mapping.

### 17.6.2.3 Holder name constraints extension

This extension constrains the name forms and name spaces in which a subordinate AA or a remote SOA and its subordinate AAs can issue attribute certificates.

This extension indicates that constraints are being placed on the name forms and name spaces of all name forms in attribute certificates issued by this AA and all subsequent AAs in the attribute certificate chain. If this extension is absent from all attribute certificates in an attribute certificate chain, then no constraints are placed on any name spaces in the attribute certificate chain. If this extension is present in an attribute certificate, then constraints are automatically placed on the name spaces of every name form in the attribute certificate chain from this point onwards, regardless of whether the name form is explicitly included in the extension or not, i.e., the default constraint on each name form excludes the entire name space.

NOTE – Because there can be an unbounded set of registeredID name forms, then it is not possible for new name forms to be unconstrained once this extension is present, without the name form being explicitly included in this extension via a permitted subtree

This extension is defined as follows:

```
holderNameConstraints EXTENSION ::= {
                HolderNameConstraintsSyntax
  IDENTIFIED BY id-ce-holderNameConstraints }
HolderNameConstraintsSyntax ::= SEQUENCE {
 permittedSubtrees [0] GeneralSubtrees,
  excludedSubtrees
                   [1] GeneralSubtrees OPTIONAL,
  ...}
GeneralSubtrees ::= SEQUENCE SIZE (1..MAX) OF GeneralSubtree
GeneralSubtree ::= SEQUENCE {
 base
               GeneralName,
 minimum [0] BaseDistance DEFAULT 0,
 maximum [1] BaseDistance OPTIONAL,
  ... }
BaseDistance ::= INTEGER(0..MAX)
```

The **permittedSubtrees** and **excludedSubtrees** components each specify one or more naming subtrees of one or more name forms. Each subtree is defined by the name of the root of the subtree, i.e., the **base** component, and, optionally, within that subtree, an area that is bounded by upper and/or lower levels.

An empty distinguished name sequence is equivalent to a wildcard and means that all DNs fall within the subtree.

The minimum component specifies the upper bound of the area within the subtree. All names whose final name component is above the level specified are not contained within the area. A value of minimum equal to zero (the default) corresponds to the base, i.e., the top node of the subtree. For example, if minimum is set to one, then the naming subtree excludes the base node but includes subordinate nodes.

The maximum component specifies the lower bound of the area within the subtree. All names whose last component is below the level specified are not contained within the area. A value of maximum of zero corresponds to the base, i.e., the top of the subtree. An absent maximum component indicates that no lower limit should be imposed on the area within the subtree. For example, if maximum is set to one, then the naming subtree excludes all nodes except the subtree base and its immediate subordinates.

The permittedSubtrees component is used to reduce the constraints placed on the name spaces of one or more name forms. Since the entire name space of each form is automatically fully excluded when this extension appears in an AA certificate, the permittedSubtrees component describes the name space(s) that is(are) permitted. If an entire name space of a particular name form is to be permitted, this is achieved by setting the base component to the root of the name space.

The optional excludedSubtrees component is used to exclude one or more subordinate subtrees from the permittedSubtrees. For example, if in the ITU-T X.500 distinguished name space, the subtree C=GB is permitted, but the subtrees C=GB, O=XYZ and C=GB, O=ABC are not permitted, then the permittedSubtrees will be set to C=GB and the excludedSubtrees will be set to C=GB, O=XYZ and C=GB, O=ABC. If the excludedSubtrees is present and its name spaces overlap with the permittedSubtrees, the excludedSubtrees statement takes precedence.

All holder names in subsequent attribute certificates in a delegation path shall be located in the permitted name spaces for the attribute certificates to be acceptable. When a certificate holder has multiple names of the same name form then all such names shall be located in the permitted name space of that name form for the certificate to be acceptable. When a certificate holder has multiple names in different name forms, each name shall be located in the permitted name space of that name form for the certificate to be acceptable.

Of the name forms available through the **GeneralName** type, only those name forms that have a well-defined hierarchical structure may be used in these components.

The directoryName name form satisfies this requirement; when using this name form, a naming subtree corresponds to a DIT subtree. An attribute certificate is considered subordinate to the base (and therefore a candidate to be within the subtree) if the sequence of RDNs, which forms the full distinguished name in base, matches the initial sequence of the same number of RDNs which forms the first part of the distinguished name of the holder of the attribute certificate.

The distinguished name of the holder of the certificate may have additional trailing RDNs in its sequence that do not appear in the distinguished name in base. The distinguishedNameMatch matching rule is used to compare the value of base with the initial sequence of RDNs in the distinguished name of the subject of the certificate.

Conformant implementations are not required to recognize all possible name forms. If a privilege verifier does not recognize a name form used in any base component, and

- that name form also occurs in the holder component of a subsequent attribute certificate in the chain, then that attribute certificate shall be handled as if an unrecognized critical extension had been encountered; or
- that name form does not occur in the holder component of a subsequent attribute certificate in the chain, then this name form can be ignored.

If a privilege verifier does not recognize a name form that occurs in the **holder** component of a subsequent attribute certificate in the chain from that in which this extension appeared, but that name form does not occur in any **base** component of this extension, then that attribute certificate shall be rejected.

This extension shall always be flagged as critical.

A privilege verifier shall check that the attribute certification path being processed is within the constraints specified by the value in this extension.

## 17.6.2.4 Relationship of delegated name constraints to holder name constraints

The delegatedNameConstraints extension described in clause 17.5.2.2 has the same semantics as the nameConstraints extension of public-key certificates, which is that every name form is allowed unless specifically constrained. The holderNameConstraints extension on the other hand, whilst having the same syntax, has the opposite semantics; which is that, once the extension is present, every name form is denied unless specifically permitted. If both the delegatedNameConstraints extension and the holderNameConstraints extension appear in the same attribute certificate, then the excluded name spaces are the union of the excluded name spaces from both extensions, whilst the included name spaces are the intersection of the name spaces from both extensions.

## 17.7 Use of alternative digital signature algorithm and digital signature extensions

## 17.7.1 Introduction

There is a need to provide capabilities for easy migration within a PMI from one set of cryptographic algorithms to another more suitable set of cryptographic algorithms. The following cryptographic algorithm and digital signature extensions are defined for that purpose:

- a) alternative digital signature algorithm extension; and
- b) alternative signature value extension.

These extensions may be included in both AA certificates and attribute certificates. Alternative digital signature algorithm extension and alternative signature value extension may also be used as ACRL extensions.

## 17.7.2 Use of alternative signature algorithm extension

Alternative signature algorithm extension is defined in clause 9.8.3 for use for public-key certificates and CRLs. This extension may also be used for attribute certificates and ACRLs.

The procedure specified in clause 9.8.3 shall be followed by replacing public-key certificate and CRL with attribute certificate and ACRLs, respectively.

## 17.7.3 Use of alternative signature value extension

Alternative signature value extension is defined in clause 9.8.4 for use for public-key certificates and CRLs. This extension may also be used for attribute certificates and ACRLs.

The procedure specified in clause 9.8.3 shall be followed by replacing public-key certificate and CRL with attribute certificate and ACRLs, respectively. The last paragraph shall be changed to:

The procedures for creating and validating alternative digital signatures are specified in:

- clause 14.3 for attribute certificates and;
- clause 14.5.3 for ACRLs.

## 18 Delegation path processing procedure

Delegation path processing is carried out by a privilege verifier. The path processing rules for attribute certificates are somewhat analogous to those for public-key certificates.

Other components of the path processing that are not addressed in this clause include verification of certificate signatures, validation of certificate validity periods, etc.

For delegation paths consisting of a single certificate (i.e., the privileges were assigned directly to the privilege asserter by the SOA), only the basic procedure, as described in clause 18.1 below is required, unless the privilege is assigned to a role. In that case, if the privilege verifier is not configured with the specific privileges of the role, it may need to obtain the role specification certificate that assigns the specific privileges to the role as described in clause 18.2 below. If the privilege asserter was delegated its privilege by an intermediary AA, then the delegation path procedure in clause 18.3 is also required. These procedures are not performed sequentially. The role processing procedure and delegation processing procedure are done prior to the determination of whether or not the asserted privileges are sufficient for the context of use within the basic procedure.

## 18.1 Basic processing procedure

The signature on every certificate in the path shall be verified. Procedures related to validating signatures and public-key certificates are not repeated in this clause. The privilege verifier shall verify the identity of every entity in the path, using the procedures of clause 12. Note that checking the signature on an attribute certificate necessarily involves checking the referenced public-key certificate for its validity. Where privileges are assigned using attribute certificates, path processing engines will need to consider elements of both the PMI and the PKI in the course of determining the ultimate validity of a privilege asserter's attribute certificate. Not all attribute certificate issuers need have public-key certificates issued by the same trust anchor CA (or one of its subordinate CAs), in which case multiple PKI certification paths will need to be followed. Once that validity has been confirmed, the privileges contained in that certificate *may* be used depending on a comparison with the relevant privilege policy and other information associated with the context in which the certificate is being used.

The context of use shall determine if the privilege holder actually intended to assert the contained privilege for use with that context. The fact that a chain of certificates to a trusted SOA exists is not in itself enough upon which to make this determination. The willingness of the privilege holder to use that certificate has to be clearly indicated and verified. However, mechanisms to ensure that such a privilege assertion has been adequately demonstrated by the privilege holder are outside the scope of this Specification. As an example, such a privilege assertion may be verifiable if the privilege holder signed a reference to that certificate, thereby indicating their willingness to use that certificate for that context.

For each attribute certificate in the path that does not contain the noRevAvail extension, the privilege verifier shall ensure that the attribute certificate has not been revoked.

The privilege verifier shall ensure that the asserted privilege is valid for the time called "time of evaluation" which can be done for *any* time, i.e., the current time of checking or any time in the past. In the context of an access control service, the checking is always done for the present time. However, in the context of non-repudiation, the checking can be done for a time in the past or the current time. When certificates are validated, the privilege verifier shall ensure that the time of evaluation falls within all the validity periods of all the certificates used in the path. Also, if any of the certificates in the path contain the timeSpecification extension, the constraints placed over the times the privilege can be asserted need to also allow the privilege assertion to be valid at the time of evaluation.

If the targetingInformation extension is present in the certificate used to assert a privilege, the privilege verifier shall check that the server/service for which it is verifying is included in the list of targets.

If the **singleUse** extension that is present in the attribute certificate is used to assert a privilege, the privilege verifier shall check that the attribute certificate has not been asserted prior to the current use.

If the attribute certificate is a role assignment certificate, the processing procedure described in clause 18.2 is needed to ensure that the appropriate privileges are identified. If the privilege was delegated to the entity rather than assigned directly by the SOA trusted by the privilege verifier, the processing procedure described in clause 18.3 is needed to ensure that delegation was done properly.

The privilege verifier shall also determine whether or not the privileges being asserted are sufficient for the context of use. The privilege policy establishes the rules for making this determination and includes the specification of any environmental variables that need to be considered. The privileges asserted, including those resulting from the role procedure in clause 18.2 and the delegation procedure in clause 18.3 and any relevant environmental variables (e.g., time of day or current account balance) are compared against the privilege policy to determine whether or not they are sufficient for the context of use. If the acceptablePrivilegePolicies extension is present, the privilege assertion can only succeed if the privilege policy the privilege verifier is comparing against is one of those contained in this extension.

If the comparison succeeds, any relevant user notices are provided to the privilege verifier.

## 18.2 Role processing procedure

If the asserted certificate is a role assignment certificate, the privilege verifier shall obtain the specific privileges assigned to that role. The name of the role to which the privilege asserter is assigned is contained in the role attribute of the certificate. The privilege verifier, if not already configured with the privileges of the named role, may need to locate the role specification certificate that assigns the privileges to that role. Information in the role attribute and in the roleSpecCertIdentifier extension may be used to locate that certificate.

The privileges assigned to the role are implicitly assigned to the privilege asserter and are therefore included among the asserted privileges that are compared against the privilege policy in the basic procedure in clause 18.1 to determine whether or not the asserted privileges are sufficient for the context of use.

# 18.3 Delegation processing procedure

If the privileges asserted are delegated to the privilege asserter by an intermediary AA, the privilege verifier shall ensure that the path is a valid delegation path, by ensuring that:

- each AA that issued a certificate in the delegation path was authorized to do so;
- each certificate in the delegation path is valid with respect to path and name constraints imposed on it;
- each entity in the delegation path is authenticated with a public-key certificate that is valid according to any imposed policy constraints;
- no AA delegation privilege is greater than the privilege held by that AA.

In complex delegation-of-authority scenarios, where the delegations form a directed graph, with multiple trusted root SOAs, it is possible for an AA to combine the privilege attributes it holds in two or more ACs and to delegate a combination of these attributes to a subordinate in a single, delegated attribute certificate. Validating these split delegation paths in directed graphs is much more complex than validating a simple path through a hierarchical tree of ACs that lead from a single root SOA. Implementations need to consider carefully whether to allow directed graph type delegations or to limit delegations to a simple tree structure.

Prior to commencing delegation path validation, the privilege verifier shall obtain the following. Any of these may be provided by the privilege asserter, or obtained by the privilege verifier from another source, such as the Directory. The attributes of the service may be provided to the privilege verifier in a structured document or by other means.

- Established trust in the public verification key used to validate the trusted SOA's signature. This trust can either be established through out-of-band means or through a public-key certificate issued to the SOA by a CA in which the privilege verifier already has established trust. Such a certificate would contain the soAldentifier extension.
- The privilege asserter's privilege, encoded in their attribute certificate or subject directory attributes extension of their public-key certificate.
- Delegation path of certificates from the privilege asserter to the trusted SOA.
- Domination rule for the privilege being asserted; this may be obtained from the attribute descriptor issued by the SOA responsible for the attribute in question or it may be obtained through out-of-band means.
- Privilege policy; this may be obtained from a directory or from some out-of-band means.
- Environmental variables, including for example, current date/time, current account balance, etc.

An implementation shall be functionally equivalent to the external behaviour resulting from this procedure; however, the algorithm used by a particular implementation to derive the correct output(s) from the given inputs is not standardized.

In the case where attribute certificates are issued by an indirect issuer (DS), which does not have a full set of privileges directly assigned to it, the privilege verifier should fully validate the delegation chain as follows:

- i) Starting with the end-entity attribute certificate, the privilege verifier extracts the issuer name and the issuedOnBehalfOf name.
- ii) The privilege verifier retrieves the attribute certificate of the issuer and validates that the issuer is an indirect issuer of the SOA (i.e., has the indirectIssuer extension).
- iii) The privilege verifier retrieves the attribute certificate of the **issuedOnBehalfOf** AA and validates that the AA has a superset of the privilege attributes issued to the end entity.

However, in order to aid path determination and validation, certificates may contain the authority information access and authority key identifier extensions, whose usage is described in clause 18.3.1 below.

The privilege verifier recurses to step ii) using the attribute certificate of the AA, and thereby moves up the chain until it arrives at the attribute certificate of an AA that is issued by the SOA.

#### 18.3.1 Verify integrity of domination rule

The domination rule is associated with the privilege being delegated. The syntax and method for obtaining the domination rule is not standardized. However, the integrity of the retrieved domination rule can be verified. The attribute descriptor certificate issued by the SOA responsible for the attribute being delegated may contain a HASH of the domination rule. The privilege verifier may reproduce the HASH function on the retrieved copy of the domination rule and compare the two hashes. If they are identical, the privilege verifier has the accurate domination rule.

## 18.3.2 Establish valid delegation path

The privilege verifier shall find the delegation path and obtain certificates for every entity in the path. The delegation path extends from the direct privilege asserter to the SOA. Each intermediary certificate in the delegation path shall contain the basicAttConstraints extension with the authority component set to TRUE. The issuer of each certificate shall be the same as the holder/subject of the certificate which is adjacent to it in the delegation path. The authorityAttributeIdentifier extension is used to identify the certificate(s) of the issuer of the current certificate in the delegation path. The authorityInformationAccess extension may be used to locate the appropriate certificates of the issuer of the current certificate in the delegation path, as described in clause 18.3.2.1 below. The authorityKeyIdentifier extension may be used to locate and identify the public key of the issuer of the current certificate in the delegation path, as described in clause 18.3.2.2 below. The number of certificates in the path from each entity to the direct privilege asserter (inclusive) shall not exceed the value of the pathLenConstraint value in the entity's basicAttConstraints extension by more than 2. This is because the pathLenConstraint limits the number of intermediary certificates between the two endpoints (i.e., the certificate containing the constraint and the end-entity certificate) so the maximum length is the value of that constraint plus the certificates that are the endpoints.

If **delegatedNameConstraints** extension is present in any of the certificates in the delegation path, the constraints are processed in the same way as the **nameConstraints** extension is processed in the certification path processing procedure in clause 12.

If the acceptableCertPolicies extension is present in any of the certificates in the delegation path, the privilege verifier shall ensure that the authentication of each subsequent entity in the delegation path is done with a public-key certificate that contains at least one of the acceptable policies.

### 18.3.2.1 Use of authority information access extension

The authority information access (AIA) extension is defined in IETF RFC 5280.

The AIA extension indicates how to access information and services for the issuer of the certificate in which the extension appears. In the context of attribute certificates, it is used to point to information about the AA that issued the attribute certificate in which it appears. This information may include online validation services and AA policy data. (Note that the location of ACRLs is not specified in this extension.) This extension may be included in end-entity or AA ACs, and it MUST be non-critical.

Each entry in the sequence AuthorityInfoAccessSyntax describes the format and location of additional information provided by the AA that issued the attribute certificate in which this extension appears. The type and format of the additional information is specified by the AccessMethod component; the accessLocation component specifies the location of this additional information. The retrieval mechanism may be implied by the accessMethod or specified by accessLocation.

In an attribute certificate, the id-ad-calsuers OID is used when the additional information lists ACs that were issued to and used by the AA to issue the attribute certificate containing this extension. The referenced attribute certificate(s) is/are intended to aid relying parties in the selection of an attribute certification path that terminates at a point (SOA or AA) trusted by the relying party.

When the id-ad-caIssuers OID appears as an accessMethod component, the accessLocation component describes the referenced description server and the access protocol to obtain the referenced ACs. The accessLocation component is defined as a GeneralName, which can take several forms. Where the information is available via HTTP, FTP, or LDAP, accessLocation should be a uniformResourceIdentifier.

The LDAP URI should specify a distinguishedName and an attribute and may specify a host name, for example:

ldap://ldap.example.com/cn=Some%20Manager,dc=example,dc=com?attributeCertificateAttribute;binary

Omitting the host name (e.g., ldap:///cn=Some%20Manager,dc=example,dc=com?attributeCertificateAttribute;binary) has the effect of specifying the use of whatever LDAP server is locally configured. The URI should list the appropriate

attribute description for the attribute holding DER encoded ACs. Note that in LDAP it is generally not possible to specify the exact set of ACs that were used to issue the attribute certificate containing this extension, but rather the accessLocation points to all the ACs belonging to the issuer of the attribute certificate containing this extension.

The ftp and http URIs should specify either the single DER encoded attribute certificate that was used to issue the attribute certificate containing this extension, or a filestore directory containing the set of ACs belonging to the issuer of the attribute certificate containing this extension. Individual DER encoded attribute certificates should have a file name ending in .ace, for example:

http://www.example.com/ACs/dc=com/dc=example/cn=Some%20Manager/leader.ace

The filestore directory containing the complete set of ACs for the same entity might be:

ftp://www.example.com/ACs/dc=com/dc=example/cn=Some%20Manager/

Where the information is available via the Directory Access Protocol (DAP), accessLocation should be a directoryName. The entry for that directoryName contains AA ACs in the attributeCertificateAttribute attribute. When the information is available via electronic mail accessLocation should be an rfc822Name. The semantics of other calsuers accessLocation name forms are not defined.

## 18.3.2.2 Use of authority key identifier

The AKI is used to identify the public key to be used to verify the signature on the attribute certificate in which this extension It is recommended that the authorityCertIssuer authorityCertSerialNumber component are used together to identify and optionally locate the public-key certificate of the attribute certificate issuer as follows. The GeneralNames of the authorityCertIssuer component should be used to name the CA which issued the public-key certificate and also to optionally identify where the public-key certificate can be found when it is available via http, ftp, or ldap. In the latter case, one of the GeneralNames should be a uniformResourceIdentifier as specified in clause 18.3.2.1, and should point to either the LDAP entry holding the public key-certificate or the filestore directory holding the public-key certificate or the actual file containing the publickey certificate of the attribute certificate issuer. The authorityCertSerialNumber component is used to specify the serial number of the specific public-key certificate to be used, from the possible set of public-key certificates issued to the attribute certificate issuer.

## 18.3.3 Verify privilege delegation

No delegator can delegate privilege that is greater than the privilege they own. The domination rule in the attribute descriptor attribute provides the rules for when a given value is 'less than' another value for the attribute being delegated.

For each certificate in the delegation path, including the direct privilege asserter's certificate, the privilege verifier shall ensure that the delegator was authorized to delegate the privilege they own and that the privilege delegated was not greater than the privilege owned.

For each of these certificates, the privilege verifier shall compare the delegated privilege with the privilege owned by that delegator, in accordance with the domination rule for the privilege. The privilege owned by the delegator is obtained from the adjacent certificate in the delegation path, as described in clause 18.2. The comparison of the two privileges is done based on the domination rule discussed in clause 18.3.1.

## 18.3.4 Pass/fail determination

Assuming that a valid delegation path is established, the privileges of the direct privilege asserter are provided as input for the comparison against the privilege policy as discussed in clause 18.1 to determine whether or not the direct privilege asserter has sufficient privilege for the context of use.

# 19 PMI directory schema

This clause defines the directory schema elements used to represent PMI information in the Directory. It includes specification of relevant object classes, attributes and attribute value matching rules.

## 19.1 PMI directory object classes

This subclause defines object class definitions for representing PMI objects in the Directory.

#### 19.1.1 PMI user object class

The PMI user object class is used in defining entries for objects that may be the holder of attribute certificates.

#### 19.1.2 PMI AA object class

The PMI AA object class is used in defining entries for objects that act as attribute authorities.

## 19.1.3 PMI SOA object class

The PMI SOA object class is used in defining entries for objects that act as sources of authority. Note that if the object was authorized to act as an SOA through issuance of a public-key certificate containing the **sOAIdentifier** extension, a directory entry representing that object would also contain the **pkiCA** object class.

### 19.1.4 Attribute certificate CRL distribution point object class

The attribute certificate CRL distribution point object class is used in defining entries for objects that contain attribute certificate and/or attribute authority revocation list segments. This auxiliary class is intended to be combined with the crlDistributionPoint structural object class when instantiating entries. Since the certificateRevocationList and authorityRevocationList attributes are optional in that class, it is possible to create entries which contain, for example, only an attribute authority revocation list or entries which contain revocation lists of multiple types, depending on the requirements.

## 19.1.5 PMI delegation path object class

The PMI delegation path object class is used in defining entries for objects that may contain delegation paths. It will generally be used in conjunction with entries of structural object class **pmiAA**.

### 19.1.6 Privilege policy object class

The privilege policy object class is used in defining entries for objects that contain privilege policy information.

### 19.1.7 Protected privilege policy object class

The protected privilege policy object class is used in defining entries for objects that contain privilege policies protected within attribute certificates.

## 19.2 PMI directory attributes

This subclause defines directory attributes used to store PMI data in directory entries.

#### 19.2.1 Attribute certificate attribute

The following attribute contains end-entity attribute certificates issued to a specific holder and is stored in the directory entry of that holder.

#### 19.2.2 AA certificate attribute

The following attribute contains attribute certificates issued to an AA and is stored in the directory entry of the holder AA.

### 19.2.3 Attribute descriptor certificate attribute

The following attribute contains attribute certificates issued by an SOA that contain the attributeDescriptor extension. These attribute certificates contain the valid syntax and domination rule specification of privilege attributes and is stored in the directory entry of the issuing SOA.

### 19.2.4 Attribute certificate revocation list attribute

The following attribute contains a list of revoked attribute certificates. These lists may be stored in the directory entry of the issuing authority, or other directory entry (e.g., a distribution point).

### 19.2.5 End-entity attribute certificate revocation list attribute type

A value of the following attribute type contains a list of revoked end-entity attribute certificates.

#### 19.2.6 AA certificate revocation list attribute

The following attribute contains a list of revoked attribute certificates issued to AAs. These lists may be stored in the directory entry of the issuing authority or other directory entry (e.g., a distribution point).

### 19.2.7 Delegation path attribute

The delegation path attribute contains delegation paths, each consisting of a sequence of attribute certificates.

This attribute can be stored in the AA directory entry and would contain some delegation paths from that AA to other AAs. This attribute, if used, enables a more efficient retrieval of delegated attribute certificates that form frequently used delegation paths. As such, there are no specific requirements for this attribute to be used and the set of values that are stored in the attribute is unlikely to represent the complete set of delegation paths for any given AA.

### 19.2.8 Privilege policy attribute

The privilege policy attribute contains information about privilege policies.

The policyIdentifier component includes the object identifier registered for the particular privilege policy.

If content is present, the complete content of the privilege policy is included.

If **pointer** is present, the **name** component references one or more locations where a copy of the privilege policy can be located. If the **hash** component is present, it contains a HASH of the content of the privilege policy that should be found at a referenced location. This hash can be used to perform an integrity check of the referenced document.

### 19.2.9 Protected privilege policy attribute

The protected privilege policy attribute contains privilege policies, protected within attribute certificates.

Note that unlike typical attribute certificates, those within the **protPrivPolicy** attribute contain privilege policies, not privileges. The issuer and holder components of these attribute certificates identify the same entity. The attribute that is included in the attribute certificate contained within the **protPrivPolicy** attribute is either the **privPolicy** attribute or the **xmlPrivPolicy** attribute.

### 19.2.10 XML Protected privilege policy attribute

The XML protected privilege policy attribute contains XML encoded privilege policy information.

## 19.3 PMI general directory matching rules

This subclause defines matching rules for PMI directory attributes.

#### 19.3.1 Attribute certificate exact match

The attribute certificate exact match rule compares for equality a presented value with an attribute value of type AttributeCertificate.

This matching rule returns TRUE if the components in the attribute value match those in the presented value.

#### 19.3.2 Attribute certificate match

The attribute certificate matching rule compares a presented value with an attribute value of type AttributeCertificate. This matching rule allows more complex matching than the certificateExactMatch.

```
attributeCertificateMatch MATCHING-RULE ::= {
 SYNTAX AttributeCertificateAssertion
         id-mr-attributeCertificateMatch }
AttributeCertificateAssertion ::= SEQUENCE {
                   [0] CHOICE {
   baseCertificateID [0] IssuerSerial,
   holderName
                     [1] GeneralNames,
    ... } OPTIONAL,
  issuer
                     [1] GeneralNames OPTIONAL,
 attCertValidity
                    [2] GeneralizedTime OPTIONAL,
                   [3] SET OF AttributeType OPTIONAL,
 attType
  ... }
-- At least one component of the sequence shall be present
```

The matching rule returns TRUE if all of the components that are present in the presented value match the corresponding components of the attribute value, as follows:

- baseCertificateID matches if it is equal to the IssuerSerial component of the stored attribute value;
- holderName matches if the stored attribute value contains the name extension with the same name type
  as indicated in the presented value;
- issuer matches if the stored attribute value contains the name component of the same name type as indicated in the presented value;
- attCertValidity matches if it falls within the specified validity period of the stored attribute value; and
- for each attType in the presented value, there is an attribute of that type present in the attributes component of the stored value.

#### 19.3.3 Holder issuer match

The attribute certificate holder issuer match rule compares for equality a presented value of the holder and/or issuer components of a presented value with an attribute value of type AttributeCertificate.

```
holderIssuerMatch MATCHING-RULE ::= {
```

```
SYNTAX HolderIssuerAssertion
ID id-mr-holderIssuerMatch }

HolderIssuerAssertion ::= SEQUENCE {
  holder [0] Holder OPTIONAL,
  issuer [1] AttCertIssuer OPTIONAL,
  ... }
```

This matching rule returns TRUE if all the components that are present in the presented value match the corresponding components of the attribute value.

## 19.3.4 Delegation path match

The delegationPathMatch match rule compares for equality a presented value with an attribute value of type delegationPath. A privilege verifier may use this matching rule to select a path beginning with a certificate issued by its SOA and ending with a certificate issued to the AA that issued the end-entity holder certificate being validated.

```
delegationPathMatch MATCHING-RULE ::= {
   SYNTAX   DelMatchSyntax
   ID        id-mr-delegationPathMatch }

DelMatchSyntax ::= SEQUENCE {
   firstIssuer   AttCertIssuer,
   lastHolder   Holder,
   ... }
```

This matching rule returns TRUE if the presented value in the **firstIssuer** component matches the corresponding elements of the **issuer** component of the first certificate in the **SEQUENCE** in the stored value and the presented value in the **lastHolder** component matches the corresponding elements of the **holder** component of the last certificate in the **SEQUENCE** in the stored value. This matching rule returns FALSE if either match fails.

## 19.3.5 Extension presence match

The extension presence match rule compares for equality a presented object identifier value, identifying a particular extension, with the **extensions** component of a certificate.

```
extensionPresenceMatch MATCHING-RULE ::= {
   SYNTAX     EXTENSION.&id
   ID     id-mr-extensionPresenceMatch }
```

This matching rule returns TRUE if the certificate contains the particular extension.

#### Annex A

# Public-key and attribute certificate frameworks

(This annex forms an integral part of this Recommendation | International Standard.)

This annex includes all of the ASN.1 type, value, and information object class definitions contained in this Specification in the form of three ASN.1 modules: AuthenticationFramework, CertificateExtensions and AttributeCertificateDefinitions.

```
-- A.1 - Authentication framework module
AuthenticationFramework
  {joint-iso-itu-t ds(5) module(1) authenticationFramework(7) 9}
DEFINITIONS ::=
REGIN
-- EXPORTS All
The types and values defined in this module are exported for use in the other ASN.1
modules contained within the Directory Specifications, and for the use of other
applications which will use them to access Directory services. Other applications may
use them for their own purposes, but this will not constrain extensions and
modifications needed to maintain or improve the Directory service.
*/
IMPORTS
     id-asx, id-at, id-ldx, id-lsx, id-mr, id-nf, id-oa, id-oc, id-sc
    FROM UsefulDefinitions
      {joint-iso-itu-t ds(5) module(1) usefulDefinitions(0) 9} WITH SUCCESSORS
  ATTRIBUTE, Attribute { }, DistinguishedName, distinguishedNameMatch, MATCHING-RULE, Name,
NAME-FORM, OBJECT-CLASS,
  objectIdentifierMatch, RelativeDistinguishedName, SYNTAX-NAME, top
    FROM InformationFramework
      {joint-iso-itu-t ds(5) module(1) informationFramework(1) 9} WITH SUCCESSORS
 bitStringMatch, boolean, booleanMatch, caseExactMatch, commonName,
 directoryString, generalizedTime,
  generalizedTimeMatch, generalizedTimeOrderingMatch, integer, integerMatch,
  integerOrderingMatch, octetString, octetStringMatch,
  UnboundedDirectoryString, UniqueIdentifier, uri
    FROM SelectedAttributeTypes
      {joint-iso-itu-t ds(5) module(1) selectedAttributeTypes(5) 9} WITH SUCCESSORS
  algorithmIdentifierMatch, certificateExactMatch, certificateListExactMatch,
  certificatePairExactMatch, CertificatePoliciesSyntax, CertPolicyId, GeneralNames,
  KeyUsage, pkiPathMatch, policyMatch,
  CertificateAssertion, CertificateExactAssertion, CertificateListAssertion,
  CertificateListExactAssertion, CertificatePairAssertion,
  CertificatePairExactAssertion
      FROM CertificateExtensions
        {joint-iso-itu-t ds(5) module(1) certificateExtensions(26) 9} WITH SUCCESSORS ;
-- parameterized types
SIGNATURE ::= SEQUENCE {
  agorithmIdentifier AlgorithmIdentifier{{SupportedAlgorithms}},
  signature
                      BIT STRING,
  ...}
SIGNED{ToBeSigned} ::= SEQUENCE {
  toBeSigned
                          ToBeSigned,
  algorithmIdentifier
                          AlgorithmIdentifier{{SupportedAlgorithms}},
  signature
                          BIT STRING,
[[4:
  altAlgorithmIdentifier AlgorithmIdentifier{{SupportedAltAlgorithms}} OPTIONAL,
                          BIT STRING OPTIONAL]]
  altSignature
```

```
ISO/IEC 9594-8:2020 (E)
  } (WITH COMPONENTS {..., altAlgorithmIdentifier PRESENT, altSignature PRESENT } |
     WITH COMPONENTS {..., altAlgorithmIdentifier ABSENT, altSignature ABSENT } )
HASH{ToBeHashed} ::= SEQUENCE {
  algorithmIdentifier AlgorithmIdentifier{{SupportedAlgorithms}},
  hashValue
                       BIT STRING (CONSTRAINED BY {
   -- shall be the result of applying a hashing procedure to the DER-encoded
   -- octets of a value of -- ToBeHashed } ),
ENCRYPTED{ToBeEnciphered} ::= BIT STRING (CONSTRAINED BY {
   -- shall be the result of applying an encipherment procedure
   -- to the BER-encoded octets of a value of -- ToBeEnciphered } )
ENCRYPTED-HASH{ToBeSigned} ::= BIT STRING (CONSTRAINED BY {
  -- shall be the result of applying a hashing procedure to the DER-encoded (see 6.2)
  -- octets of a value of -- ToBeSigned -- and then applying an encipherment procedure
  -- to those octets -- } )
ALGORITHM ::= CLASS {
  &Type
                OPTIONAL,
                OBJECT IDENTIFIER UNIQUE }
  &id
WITH SYNTAX {
  [ PARMS
                 &Type]
  IDENTIFIED BY &id }
AlgorithmIdentifier{ALGORITHM:SupportedAlgorithms} ::= SEQUENCE {
 algorithm ALGORITHM.&id({SupportedAlgorithms}),
parameters ALGORITHM.&Type({SupportedAlgorithms}{@algorithm}) OPTIONAL,
  ...}
/* The definitions of the following information object sets are deferred to referencing
specifications having a requirement for specific information object sets.*/
SupportedAlgorithms ALGORITHM ::= {...}
SupportedAltAlgorithms ALGORITHM ::= {...}
FingerPrint {ToBeFingerprinted} ::= SEQUENCE {
  algorithmIdentifier AlgorithmIdentifier{{SupportedAlgorithms}},
fingerprint BIT STRING,
  ...}
ecPublicKey ALGORITHM ::= { -- copied IETF RFC 5480
              SupportedCurves
  IDENTIFIED BY id-ecPublicKey }
id-ecPublicKey OBJECT IDENTIFIER ::= {iso(1) member-body(2) us(840) ansi-X9-62(10045)
                                       keyType(2) 1 }
/* The definitions of the following information value set is deferred to referencing
specifications having a requirement for specific value sets.*/
SupportedCurves OBJECT IDENTIFIER ::= {dummyCurv, ...}
dummyCurv OBJECT IDENTIFIER ::= {2 5 5}
-- public-key certificate definition
Certificate ::= SIGNED{TBSCertificate}
TBSCertificate ::= SEQUENCE {
                          [0] Version DEFAULT v1,
 version
  serialNumber
                                 CertificateSerialNumber,
  signature
                                 AlgorithmIdentifier{{SupportedAlgorithms}},
```

Name, Validity,

Name,

issuerUniqueIdentifier [1] IMPLICIT UniqueIdentifier OPTIONAL,

SubjectPublicKeyInfo,

issuer

. . . ,

128

validity subject

subjectPublicKeyInfo

```
[[2: -- if present, version shall be v2 or v3
  subjectUniqueIdentifier [2] IMPLICIT UniqueIdentifier OPTIONAL]],
  [[3: -- if present, version shall be v2 or v3
                           [3] Extensions OPTIONAL ]]
  -- If present, version shall be v3]]
 } (CONSTRAINED BY { -- shall be DER encoded -- } )
Version ::= INTEGER \{v1(0), v2(1), v3(2)\}
CertificateSerialNumber ::= INTEGER
Validity ::= SEQUENCE {
 notBefore Time,
 notAfter
            Time.
  ... }
SubjectPublicKeyInfo ::= SEQUENCE {
               AlgorithmIdentifier{{SupportedAlgorithms}},
  subjectPublicKey PublicKey,
  ...}
PublicKey ::= BIT STRING
Time ::= CHOICE {
 utcTime
                   UTCTime,
  generalizedTime GeneralizedTime }
Extensions ::= SEQUENCE SIZE (1..MAX) OF Extension
-- For those extensions where ordering of individual extensions within the SEQUENCE is
-- significant, the specification of those individual extensions shall include the
-- rules for the significance of the order therein
Extension ::= SEQUENCE {
           EXTENSION.&id({ExtensionSet}),
 extnId
 critical BOOLEAN DEFAULT FALSE,
  extnValue OCTET STRING
    (CONTAINING EXTENSION. &ExtnType({ExtensionSet}{@extnId})
      ENCODED BY der),
  ...}
der OBJECT IDENTIFIER ::=
  {joint-iso-itu-t asn1(1) ber-derived(2) distinguished-encoding(1)}
ExtensionSet EXTENSION ::= {...}
EXTENSION ::= CLASS {
  &id
               OBJECT IDENTIFIER UNIQUE,
  &ExtnType }
WITH SYNTAX {
 SYNTAX
                &ExtnType
 IDENTIFIED BY &id }
-- other PKI certificate constructs
Certificates ::= SEQUENCE {
 userCertificate Certificate.
 certificationPath ForwardCertificationPath OPTIONAL,
ForwardCertificationPath ::= SEQUENCE SIZE (1..MAX) OF CrossCertificates
CrossCertificates ::= SET SIZE (1..MAX) OF Certificate
CertificationPath ::= SEQUENCE {
 userCertificate
                   Certificate
  the CACertificates SEQUENCE SIZE (1..MAX) OF Certificate Pair OPTIONAL,
  ...}
PkiPath ::= SEQUENCE SIZE (1..MAX) OF Certificate
```

```
ISO/IEC 9594-8:2020 (E)
-- certificate revoc
```

```
-- certificate revocation list (CRL)
CertificateList ::= SIGNED{CertificateListContent}
CertificateListContent ::= SEQUENCE {
 version
                      Version OPTIONAL,
  -- if present, version shall be v2
 signature
                 AlgorithmIdentifier{{SupportedAlgorithms}},
 issuer
                     Name,
               Time,
  thisUpdate
                      Time OPTIONAL,
 nextUpdate
  revokedCertificates SEQUENCE OF SEQUENCE {
   serialNumber CertificateSerialNumber, revocationDate Time,
   crlEntryExtensions Extensions OPTIONAL,
   ...} OPTIONAL,
  . . . ,
                [0] Extensions OPTIONAL }
  crlExtensions
CertAVL ::= SIGNED {TBSCertAVL}
TBSCertAVL ::= SEQUENCE {
                        [0] IMPLICIT Version DEFAULT v1,
 version
 serialNumber
                            AvlSerialNumber OPTIONAL,
 signature
                             AlgorithmIdentifier {{SupportedAlgorithms}},
                             Name.
 issuer
  constrained
                             BOOLEAN,
                            SEQUENCE (SIZE (1..MAX)) OF SEQUENCE {
  entries
                              CHOICE {
   idType
     certIdentifier
                          [0] PKCertIdentifier,
     entityGroup
                                DistinguishedName, -- only for constrained = FALSE
     ... },
    entryExtensions [1] IMPLICIT Extensions OPTIONAL,
   ... },
  . . . ,
                             Extensions OPTIONAL }
  avlExtensions
AvlSerialNumber ::= INTEGER (0..MAX)
PKCertIdentifier ::= CHOICE {
 issuerSerialNumber
                             IssuerSerialNumber,
  fingerprintPKC [0] IMPLICIT FingerPrint {Certificate},
fingerprintPK [1] IMPLICIT FingerPrint {PublicKey},
 fingerprintPK
  ...}
IssuerSerialNumber ::= SEQUENCE {
 issuer Name,
  serialNumber CertificateSerialNumber,
  ...}
-- PKI object classes
pkiUser OBJECT-CLASS ::= {
              {top}
auxiliary
 SUBCLASS OF
 KTND
                   {userCertificate}
 MAY CONTAIN
 LDAP-NAME
                    {"pkiUser"}
 LDAP-DESC
                      "X.509 PKI User"
                     id-oc-pkiUser }
pkiCA OBJECT-CLASS ::= {
 SUBCLASS OF
                {top}
 KIND
                     auxiliary
                     {cACertificate |
 MAY CONTAIN
                      certificateRevocationList |
                      eepkCertificateRevocationList |
                      authorityRevocationList |
                      crossCertificatePair}
 LDAP-NAME
                      {"pkiCA"}
```

130

```
LDAP-DESC
                     "X.509 PKI Certificate Authority"
                     id-oc-pkiCA }
  TD
cRLDistributionPoint OBJECT-CLASS ::= {
 SUBCLASS OF
                     {top}
 KIND
                     structural
 MUST CONTAIN
                     {commonName}
                     {certificateRevocationList |
 MAY CONTAIN
                     eepkCertificateRevocationList |
                      authorityRevocationList |
                      deltaRevocationList}
 LDAP-NAME
                      {"cRLDistributionPoint"}
 LDAP-DESC
                     "X.509 CRL distribution point"
 ID
                     id-oc-cRLDistributionPoint }
cRLDistPtNameForm NAME-FORM ::= {
                    cRLDistributionPoint
 WITH ATTRIBUTES
                     {commonName}
  ID
                     id-nf-cRLDistPtNameForm }
deltaCRL OBJECT-CLASS ::= {
 SUBCLASS OF {top}
  KTND
                     auxiliary
 MAY CONTAIN {deltaRevocationList}
 LDAP-NAME
                    {"deltaCRL"}
 LDAP-DESC
                     "X.509 delta CRL"
                     id-oc-deltaCRL }
cpCps OBJECT-CLASS ::= {
 SUBCLASS OF {top}
  KIND
                    auxiliary
 MAY CONTAIN
                    {certificatePolicy |
                      certificationPracticeStmt}
 LDAP-NAME
                     {"cpCps"}
 LDAP-DESC
                     "Certificate Policy and Certification Practice Statement"
                     id-oc-cpCps }
pkiCertPath OBJECT-CLASS ::= {
 SUBCLASS OF {top}
 KIND
                     auxiliary
 MAY CONTAIN
                     {pkiPath}
 LDAP-NAME
                     {"pkiCertPath"}
                     "PKI Certification Path"
 LDAP-DESC
 ID
                     id-oc-pkiCertPath }
-- PKI directory attributes
userCertificate ATTRIBUTE ::= {
 WITH SYNTAX
                          Certificate
 EQUALITY MATCHING RULE
                         certificateExactMatch
 LDAP-SYNTAX
                          x509Certificate.&id
 LDAP-NAME
                          {"userCertificate"}
 LDAP-DESC
                          "X.509 user certificate"
                          id-at-userCertificate }
cACertificate ATTRIBUTE ::= {
 WITH SYNTAX
                          Certificate
 EQUALITY MATCHING RULE certificateExactMatch
 LDAP-SYNTAX
                          x509Certificate.&id
 LDAP-NAME
                          {"cACertificate"}
  LDAP-DESC
                          "X.509 CA certificate"
  TD
                          id-at-cAcertificate }
crossCertificatePair ATTRIBUTE ::= {
                          CertificatePair
 WITH SYNTAX
 EQUALITY MATCHING RULE
                          certificatePairExactMatch
 LDAP-SYNTAX
                          x509CertificatePair.&id
 LDAP-NAME
                          {"crossCertificatePair"}
 LDAP-DESC
                          "X.509 cross certificate pair"
  ID
                          id-at-crossCertificatePair }
```

```
CertificatePair ::= SEQUENCE {
  issuedToThisCA [0] Certificate OPTIONAL,
  issuedByThisCA [1] Certificate OPTIONAL,
  (WITH COMPONENTS { ..., issuedToThisCA PRESENT} |
  WITH COMPONENTS { ..., issuedByThisCA PRESENT})
certificateRevocationList ATTRIBUTE ::= {
 WITH SYNTAX
                          CertificateList
 EQUALITY MATCHING RULE certificateListExactMatch
  LDAP-SYNTAX
                          x509CertificateList.&id
  LDAP-NAME
                           {"certificateRevocationList"}
 T.DAP-DESC
                           "X.509 certificate revocation list"
  ID
                           id-at-certificateRevocationList }
eepkCertificateRevocationList ATTRIBUTE ::= {
 WITH SYNTAX
                          CertificateList
 EQUALITY MATCHING RULE
                           certificateListExactMatch
 LDAP-SYNTAX
                           x509CertificateList.&id
 LDAP-NAME
                           {"eepkCertificateRevocationList"}
 LDAP-DESC
                           "X.509 EEPK certificate revocation list"
  TD
                           id-at-eepkCertificateRevocationList }
authorityRevocationList ATTRIBUTE ::= {
 WITH SYNTAX
                          CertificateList
 EQUALITY MATCHING RULE certificateListExactMatch
 T.DAP-SYNTAX
                           x509CertificateList.&id
  LDAP-NAME
                           { "authorityRevocationList" }
 LDAP-DESC
                           "X.509 authority revocation list"
 ID
                           id-at-authorityRevocationList }
deltaRevocationList ATTRIBUTE ::= {
 WITH SYNTAX
                          CertificateList
  EQUALITY MATCHING RULE
                          certificateListExactMatch
 LDAP-SYNTAX
                           x509CertificateList.&id
 LDAP-NAME
                           {"deltaRevocationList"}
 LDAP-DESC
                           "X.509 delta revocation list"
  ID
                           id-at-deltaRevocationList }
supportedAlgorithms ATTRIBUTE ::= {
                           SupportedAlgorithm
 WITH SYNTAX
 EQUALITY MATCHING RULE
                           algorithmIdentifierMatch
 LDAP-SYNTAX
                           x509SupportedAlgorithm.&id
  LDAP-NAME
                           {"supportedAlgorithms"}
  LDAP-DESC
                           "X.509 support algorithms"
  ID
                           id-at-supportedAlgorithms }
SupportedAlgorithm ::= SEQUENCE {
  algorithmIdentifier
                                   AlgorithmIdentifier{{SupportedAlgorithms}},
  intendedUsage
                              [0]
                                  KeyUsage OPTIONAL,
  intendedCertificatePolicies [1]
                                  CertificatePoliciesSyntax OPTIONAL,
  ...}
certificationPracticeStmt ATTRIBUTE ::= {
 WITH SYNTAX InfoSyntax
               id-at-certificationPracticeStmt }
InfoSyntax ::= CHOICE {
  content UnboundedDirectoryString,
 pointer SEQUENCE {
            GeneralNames,
   hash
            HASH{HashedPolicyInfo} OPTIONAL,
   ... },
  ... }
POLICY ::= TYPE-IDENTIFIER
HashedPolicyInfo ::= POLICY.&Type({Policies})
Policies POLICY ::= {...} -- Defined by implementors
```

```
certificatePolicy ATTRIBUTE ::= {
 WITH SYNTAX
                         PolicySyntax
 EQUALITY MATCHING RULE policyMatch
                          id-at-certificatePolicy }
PolicySyntax ::= SEQUENCE {
  policyIdentifier PolicyID,
                   InfoSyntax,
 policySyntax
  ...}
PolicyID ::= CertPolicyId
pkiPath ATTRIBUTE ::= {
 WITH SYNTAX
                           PkiPath
                          pkiPathMatch
 EQUALITY MATCHING RULE
                           id-at-pkiPath }
supportedPublicKeyAlgorithms ATTRIBUTE ::= {
                         SupportedPublicKeyAlgorithms
 WITH SYNTAX
 EQUALITY MATCHING RULE algorithmIdentifierMatch
                         x509SupportedPublicKeyAlgos.&id
 LDAP-SYNTAX
  LDAP-NAME
                         {"supportedPublicKeyAlgorithms"}
 LDAP-DESC
                         "X.509 supported publiv key algorithms"
                         id-at-supportedPublicKeyAlgorithms }
  TD
SupportedPublicKeyAlgorithms ::= SEQUENCE {
  algorithmIdentifier
                           AlgorithmIdentifier{{SupportedPublicKeyAlgos}},
 minKeySize
                           INTEGER.
  extensions
                      [0] SEQUENCE SIZE (1..MAX) OF OidOrAttr OPTIONAL,
  ...}
SupportedPublicKeyAlgos ALGORITHM ::= { ... }
OidOrAttr ::= CHOICE {
           ATTRIBUTE.&id ({ ExtAttributes }),
  attribute Attribute {{ ExtAttributes }},
ExtAttributes ATTRIBUTE ::= {...}
userPassword ATTRIBUTE ::= {
 WITH SYNTAX
                           OCTET STRING(SIZE (0..MAX))
 EQUALITY MATCHING RULE
                           octetStringMatch
 LDAP-SYNTAX
                           octetString.&id
 LDAP-NAME
                           { "userPassword" }
  ID
                           id-at-userPassword }
-- LDAP attribute syntaxes defined by this Specification
x509SupportedPublicKeyAlgos SYNTAX-NAME ::= {
                    "X.509 supported publiv key algorithms"
 LDAP-DESC
 DIRECTORY SYNTAX SupportedPublicKeyAlgorithms
                    id-asx-x509SupportedPublicKeyAlgos }
-- LDAP syntaxes defined by IETF RFC 4523
x509Certificate SYNTAX-NAME ::= {
 LDAP-DESC "X.509 Certificate"
 DIRECTORY SYNTAX Certificate
 ID
                   id-lsx-x509Certificate }
x509CertificateList SYNTAX-NAME ::= {
                   "X.509 Certificate List"
 LDAP-DESC
 DIRECTORY SYNTAX CertificateList
                   id-lsx-x509CertificateList }
x509CertificatePair SYNTAX-NAME ::= {
  LDAP-DESC
                   "X.509 Certificate Pair"
 DIRECTORY SYNTAX CertificatePair
                   id-lsx-x509CertificatePair }
x509SupportedAlgorithm SYNTAX-NAME ::= {
```

```
"X.509 Supported Algorithm"
 DIRECTORY SYNTAX SupportedAlgorithm
                   id-lsx-x509SupportedAlgorithm }
-- object identifier assignments
-- object classes
id-oc-cRLDistributionPoint
                                   OBJECT IDENTIFIER ::= {id-oc 19}
id-oc-pkiUser
                                   OBJECT IDENTIFIER ::= {id-oc 21}
                                   OBJECT IDENTIFIER ::= {id-oc 22}
id-oc-pkiCA
                                   OBJECT IDENTIFIER ::= {id-oc 23}
id-oc-deltaCRL
id-oc-cpCps
                                   OBJECT IDENTIFIER ::= {id-oc 30}
id-oc-pkiCertPath
                                  OBJECT IDENTIFIER ::= {id-oc 31}
-- name forms
id-nf-cRLDistPtNameForm
                                   OBJECT IDENTIFIER ::= {id-nf 14}
-- directory attributes
                                   OBJECT IDENTIFIER ::= {id-at 35}
id-at-userPassword
id-at-userCertificate
                                   OBJECT IDENTIFIER ::= {id-at 36}
                                   OBJECT IDENTIFIER ::= {id-at 37}
id-at-cAcertificate
id-at-authorityRevocationList
                                  OBJECT IDENTIFIER ::= {id-at 38}
id-at-crossCertificatePair
                                  OBJECT IDENTIFIER ::= {id-at 40}
id-at-supportedAlgorithms
                                   OBJECT IDENTIFIER ::= {id-at 52}
id-at-deltaRevocationList
                                  OBJECT IDENTIFIER ::= {id-at 53}
id-at-certificationPracticeStmt
                                  OBJECT IDENTIFIER ::= {id-at 68}
                                  OBJECT IDENTIFIER ::= {id-at 69}
id-at-certificatePolicy
id-at-pkiPath
                                  OBJECT IDENTIFIER ::= {id-at 70}
id-at-eepkCertificateRevocationList OBJECT IDENTIFIER ::= {id-at 101}
id-at-supportedPublicKeyAlgorithms OBJECT IDENTIFIER ::= {id-at 103}
-- Syntaxes defined by this Specification
id-asx-x509SupportedPublicKeyAlgos OBJECT IDENTIFIER ::= {id-asx 10}
-- LDAP defined syntaxes
id-lsx-x509Certificate
                                  OBJECT IDENTIFIER ::= {id-lsx 8}
id-lsx-x509CertificateList
                                  OBJECT IDENTIFIER ::= {id-lsx 9}
id-lsx-x509CertificatePair
                                  OBJECT IDENTIFIER ::= {id-lsx 10}
id-lsx-x509SupportedAlgorithm
                                  OBJECT IDENTIFIER ::= {id-lsx 49}
END -- AuthenticationFramework
-- A.2 - Certificate extensions module
CertificateExtensions
 {joint-iso-itu-t ds(5) module(1) certificateExtensions(26) 9}
DEFINITIONS IMPLICIT TAGS ::=
REGIN
-- EXPORTS ALL
IMPORTS
  id-at, id-ce, id-ldx, id-mr
   FROM UsefulDefinitions
     {joint-iso-itu-t ds(5) module(1) usefulDefinitions(0) 9} WITH SUCCESSORS
  Name, RelativeDistinguishedName, Attribute{}, MATCHING-RULE,
  SupportedAttributes, SYNTAX-NAME
    FROM InformationFramework
      {joint-iso-itu-t ds(5) module(1) informationFramework(1) 9} WITH SUCCESSORS
 AvlSerialNumber, CertificateSerialNumber, CertificateList, AlgorithmIdentifier{},
 EXTENSION, Time, PolicyID, SupportedAlgorithms
   FROM AuthenticationFramework
```

134

```
{joint-iso-itu-t ds(5) module(1) authenticationFramework(7) 9} WITH SUCCESSORS
  UnboundedDirectoryString
    FROM SelectedAttributeTypes
      {joint-iso-itu-t ds(5) module(1) selectedAttributeTypes(5) 9} WITH SUCCESSORS
  ORAddress
    FROM PkiPmiExternalDataTypes
      {joint-iso-itu-t ds(5) module(1) pkiPmiExternalDataTypes(40) 9} WITH SUCCESSORS ;
-- Unless explicitly noted otherwise, there is no significance to the ordering
-- of components of a SEQUENCE OF construct in this Specification.
-- public-key certificate and CRL extensions
authorityKeyIdentifier EXTENSION ::= {
                AuthorityKeyIdentifier
  IDENTIFIED BY id-ce-authorityKeyIdentifier }
AuthorityKeyIdentifier ::= SEQUENCE {
 authorityCertIssuer [1] GeneralNames OPTIONAL, authorityCertSerialNumber [2] CertificateSerialNumber OPTIONAL,
  ... }
  (WITH COMPONENTS {..., authorityCertIssuer
                                                   PRESENT,
                         authorityCertSerialNumber PRESENT } |
  WITH COMPONENTS {..., authorityCertIssuer
                                                   ABSENT
                         authorityCertSerialNumber ABSENT } )
KeyIdentifier ::= OCTET STRING
subjectKeyIdentifier EXTENSION ::= {
  SYNTAX
           SubjectKeyIdentifier
  IDENTIFIED BY id-ce-subjectKeyIdentifier }
SubjectKeyIdentifier ::= KeyIdentifier
keyUsage EXTENSION ::= {
  SYNTAX
                KeyUsage
  IDENTIFIED BY id-ce-keyUsage }
KeyUsage ::= BIT STRING {
 digitalSignature (0),
  contentCommitment (1),
 keyEncipherment (2),
dataEncipherment (3),
 keyAgreement
                    (4),
 keyCertSign
                    (5),
  cRLSign
                    (6),
  encipherOnly
                    (7),
  decipherOnly
                    (8) }
extKeyUsage EXTENSION ::= {
                 SEQUENCE SIZE (1..MAX) OF KeyPurposeId
  SYNTAX
  IDENTIFIED BY id-ce-extKeyUsage }
KeyPurposeId ::= OBJECT IDENTIFIER
privateKeyUsagePeriod EXTENSION ::= {
                PrivateKeyUsagePeriod
  IDENTIFIED BY id-ce-privateKeyUsagePeriod }
PrivateKeyUsagePeriod ::= SEQUENCE {
  notBefore [0] GeneralizedTime OPTIONAL,
             [1] GeneralizedTime OPTIONAL,
 notAfter
  ... }
  (WITH COMPONENTS {..., notBefore PRESENT } |
  WITH COMPONENTS {..., notAfter PRESENT } )
certificatePolicies EXTENSION ::= {
```

SYNTAX

CertificatePoliciesSyntax

```
ISO/IEC 9594-8:2020 (E)
```

```
IDENTIFIED BY id-ce-certificatePolicies }
CertificatePoliciesSyntax ::= SEQUENCE SIZE (1..MAX) OF PolicyInformation
PolicyInformation ::= SEQUENCE {
 policyIdentifier CertPolicyId, policyQualifiers SEQUENCE SIZE (1..MAX) OF PolicyQualifierInfo OPTIONAL,
  ... }
CertPolicyId ::= OBJECT IDENTIFIER
PolicyQualifierInfo ::= SEQUENCE {
 policyQualifierId CERT-POLICY-QUALIFIER.&id({SupportedPolicyQualifiers}),
  qualifier
                     CERT-POLICY-OUALIFIER.&Oualifier
               ({SupportedPolicyQualifiers}{@policyQualifierId}) OPTIONAL,
  ...}
SupportedPolicyQualifiers CERT-POLICY-QUALIFIER ::= {...}
anyPolicy OBJECT IDENTIFIER ::= {id-ce-certificatePolicies 0}
CERT-POLICY-QUALIFIER ::= CLASS {
                       OBJECT IDENTIFIER UNIQUE,
  &Qualifier
                       OPTIONAL }
WITH SYNTAX {
  POLICY-QUALIFIER-ID &id
  [QUALIFIER-TYPE
                     &Qualifier] }
policyMappings EXTENSION ::= {
               PolicyMappingsSyntax
  SYNTAX
  IDENTIFIED BY id-ce-policyMappings }
PolicyMappingsSyntax ::= SEQUENCE SIZE (1..MAX) OF SEQUENCE {
  issuerDomainPolicy CertPolicyId, subjectDomainPolicy CertPolicyId,
authorizationValidation EXTENSION ::= {
  SYNTAX
                 AvlId
  IDENTIFIED BY id-ce-authorizationValidation }
AvlId ::= SEQUENCE {
  issuer
              Name,
  serialNumber AvlSerialNumber OPTIONAL,
subjectAltName EXTENSION ::= {
  SYNTAX GeneralNames
  IDENTIFIED BY id-ce-subjectAltName }
GeneralNames ::= SEQUENCE SIZE (1..MAX) OF GeneralName
GeneralName ::= CHOICE {
                              [0] INSTANCE OF OTHER-NAME,
 otherName
                              [1] IA5String,
[2] IA5String,
  rfc822Name
  dNSName
                              [3] ORAddress,
 x400Address
                              [4] Name,
  directoryName
  ediPartyName
                              [5] EDIPartyName,
  uniformResourceIdentifier [6] IA5String,
                             [7] OCTET STRING,
[8] OBJECT IDENTIFIER,
  iPAddress
  registeredID
  ...}
OTHER-NAME ::= TYPE-IDENTIFIER
EDIPartyName ::= SEQUENCE {
 nameAssigner [0] UnboundedDirectoryString OPTIONAL,
                [1] UnboundedDirectoryString,
 partyName
```

```
issuerAltName EXTENSION ::= {
  SYNTAX
          GeneralNames
  IDENTIFIED BY id-ce-issuerAltName }
subjectDirectoryAttributes EXTENSION ::= {
  SYNTAX
                  AttributesSyntax
  IDENTIFIED BY id-ce-subjectDirectoryAttributes }
AttributesSyntax ::= SEQUENCE SIZE (1..MAX) OF Attribute{{SupportedAttributes}}
associatedInformation EXTENSION ::= {
                  AttributesSyntax
  IDENTIFIED BY id-ce-associatedInformation }
basicConstraints EXTENSION ::= {
  SYNTAX BasicConstraintsSyntax IDENTIFIED BY id-ce-basicConstraints }
{\tt BasicConstraintsSyntax} \ ::= \ {\tt SEQUENCE} \ \{
                      BOOLEAN DEFAULT FALSE,
  pathLenConstraint INTEGER (0..MAX) OPTIONAL,
  ...}
nameConstraints EXTENSION ::= {
                 NameConstraintsSyntax
  IDENTIFIED BY id-ce-nameConstraints }
NameConstraintsSyntax ::= SEQUENCE {
  permittedSubtrees [0] GeneralSubtrees OPTIONAL, excludedSubtrees [1] GeneralSubtrees OPTIONAL,
  ... }
  (WITH COMPONENTS {..., permittedSubtrees PRESENT } |
   WITH COMPONENTS {..., excludedSubtrees PRESENT } )
GeneralSubtrees ::= SEQUENCE SIZE (1..MAX) OF GeneralSubtree
GeneralSubtree ::= SEQUENCE {
                 GeneralName,
  base
  minimum [0] BaseDistance DEFAULT 0, maximum [1] BaseDistance OPTIONAL,
  ... }
BaseDistance ::= INTEGER(0..MAX)
policyConstraints EXTENSION ::= {
                 PolicyConstraintsSyntax
  SYNTAX
  IDENTIFIED BY id-ce-policyConstraints }
{\tt PolicyConstraintsSyntax} \ ::= \ {\tt SEQUENCE} \ \{
  requireExplicitPolicy [0] SkipCerts OPTIONAL, inhibitPolicyMapping [1] SkipCerts OPTIONAL,
  (WITH COMPONENTS { ..., requireExplicitPolicy PRESENT } |
   WITH COMPONENTS {..., inhibitPolicyMapping PRESENT } )
SkipCerts ::= INTEGER(0..MAX)
inhibitAnyPolicy EXTENSION ::= {
  SYNTAX
                  SkipCerts
  IDENTIFIED BY id-ce-inhibitAnyPolicy }
cRLNumber EXTENSION ::= {
  SYNTAX
             CRLNumber
  IDENTIFIED BY id-ce-cRLNumber }
CRLNumber ::= INTEGER(0..MAX)
crlScope EXTENSION ::= {
                  CRLScopeSyntax
  IDENTIFIED BY id-ce-cRLScope }
```

```
CRLScopeSyntax ::= SEQUENCE SIZE (1..MAX) OF PerAuthorityScope
PerAuthorityScope ::= SEQUENCE {
  authorityName [0] GeneralName OPTIONAL, distributionPoint [1] DistributionPointName OPTIONAL,
  onlyContains [2] OnlyCertificateTypes OPTIONAL, onlySomeReasons [4] ReasonFlags OPTIONAL, serialNumberRange [5] NumberRange OPTIONAL,
  subjectKeyIdRange [6] NumberRange OPTIONAL, nameSubtrees [7] GeneralNames OPTIONAL,
  baseRevocationInfo [9] BaseRevocationInfo OPTIONAL,
OnlyCertificateTypes ::= BIT STRING {
           (0),
  authority (1),
  attribute (2)}
NumberRange ::= SEQUENCE {
  startingNumber [0] INTEGER OPTIONAL,
  endingNumber [1] INTEGER OPTIONAL,
  modulus
                         INTEGER OPTIONAL,
BaseRevocationInfo ::= SEQUENCE {
  cRLStreamIdentifier [0] CRLStreamIdentifier OPTIONAL,
  cRLNumber [1] CRLNumber, baseThisUpdate [2] GeneralizedTime,
   ...}
statusReferrals EXTENSION ::= {
  SYNTAX
             StatusReferrals
  IDENTIFIED BY id-ce-statusReferrals }
StatusReferrals ::= SEQUENCE SIZE (1..MAX) OF StatusReferral
StatusReferral ::= CHOICE {
  cRLReferral [0] CRLReferral, otherReferral [1] INSTANCE OF OTHER-REFERRAL,
CRLReferral ::= SEQUENCE {
 issuer [0] GeneralName OPTIONAL,
location [1] GeneralName OPTIONAL,
deltaRefInfo [2] DeltaRefInfo OPTIONAL,
cRLScope CRLScopeSyntax,
lastUpdate [3] GeneralizedTime OPTIONAL,
  lastChangedCRL [4] GeneralizedTime OPTIONAL,
DeltaRefInfo ::= SEQUENCE {
  deltaLocation GeneralName,
  lastDelta GeneralizedTime OPTIONAL,
  ...}
OTHER-REFERRAL ::= TYPE-IDENTIFIER
cRLStreamIdentifier EXTENSION ::= {
             CRLStreamIdentifier
  SYNTAX
  IDENTIFIED BY id-ce-cRLStreamIdentifier }
CRLStreamIdentifier ::= INTEGER (0..MAX)
orderedList EXTENSION ::= {
  SYNTAX
             OrderedListSyntax
  IDENTIFIED BY id-ce-orderedList }
OrderedListSyntax ::= ENUMERATED {
  ascSerialNum (0),
  ascRevDate (1),
```

```
. . . }
deltaInfo EXTENSION ::= {
  SYNTAX
               DeltaInformation
  IDENTIFIED BY id-ce-deltaInfo }
DeltaInformation ::= SEQUENCE {
 deltaLocation GeneralName,
             GeneralizedTime OPTIONAL,
  nextDelta
  . . . }
toBeRevoked EXTENSION ::= {
 SYNTAX ToBeRevokedSyntax
  IDENTIFIED BY id-ce-toBeRevoked }
ToBeRevokedSyntax ::= SEQUENCE SIZE (1..MAX) OF ToBeRevokedGroup
ToBeRevokedGroup ::= SEQUENCE {
 certificateIssuer [0] GeneralName OPTIONAL,
 reasonInfo [1] ReasonInfo OPTIONAL,
 revocationTime
                       GeneralizedTime,
 certificateGroup
                        CertificateGroup,
ReasonInfo ::= SEQUENCE {
  reasonCode
                      CRLReason,
 holdInstructionCode HoldInstruction OPTIONAL,
CertificateGroup ::= CHOICE {
  serialNumbers [0] CertificateSerialNumbers,
  serialNumberRange [1] CertificateGroupNumberRange,
 nameSubtree [2] GeneralName,
CertificateGroupNumberRange ::= SEQUENCE {
  startingNumber [0] INTEGER,
 endingNumber [1] INTEGER,
  ...}
CertificateSerialNumbers ::= SEQUENCE SIZE (1..MAX) OF CertificateSerialNumber
revokedGroups EXTENSION ::= {
  SYNTAX
             RevokedGroupsSvntax
  IDENTIFIED BY id-ce-revokedGroups }
RevokedGroupsSyntax ::= SEQUENCE SIZE (1..MAX) OF RevokedGroup
RevokedGroup ::= SEQUENCE {
 certificateIssuer
                          [0]
                              GeneralName OPTIONAL,
                          [1] ReasonInfo OPTIONAL,
  reasonInfo
                          [2] GeneralizedTime OPTIONAL,
 invaliditvDate
  revokedcertificateGroup [3] RevokedCertificateGroup,
RevokedCertificateGroup ::= CHOICE {
  serialNumberRange NumberRange,
  nameSubtree
                    GeneralName }
expiredCertsOnCRL EXTENSION ::= {
                ExpiredCertsOnCRL
  SYNTAX
  IDENTIFIED BY id-ce-expiredCertsOnCRL }
ExpiredCertsOnCRL ::= GeneralizedTime
reasonCode EXTENSION ::= {
                CRLReason
  IDENTIFIED BY id-ce-reasonCode }
CRLReason ::= ENUMERATED {
```

unspecified

(0),

```
keyCompromise
                       (1),
  cACompromise
                       (2),
                     (3),
  affiliationChanged
  superseded
                       (4),
 cessationOfOperation (5),
  certificateHold (6),
  removeFromCRL
                       (8),
 privilegeWithdrawn (9),
 aACompromise
                      (10),
 weakAlgorithmOrKey
                     (11) }
holdInstructionCode EXTENSION ::= {
            HoldInstruction
  IDENTIFIED BY id-ce-holdInstructionCode }
HoldInstruction ::= OBJECT IDENTIFIER
invalidityDate EXTENSION ::= {
            GeneralizedTime
 IDENTIFIED BY id-ce-invalidityDate }
cRLDistributionPoints EXTENSION ::= {
 SYNTAX
         CRLDistPointsSyntax
 IDENTIFIED BY id-ce-cRLDistributionPoints }
CRLDistPointsSyntax ::= SEQUENCE SIZE (1..MAX) OF DistributionPoint
DistributionPoint ::= SEQUENCE {
 distributionPoint [0] DistributionPointName OPTIONAL,
                    [1] ReasonFlags OPTIONAL,
  cRLIssuer
                   [2] GeneralNames OPTIONAL,
  ... }
DistributionPointName ::= CHOICE {
                           [0] GeneralNames,
 nameRelativeToCRLIssuer [1] RelativeDistinguishedName,
  ...}
ReasonFlags ::= BIT STRING {
                   (0),
 unused
 cACompromise
                        (1),
                        (2),
 affiliationChanged (3),
  superseded
                        (4),
  cessationOfOperation (5),
 certificateHold
                        (6),
 privilegeWithdrawn
                        (7),
 aACompromise
                        (8),
 weakAlgorithmOrKey (9) }
issuingDistributionPoint EXTENSION ::= {
              IssuingDistPointSyntax
  IDENTIFIED BY id-ce-issuingDistributionPoint }
IssuingDistPointSyntax ::= SEQUENCE {
  -- If onlyContainsUserPublicKeyCerts and onlyContainsCACerts are both FALSE,
  -- the CRL covers both public-key certificate types
  distributionPoint
                                 [0] DistributionPointName OPTIONAL,
  \verb|onlyContainsUserPublicKeyCerts| [1] & \verb|BOOLEAN| | \texttt{DEFAULT}| | \texttt{FALSE}|,
                                  [2] BOOLEAN DEFAULT FALSE,[3] ReasonFlags OPTIONAL,
  onlyContainsCACerts
  onlySomeReasons
                                  [4] BOOLEAN DEFAULT FALSE,
 indirectCRL
 onlyContainsAttributeCerts
                                  [5] BOOLEAN OPTIONAL, -- Use is strongly deprecated
certificateIssuer EXTENSION ::= {
 SYNTAX GeneralNames
  IDENTIFIED BY id-ce-certificateIssuer }
deltaCRLIndicator EXTENSION ::= {
```

```
BaseCRLNumber
  SYNTAX
  IDENTIFIED BY id-ce-deltaCRLIndicator }
BaseCRLNumber ::= CRLNumber
baseUpdateTime EXTENSION ::= {
  SYNTAX
              GeneralizedTime
  IDENTIFIED BY id-ce-baseUpdateTime }
freshestCRL EXTENSION ::= {
  SYNTAY
                 CRLDistPointsSvntax
  IDENTIFIED BY id-ce-freshestCRL }
protRestrict EXTENSION ::= {
  SYNTAX
               ProtRestriction
  IDENTIFIED BY id-ce-protRestrict }
ProtRestriction ::= SEQUENCE (SIZE (1..MAX)) OF OBJECT IDENTIFIER
subjectAltPublicKeyInfo EXTENSION ::= {
  SYNTAX
                   SubjectAltPublicKeyInfo
  IDENTIFIED BY
                   id-ce-subjectAltPublicKeyInfo }
SubjectAltPublicKeyInfo ::= SEQUENCE {
                         AlgorithmIdentifier{{SupportedAlgorithms}},
  subjectAltPublicKey
                         BIT STRING }
altSignatureAlgorithm EXTENSION ::= {
                  AltSignatureAlgorithm
 IDENTIFIED BY
                  id-ce-altSignatureAlgorithm }
AltSignatureAlgorithm ::= AlgorithmIdentifier{{SupportedAlgorithms}}
altSignatureValue EXTENSION ::= {
  SYNTAX
                   AltSignatureValue
  IDENTIFIED BY
                   id-ce-altSignatureValue }
AltSignatureValue ::= BIT STRING
aAissuingDistributionPoint EXTENSION ::= {
                AAIssuingDistPointSyntax
  SYNTAX
  IDENTIFIED BY id-ce-aAissuingDistributionPoint }
AAIssuingDistPointSyntax ::= SEQUENCE {
  distributionPoint
                              [0] DistributionPointName OPTIONAL,
                              [1] ReasonFlags OPTIONAL,
  onlvSomeReasons
                              [2] BOOLEAN DEFAULT FALSE,
  indirectCRL
  containsUserAttributeCerts [3] BOOLEAN DEFAULT TRUE,
 containsAACerts [4] BOOLEAN DEFAULT TRUE, containsSOAPublicKeyCerts [5] BOOLEAN DEFAULT TRUE,
-- PKI matching rules
certificateExactMatch MATCHING-RULE ::= {
              CertificateExactAssertion
  SYNTAX
 LDAP-SYNTAX certExactAssertion.&id
 LDAP-NAME
              {"certificateExactMatch"}
 LDAP-DESC
              "X.509 Certificate Exact Match"
              id-mr-certificateExactMatch }
CertificateExactAssertion ::= SEQUENCE {
  serialNumber CertificateSerialNumber,
               Name,
  ...}
certificateMatch MATCHING-RULE ::= {
 SYNTAX
          CertificateAssertion
 LDAP-SYNTAX certAssertion.&id
  LDAP-NAME
               {"certificateMatch"}
  LDAP-DESC
              "X.509 Certificate Match"
```

```
id-mr-certificateMatch }
CertificateAssertion ::= SEQUENCE {
  serialNumber
                            [0] CertificateSerialNumber OPTIONAL,
                            [1] Name OPTIONAL,
  issuer
  subjectKeyIdentifier [2] SubjectKeyIdentifier OPTIONAL,
authorityKeyIdentifier [3] AuthorityKeyIdentifier OPTIONAL,
  certificateValid [4] Time OPTIONAL,

[5] GeneralizedTime OPTIONAL,
  subjectPublicKeyAlgID [6] OBJECT IDENTIFIER OPTIONAL,
                     [7] KeyUsage OPTIONAL,
[8] AltNameType OPTIONAL,
[9] CertPolicySet OPTIONAL,
  keyUsage
  subjectAltName
  policy
                           [10] Name OPTIONAL,
  pathToName
                           [11] Name OPTIONAL,
  subject
  nameConstraints
                           [12] NameConstraintsSyntax OPTIONAL,
  ... }
AltNameType ::= CHOICE {
  builtinNameForm ENUMERATED {
    rfc822Name
                                 (1),
    dNSName
                                 (2),
    x400Address
                                 (3),
                                 (4),
    directoryName
    ediPartyName
                                 (5).
    uniformResourceIdentifier (6),
    i PAddress
                                 (7)
    registeredId
                                 (8),
     . . . } .
  otherNameForm OBJECT IDENTIFIER,
  ... }
CertPolicySet ::= SEQUENCE SIZE (1..MAX) OF CertPolicyId
certificatePairExactMatch MATCHING-RULE ::= {
              CertificatePairExactAssertion
  LDAP-SYNTAX certPairExactAssertion.&id
  LDAP-NAME {"certificatePairExactMatch"}
  LDAP-DESC
                "X.509 Certificate Pair Exact Match"
  TD
                id-mr-certificatePairExactMatch }
CertificatePairExactAssertion ::= SEQUENCE {
  {\tt issuedToThisCAAssertion~[0]~CertificateExactAssertion~OPTIONAL},\\
  issuedByThisCAAssertion [1] CertificateExactAssertion OPTIONAL,
  ... }
  (WITH COMPONENTS { ..., issuedToThisCAAssertion PRESENT } |
   WITH COMPONENTS { ..., issuedByThisCAAssertion PRESENT } )
certificatePairMatch MATCHING-RULE ::= {
  SYNTAX
              CertificatePairAssertion
  LDAP-SYNTAX certPairAssertion.&id
  LDAP-NAME {"certificatePairMatch"}
               "X.509 Certificate Pair Match"
  LDAP-DESC
               id-mr-certificatePairMatch }
CertificatePairAssertion ::= SEQUENCE {
  issuedToThisCAAssertion [0] CertificateAssertion OPTIONAL,
  issuedByThisCAAssertion [1] CertificateAssertion OPTIONAL,
  (WITH COMPONENTS {..., issuedToThisCAAssertion PRESENT } |
WITH COMPONENTS {..., issuedByThisCAAssertion PRESENT } )
certificateListExactMatch MATCHING-RULE ::= {
  SYNTAX
              CertificateListExactAssertion
  LDAP-SYNTAX certListExactAssertion.&id
  LDAP-NAME {"certificateListExactMatch"}
LDAP-DESC "X.509 Certificate List Exact Match"
               id-mr-certificateListExactMatch }
  ID
CertificateListExactAssertion ::= SEQUENCE {
  issuer
                       Name,
```

```
Time,
  distributionPoint DistributionPointName OPTIONAL }
certificateListMatch MATCHING-RULE ::= {
  SYNTAX CertificateListAssertion
  LDAP-SYNTAX certListAssertion.&id
  LDAP-NAME
                {"certificateListMatch"}
                "X.509 Certificate List Match"
  LDAP-DESC
          id-mr-certificateListMatch }
CertificateListAssertion ::= SEQUENCE {
                                                          OPTIONAL,
                           [0] CRLNumber
  minCRI.Number
                                                          OPTIONAL,
                           [1] CRLNumber
  maxCRLNumber
                                                          OPTIONAL,
                                 ReasonFlags
  reasonFlags
                                                          OPTIONAL,
  dateAndTime
                                 Time
                                                          OPTIONAL,
  distributionPoint [2] DistributionPointName OPTIONAL, authorityKeyIdentifier [3] AuthorityKeyIdentifier OPTIONAL,
algorithmIdentifierMatch MATCHING-RULE ::= {
            AlgorithmIdentifier {{SupportedAlgorithms}}
  LDAP-SYNTAX algorithmIdentifier.&id
 LDAP-NAME {"algorithmIdentifiermatch"

TDAP-DESC "X.509 Algorithm Identifier Match"
  ID
               id-mr-algorithmIdentifierMatch }
policyMatch MATCHING-RULE ::= {
  SYNTAX PolicyID
          id-mr-policyMatch }
pkiPathMatch MATCHING-RULE ::= {
  SYNTAX PkiPathMatchSyntax
          id-mr-pkiPathMatch }
PkiPathMatchSyntax ::= SEQUENCE {
  firstIssuer Name,
  lastSubject Name,
  ... }
enhancedCertificateMatch MATCHING-RULE ::= {
  SYNTAX EnhancedCertificateAssertion
          id-mr-enhancedCertificateMatch }
EnhancedCertificateAssertion ::= SEQUENCE {
  serialNumber
                            [0] CertificateSerialNumber OPTIONAL,
                            [1] Name OPTIONAL,
  subjectKeyIdentifier
                          [2] SubjectKeyIdentifier OPTIONAL,
  authorityKeyIdentifier [3] AuthorityKeyIdentifier OPTIONAL,
  certificateValid [4] Time OPTIONAL, privateKeyValid [5] GeneralizedTime OPTIONAL,
  subjectPublicKeyAlgID [6] OBJECT IDENTIFIER OPTIONAL,
  keyUsage
                           [7] KeyUsage OPTIONAL,
  {\tt subjectAltName}
                           [8] AltName OPTIONAL,
                           [9] CertPolicySet OPTIONAL,
[10] GeneralNames OPTIONAL,
  policy
  pathToName
  subject
                            [11] Name OPTIONAL,
  nameConstraints
                           [12] NameConstraintsSyntax OPTIONAL,
  (ALL EXCEPT ({ -- none; at least one component shall be present --}))
AltName ::= SEQUENCE {
               AltNameType,
  altnameTvpe
  altNameValue GeneralName OPTIONAL }
certExactAssertion SYNTAX-NAME ::= {
  LDAP-DESC
                     "X.509 Certificate Exact Assertion"
  DIRECTORY SYNTAX CertificateExactAssertion
                     id-ldx-certExactAssertion }
certAssertion SYNTAX-NAME ::= {
```

```
"X.509 Certificate Assertion"
 DIRECTORY SYNTAX CertificateAssertion
                  id-ldx-certAssertion }
certPairExactAssertion SYNTAX-NAME ::= {
 LDAP-DESC
                  "X.509 Certificate Pair Exact Assertion"
 DIRECTORY SYNTAX CertificatePairExactAssertion
                  id-ldx-certPairExactAssertion }
certPairAssertion SYNTAX-NAME ::= {
 LDAP-DESC
            "X.509 Certificate Pair Assertion"
 DIRECTORY SYNTAX CertificatePairAssertion
                  id-ldx-certPairAssertion }
certListExactAssertion SYNTAX-NAME ::= {
 LDAP-DESC
             "X.509 Certificate List Exact Assertion"
 DIRECTORY SYNTAX CertificateListExactAssertion
                  id-ldx-certListExactAssertion }
certListAssertion SYNTAX-NAME ::= {
 LDAP-DESC "X.509 Certificate List Assertion"
  DIRECTORY SYNTAX CertificateListAssertion
                  id-ldx-certListAssertion }
algorithmIdentifier SYNTAX-NAME ::= {
 LDAP-DESC
                  "X.509 Algorithm Identifier"
 DIRECTORY SYNTAX AlgorithmIdentifier{{SupportedAlgorithms}}}
                  id-ldx-algorithmIdentifier }
-- Object identifier assignments
-- {id-ce 2} not used
-- {id-ce 3} not used
-- {id-ce 4} not used
-- {id-ce 5} not used
-- {id-ce 6} not used
-- {id-ce 7} not used
-- {id-ce 8} not used
id-ce-subjectDirectoryAttributes
                                      OBJECT IDENTIFIER ::= {id-ce 9}
-- {id-ce 10} not used
-- {id-ce 11} not used
-- {id-ce 12} not used
-- {id-ce 13} not used
                                      OBJECT IDENTIFIER ::= {id-ce 14}
id-ce-subjectKeyIdentifier
id-ce-keyUsage
                                       OBJECT IDENTIFIER ::= {id-ce 15}
id-ce-privateKeyUsagePeriod
                                      OBJECT IDENTIFIER ::= {id-ce 16}
                                      OBJECT IDENTIFIER ::= {id-ce 17}
id-ce-subjectAltName
id-ce-issuerAltName
                                       OBJECT IDENTIFIER ::= {id-ce 18}
                                       OBJECT IDENTIFIER ::= {id-ce 19}
id-ce-basicConstraints
id-ce-cRLNumber
                                       OBJECT IDENTIFIER ::= {id-ce 20}
id-ce-reasonCode
                                       OBJECT IDENTIFIER ::= {id-ce 21}
-- {id-ce 22} not used
id-ce-holdInstructionCode
                                       OBJECT IDENTIFIER ::= {id-ce 23}
                                       OBJECT IDENTIFIER ::= {id-ce 24}
id-ce-invalidityDate
-- {id-ce 25} not used
-- {id-ce 26} not used
id-ce-deltaCRLIndicator
                                       OBJECT IDENTIFIER ::= {id-ce 27}
                                       OBJECT IDENTIFIER ::= {id-ce 28}
id-ce-issuingDistributionPoint
id-ce-certificateIssuer
                                       OBJECT IDENTIFIER ::= {id-ce 29}
id-ce-nameConstraints
                                       OBJECT IDENTIFIER ::= {id-ce 30}
                                       OBJECT IDENTIFIER ::= {id-ce 31}
id-ce-cRLDistributionPoints
                                       OBJECT IDENTIFIER ::= {id-ce 32}
id-ce-certificatePolicies
id-ce-policyMappings
                                       OBJECT IDENTIFIER ::= {id-ce 33}
-- deprecated
                                       OBJECT IDENTIFIER ::= {id-ce 34}
id-ce-authorityKeyIdentifier
                                       OBJECT IDENTIFIER ::= {id-ce 35}
id-ce-policyConstraints
                                       OBJECT IDENTIFIER ::= {id-ce 36}
id-ce-extKeyUsage
                                       OBJECT IDENTIFIER ::= {id-ce 37}
-- id-ce-roleSpecCertIdentifier OBJECT IDENTIFIER ::= {id-ce 39}
id-ce-cRLStreamIdentifier
                                       OBJECT IDENTIFIER ::= {id-ce 40}
-- id-ce-basicAttConstraints
                                       OBJECT IDENTIFIER ::= {id-ce 41}
```

```
-- id-ce-delegatedNameConstraints
                                       OBJECT IDENTIFIER ::= {id-ce 42}
-- id-ce-timeSpecification
                                       OBJECT IDENTIFIER ::= {id-ce 43}
                                       OBJECT IDENTIFIER ::= {id-ce 44}
id-ce-cRLScope
id-ce-statusReferrals
                                       OBJECT IDENTIFIER ::= {id-ce 45}
id-ce-freshestCRL
                                       OBJECT IDENTIFIER ::= {id-ce 46}
id-ce-orderedList
                                       OBJECT IDENTIFIER ::= {id-ce 47}
-- id-ce-attributeDescriptor
                                       OBJECT IDENTIFIER ::= {id-ce 48}
-- id-ce-userNotice
                                      OBJECT IDENTIFIER ::= {id-ce 49}
                                      OBJECT IDENTIFIER ::= {id-ce 50}
-- id-ce-sOAIdentifier
                                      OBJECT IDENTIFIER ::= {id-ce 51}
id-ce-baseUpdateTime
-- id-ce-acceptableCertPolicies
                                      OBJECT IDENTIFIER ::= {id-ce 52}
id-ce-deltaInfo
                                       OBJECT IDENTIFIER ::= {id-ce 53}
                                       OBJECT IDENTIFIER ::= {id-ce 54}
id-ce-inhibitAnyPolicy
-- id-ce-targetingInformation
                                       OBJECT IDENTIFIER ::= {id-ce 55}
-- id-ce-noRevAvail
                                       OBJECT IDENTIFIER ::= {id-ce 56}
                                       OBJECT IDENTIFIER ::= {id-ce 57}
-- id-ce-acceptablePrivilegePolicies
id-ce-toBeRevoked
                                       OBJECT IDENTIFIER ::= {id-ce 58}
                                       OBJECT IDENTIFIER ::= {id-ce 59}
id-ce-revokedGroups
                                       OBJECT IDENTIFIER ::= {id-ce 60}
id-ce-expiredCertsOnCRL
-- id-ce-indirectIssuer
                                      OBJECT IDENTIFIER ::= {id-ce 61}
                                      OBJECT IDENTIFIER ::= {id-ce 62}
-- id-ce-noAssertion
                                      OBJECT IDENTIFIER ::= {id-ce 63}
id-ce-aAissuingDistributionPoint
-- id-ce-issuedOnBehalfOf
                                       OBJECT IDENTIFIER ::= {id-ce 64}
-- id-ce-singleUse
                                       OBJECT IDENTIFIER ::= {id-ce 65}
-- id-ce-groupAC
                                      OBJECT IDENTIFIER ::= {id-ce 66}
-- id-ce-allowedAttAss
                                      OBJECT IDENTIFIER ::= {id-ce 67}
-- id-ce-attributeMappings
                                      OBJECT IDENTIFIER ::= {id-ce 68}
-- id-ce-holderNameConstraints
                                    OBJECT IDENTIFIER ::= {id-ce 69}
OBJECT IDENTIFIER ::= {id-ce 70}
id-ce-authorizationValidation
                                  OBJECT IDENTIFIER ::= {id-ce 70}
OBJECT IDENTIFIER ::= {id-ce 71}
OBJECT IDENTIFIER ::= {id-ce 72}
OBJECT IDENTIFIER ::= {id-ce 73}
id-ce-protRestrict
id-ce-subjectAltPublicKeyInfo
id-ce-altSignatureAlgorithm
                                      OBJECT IDENTIFIER ::= {id-ce 74}
id-ce-altSignatureValue
id-ce-associatedInformation
                                       OBJECT IDENTIFIER ::= {id-ce 75}
-- matching rule OIDs
                                OBJECT IDENTIFIER ::= {id-mr 34}
id-mr-certificateExactMatch
id-mr-certificateMatch
                                OBJECT IDENTIFIER ::= {id-mr 35}
id-mr-certificatePairMatch
                                OBJECT IDENTIFIER ::= {id-mr 37}
id-mr-algorithmIdentifierMatch
                                OBJECT IDENTIFIER ::= {id-mr 40}
id-mr-policyMatch
                                OBJECT IDENTIFIER ::= {id-mr 60}
                                OBJECT IDENTIFIER ::= {id-mr 62}
id-mr-pkiPathMatch
id-mr-enhancedCertificateMatch OBJECT IDENTIFIER ::= {id-mr 65}
-- Object identifiers for LDAP X.509 assertion syntaxes
id-ldx-certExactAssertion
                                OBJECT IDENTIFIER ::= {id-ldx 1}
id-ldx-certAssertion
                                OBJECT IDENTIFIER ::= {id-ldx 2}
id-ldx-certPairExactAssertion
                                OBJECT IDENTIFIER ::= {id-ldx 3}
id-ldx-certPairAssertion
                                OBJECT IDENTIFIER ::= {id-ldx 4}
id-ldx-certListExactAssertion
                               OBJECT IDENTIFIER ::= {id-ldx 5}
id-ldx-certListAssertion
                                OBJECT IDENTIFIER ::= {id-ldx 6}
id-ldx-algorithmIdentifier
                                OBJECT IDENTIFIER ::= {id-ldx 7}
END -- CertificateExtensions
-- A.3 - Attribute Certificate Framework module
AttributeCertificateDefinitions
  {joint-iso-itu-t ds(5) module(1) attributeCertificateDefinitions(32) 9}
DEFINITIONS IMPLICIT TAGS ::=
BEGIN
-- EXPORTS ALL
IMPORTS
```

```
id-at, id-ce, id-mr, id-oc
    FROM UsefulDefinitions
     {joint-iso-itu-t ds(5) module(1) usefulDefinitions(0) 9} WITH SUCCESSORS
  ATTRIBUTE, Attribute{}, AttributeType, AttributeTypeAndValue, MATCHING-RULE, Name,
  OBJECT-CLASS, RelativeDistinguishedName, SupportedAttributes, SYNTAX-NAME, top
    FROM InformationFramework
      {joint-iso-itu-t ds(5) module(1) informationFramework(1) 9} WITH SUCCESSORS
--AttributeTypeAndValue
-- FROM BasicAccessControl basicAccessControl
 AlgorithmIdentifier, Certificate, CertificateList, CertificateSerialNumber,
  EXTENSION, Extensions, InfoSyntax, PolicySyntax, SIGNED{}, SupportedAlgorithms,
  x509CertificateList
    FROM AuthenticationFramework
      {joint-iso-itu-t ds(5) module(1) authenticationFramework(7) 9} WITH SUCCESSORS
  TimeSpecification, UnboundedDirectoryString, UniqueIdentifier
    FROM SelectedAttributeTypes
      {joint-iso-itu-t ds(5) module(1) selectedAttributeTypes(5) 9} WITH SUCCESSORS
  certificateListExactMatch, GeneralName, GeneralNames, NameConstraintsSyntax
    FROM CertificateExtensions
      {joint-iso-itu-t ds(5) module(1) certificateExtensions(26) 9} WITH SUCCESSORS ;
-- Unless explicitly noted otherwise, there is no significance to the ordering
-- of components of a SEQUENCE OF construct in this Specification.
-- attribute certificate constructs
AttributeCertificate ::= SIGNED{TBSAttributeCertificate}
TBSAttributeCertificate ::= SEQUENCE {
 version
                          AttCertVersion, -- version is v2
 holder
                          Holder.
 issuer
                          AttCertIssuer,
                          AlgorithmIdentifier{{SupportedAlgorithms}},
  signature
  serialNumber
                          CertificateSerialNumber,
 \verb|attrCertValidityPeriod| AttCertValidityPeriod|,
                          SEQUENCE OF Attribute{{SupportedAttributes}},
  attributes
 issuerUniqueID
                          UniqueIdentifier OPTIONAL,
  . . . ,
  . . . ,
                          Extensions OPTIONAL
  extensions
 } (CONSTRAINED BY { -- shall be DER encoded -- } )
AttCertVersion ::= INTEGER {v2(1)}
Holder ::= SEQUENCE {
 baseCertificateID [0] IssuerSerial OPTIONAL,
                  [1] GeneralNames OPTIONAL,
  entityName
 objectDigestInfo [2] ObjectDigestInfo OPTIONAL }
  (WITH COMPONENTS {..., baseCertificateID PRESENT } |
  WITH COMPONENTS {..., entityName PRESENT } | WITH COMPONENTS {..., objectDigestInfo PRESENT } )
IssuerSerial ::= SEQUENCE {
 issuer GeneralNames,
  serial
             CertificateSerialNumber,
  issuerUID UniqueIdentifier OPTIONAL,
  ...}
ObjectDigestInfo ::= SEQUENCE {
  digestedObjectType ENUMERATED {
                     (0),
    publicKey
   publicKeyCert (1),
    otherObjectTypes (2)},
  otherObjectTypeID OBJECT IDENTIFIER OPTIONAL,
                     AlgorithmIdentifier{{SupportedAlgorithms}},
  digestAlgorithm
```

```
objectDigest
                BIT STRING,
  ...}
AttCertIssuer ::= [0] SEQUENCE {
                          GeneralNames OPTIONAL,
  issuerName
 baseCertificateID [0] IssuerSerial OPTIONAL,
objectDigestInfo [1] ObjectDigestInfo OPTIONAL,
  (WITH COMPONENTS {..., issuerName PRESENT } |
  WITH COMPONENTS {..., baseCertificateID PRESENT } |
  WITH COMPONENTS {..., objectDigestInfo PRESENT } )
AttCertValidityPeriod ::= SEQUENCE {
  notBeforeTime GeneralizedTime,
 notAfterTime GeneralizedTime,
  ... }
AttributeCertificationPath ::= SEQUENCE {
  attributeCertificate AttributeCertificate,
                        SEQUENCE OF ACPathData OPTIONAL,
  ... }
ACPathData ::= SEQUENCE {
                        [0] Certificate OPTIONAL,
  certificate
 attributeCertificate [1] AttributeCertificate OPTIONAL,
PrivilegePolicy ::= OBJECT IDENTIFIER
-- privilege attributes
role ATTRIBUTE ::= {
 WITH SYNTAX RoleSyntax
              id-at-role }
RoleSyntax ::= SEQUENCE {
 roleAuthority [0] GeneralNames OPTIONAL,
 roleName
                [1] GeneralName,
  ... }
xmlPrivilegeInfo ATTRIBUTE ::= {
 WITH SYNTAX UTF8String --contains XML-encoded privilege information
              id-at-xMLPrivilegeInfo }
permission ATTRIBUTE ::= {
 WITH SYNTAX
                          DualStringSyntax
 EQUALITY MATCHING RULE dualStringMatch
 ID
                          id-at-permission }
DualStringSyntax ::= SEQUENCE {
  operation [0] UnboundedDirectoryString,
             [1] UnboundedDirectoryString,
  object
  ...}
dualStringMatch MATCHING-RULE ::= {
  SYNTAX DualStringSyntax
  TD
         id-mr-dualStringMatch }
timeSpecification EXTENSION ::= {
                TimeSpecification
  SYNTAX
  IDENTIFIED BY id-ce-timeSpecification }
timeSpecificationMatch MATCHING-RULE ::= {
  SYNTAX TimeSpecification
          id-mr-timeSpecMatch }
targetingInformation EXTENSION ::= {
          SEQUENCE SIZE (1..MAX) OF Targets
  SYNTAX
 IDENTIFIED BY id-ce-targetingInformation }
Targets ::= SEQUENCE SIZE (1..MAX) OF Target
```

```
Target ::= CHOICE {
  targetName [0] GeneralName,
  targetGroup [1] GeneralName,
 targetCert [2] TargetCert,
TargetCert ::= SEQUENCE {
  targetCertificate IssuerSerial,
  targetName
                     GeneralName OPTIONAL,
  certDigestInfo ObjectDigestInfo OPTIONAL }
userNotice EXTENSION ::= {
           SEQUENCE SIZE (1..MAX) OF UserNotice
  IDENTIFIED BY id-ce-userNotice }
-- Copied from IETF RFC 5280
UserNotice ::= SEQUENCE {
 noticeRef NoticeReference OPTIONAL,
  explicitText DisplayText OPTIONAL }
NoticeReference ::= SEQUENCE {
  organization DisplayText,
 noticeNumbers SEQUENCE OF INTEGER }
DisplayText ::= CHOICE {
 visibleString VisibleString(SIZE (1..200)),
bmpString BMPString(SIZE (1..200)),
utf8String UTF8String(SIZE (1..200)) }
acceptablePrivilegePolicies EXTENSION ::= {
  SYNTAX
           AcceptablePrivilegePoliciesSyntax
  IDENTIFIED BY id-ce-acceptablePrivilegePolicies }
AcceptablePrivilegePoliciesSyntax ::= SEQUENCE SIZE (1..MAX) OF PrivilegePolicy
singleUse EXTENSION ::= {
  SYNTAX
                 NULL
  IDENTIFIED BY id-ce-singleUse }
groupAC EXTENSION ::= {
  SYNTAX
                NULL
  IDENTIFIED BY id-ce-groupAC }
noRevAvail EXTENSION ::= {
             NULL
 IDENTIFIED BY id-ce-noRevAvail }
sOAldentifier EXTENSION ::= {
  SYNTAX
                NULL
  IDENTIFIED BY id-ce-sOAldentifier }
sOAldentifierMatch MATCHING-RULE ::= {
  SYNTAX NULL
          id-mr-sOAIdentifierMatch }
attributeDescriptor EXTENSION ::= {
 SYNTAX
                AttributeDescriptorSyntax
  IDENTIFIED BY {id-ce-attributeDescriptor} }
AttributeDescriptorSyntax ::= SEQUENCE {
 identifier AttributeIdentifier,
 name [0] AttributeName OPTIONAL, description [1] AttributeDescription OPTIONAL, dominationRule PrivilegePolicyTdl...
  ... }
AttributeIdentifier ::= ATTRIBUTE.&id({AttributeIDs})
```

```
AttributeIDs ATTRIBUTE ::= { . . . }
AttributeName ::= UTF8String(SIZE (1..MAX))
AttributeDescription ::= UTF8String(SIZE (1..MAX))
PrivilegePolicyIdentifier ::= SEQUENCE {
 privilegePolicy PrivilegePolicy,
 privPolSyntax
                 InfoSyntax,
  ...}
attDescriptor MATCHING-RULE ::= {
 SYNTAX AttributeDescriptorSyntax
         id-mr-attDescriptorMatch }
roleSpecCertIdentifier EXTENSION ::= {
  SYNTAX
                RoleSpecCertIdentifierSyntax
  IDENTIFIED BY {id-ce-roleSpecCertIdentifier} }
RoleSpecCertIdentifierSyntax ::=
  SEQUENCE SIZE (1..MAX) OF RoleSpecCertIdentifier
RoleSpecCertIdentifier ::= SEQUENCE {
              [U] GeneralName,
 roleName
 roleCertIssuer
  roleCertSerialNumber [2] CertificateSerialNumber OPTIONAL,
 roleCertLocator [3] GeneralNames OPTIONAL,
roleSpecCertIdMatch MATCHING-RULE ::= {
  SYNTAX RoleSpecCertIdentifierSyntax
         id-mr-roleSpecCertIdMatch }
basicAttConstraints EXTENSION ::= {
 SYNTAX BasicAttConstraintsSyntax
 IDENTIFIED BY {id-ce-basicAttConstraints} }
BasicAttConstraintsSyntax ::= SEQUENCE {
 authority
                    BOOLEAN DEFAULT FALSE,
 pathLenConstraint INTEGER (0..MAX) OPTIONAL,
  ... }
basicAttConstraintsMatch MATCHING-RULE ::= {
 SYNTAX BasicAttConstraintsSyntax
         id-mr-basicAttConstraintsMatch }
delegatedNameConstraints EXTENSION ::= {
  SYNTAX NameConstraintsSyntax
  IDENTIFIED BY id-ce-delegatedNameConstraints }
delegatedNameConstraintsMatch MATCHING-RULE ::= {
 SYNTAX NameConstraintsSyntax
         id-mr-delegatedNameConstraintsMatch }
acceptableCertPolicies EXTENSION ::= {
                AcceptableCertPoliciesSyntax
  IDENTIFIED BY id-ce-acceptableCertPolicies }
AcceptableCertPoliciesSyntax ::= SEQUENCE SIZE (1..MAX) OF CertPolicyId
CertPolicyId ::= OBJECT IDENTIFIER
acceptableCertPoliciesMatch MATCHING-RULE ::= {
  SYNTAX AcceptableCertPoliciesSyntax
         id-mr-acceptableCertPoliciesMatch }
authorityAttributeIdentifier EXTENSION ::= {
  SYNTAX
                AuthorityAttributeIdentifierSyntax
  IDENTIFIED BY {id-ce-authorityAttributeIdentifier} }
AuthorityAttributeIdentifierSyntax ::= SEQUENCE SIZE (1..MAX) OF AuthAttId
```

```
AuthAttId ::= IssuerSerial
authAttIdMatch MATCHING-RULE ::= {
 SYNTAX AuthorityAttributeIdentifierSyntax
         id-mr-authAttIdMatch }
indirectIssuer EXTENSION ::= {
 SYNTAX
              NULL
  IDENTIFIED BY id-ce-indirectIssuer }
issuedOnBehalfOf EXTENSION ::= {
 SYNTAX GeneralName
 IDENTIFIED BY id-ce-issuedOnBehalfOf }
noAssertion EXTENSION ::= {
  SYNTAX
                NULL
  IDENTIFIED BY id-ce-noAssertion }
allowedAttributeAssignments EXTENSION ::= {
                AllowedAttributeAssignments
  IDENTIFIED BY id-ce-allowedAttributeAssignments }
AllowedAttributeAssignments ::= SET OF SEQUENCE {
                        [0] SET OF CHOICE {
  attributes
    attributeType
                          [0] AttributeType,
   attributeTypeandValues [1] Attribute{{SupportedAttributes}},
    ... },
 holderDomain
                         [1] GeneralName,
  ...}
attributeMappings EXTENSION ::= {
 SYNTAX AttributeMappings
IDENTIFIED BY id-ce-attributeMappings }
AttributeMappings ::= SET OF CHOICE {
  typeMappings [0] SEQUENCE {
                    [0] AttributeType,
   local
   remote
                     [1] AttributeType,
    ... },
  typeValueMappings [1] SEQUENCE {
                    [0] AttributeTypeAndValue,
   remote
                      [1] AttributeTypeAndValue,
    ... } }
holderNameConstraints EXTENSION ::= {
           HolderNameConstraintsSyntax
 IDENTIFIED BY id-ce-holderNameConstraints }
HolderNameConstraintsSyntax ::= SEQUENCE {
 permittedSubtrees [0] GeneralSubtrees,
excludedSubtrees [1] GeneralSubtrees OPTIONAL,
GeneralSubtrees ::= SEQUENCE SIZE (1..MAX) OF GeneralSubtree
GeneralSubtree ::= SEQUENCE {
               GeneralName,
 minimum [0] BaseDistance DEFAULT 0,
 maximum [1] BaseDistance OPTIONAL,
  ...}
BaseDistance ::= INTEGER(0..MAX)
-- PMI object classes
pmiUser OBJECT-CLASS ::= {
 SUBCLASS OF {top}
              auxiliary
 MAY CONTAIN {attributeCertificateAttribute}
 ID
              id-oc-pmiUser }
```

```
pmiAA OBJECT-CLASS ::= { -- a PMI AA
  SUBCLASS OF {top}
 KIND
               auxiliary
 MAY CONTAIN {aACertificate |
                attributeCertificateRevocationList |
                eeAttrCertificateRevocationList |
                attributeAuthorityRevocationList}
  ID
               id-oc-pmiAA }
pmiSOA OBJECT-CLASS ::= { -- a PMI Source of Authority
  SUBCLASS OF {top}
 KIND
               auxiliarv
 MAY CONTAIN {attributeCertificateRevocationList |
                eeAttrCertificateRevocationList |
                attributeAuthorityRevocationList |
                attributeDescriptorCertificate}
  ID
               id-oc-pmiSOA }
attCertCRLDistributionPt OBJECT-CLASS ::= {
  SUBCLASS OF {top}
 KIND
               auxiliarv
 MAY CONTAIN
              {attributeCertificateRevocationList |
                eeAttrCertificateRevocationList |
                attributeAuthorityRevocationList}
  ID
               id-oc-attCertCRLDistributionPts }
pmiDelegationPath OBJECT-CLASS ::= {
  SUBCLASS OF {top}
               auxiliarv
 KIND
 MAY CONTAIN {delegationPath}
              id-oc-pmiDelegationPath }
privilegePolicy OBJECT-CLASS ::= {
 SUBCLASS OF {top}
 KIND
               auxiliary
 MAY CONTAIN {privPolicy}
               id-oc-privilegePolicy }
protectedPrivilegePolicy OBJECT-CLASS ::= {
 SUBCLASS OF {top}
  KIND
               auxiliary
 MAY CONTAIN {protPrivPolicy}
               id-oc-protectedPrivilegePolicy }
-- PMI directory attributes
attributeCertificateAttribute ATTRIBUTE ::= {
 WITH SYNTAX
                         AttributeCertificate
 EQUALITY MATCHING RULE attributeCertificateExactMatch
  ID
                          id-at-attributeCertificate }
aACertificate ATTRIBUTE ::= {
                          AttributeCertificate
 WITH SYNTAX
  EQUALITY MATCHING RULE attributeCertificateExactMatch
  ID
                          id-at-aACertificate }
attributeDescriptorCertificate ATTRIBUTE ::= {
 WITH SYNTAX
                         AttributeCertificate
 EQUALITY MATCHING RULE attributeCertificateExactMatch
                          id-at-attributeDescriptorCertificate }
attributeCertificateRevocationList ATTRIBUTE ::= {
 WITH SYNTAX
                          CertificateList
 EQUALITY MATCHING RULE certificateListExactMatch
 LDAP-SYNTAX
                          x509CertificateList.&id
 LDAP-NAME
                          {"AttrCertificateRevocationList"}
                          "X.509 Attr certificate revocation list"
 LDAP-DESC
                          id-at-attributeCertificateRevocationList }
eeAttrCertificateRevocationList ATTRIBUTE ::= {
```

```
CertificateList
  WITH SYNTAX
 EQUALITY MATCHING RULE certificateListExactMatch
  LDAP-SYNTAX
                          x509CertificateList.&id
  LDAP-NAME
                           {"EEAttrCertificateRevocationList"}
  LDAP-DESC
                           "X.509 EEAttr certificate revocation list"
                           id-at-eeAttrCertificateRevocationList }
attributeAuthorityRevocationList ATTRIBUTE ::= {
  WITH SYNTAX
                          CertificateList
  EQUALITY MATCHING RULE certificateListExactMatch
                         x509CertificateList.&id
  LDAP-SYNTAX
  LDAP-NAME
                           { "AACertificateRevocationList" }
 T.DAP-DESC
                           "X.509 AA certificate revocation list"
  ID
                           id-at-attributeAuthoritvRevocationList }
delegationPath ATTRIBUTE ::= {
  WITH SYNTAX AttCertPath
  ID
               id-at-delegationPath }
AttCertPath ::= SEQUENCE OF AttributeCertificate
privPolicy ATTRIBUTE ::= {
  WITH SYNTAX PolicySyntax
  TD
               id-at-privPolicy }
protPrivPolicy ATTRIBUTE ::= {
                          AttributeCertificate
  WITH SYNTAX
  EQUALITY MATCHING RULE attributeCertificateExactMatch
  ID
                           id-at-protPrivPolicy }
xmlPrivPolicy ATTRIBUTE ::= {
  WITH SYNTAX UTF8String -- XML-encoded privilege policy information
               id-at-xmlPrivPolicy }
-- Attribute certificate extensions and matching rules
attributeCertificateExactMatch MATCHING-RULE ::= {
  SYNTAX AttributeCertificateExactAssertion
          id-mr-attributeCertificateExactMatch }
AttributeCertificateExactAssertion ::= SEQUENCE {
  serialNumber CertificateSerialNumber,
  issuer
                AttCertIssuer,
  attributeCertificateMatch MATCHING-RULE ::= {
  SYNTAX AttributeCertificateAssertion
          id-mr-attributeCertificateMatch }
AttributeCertificateAssertion ::= SEQUENCE {
  holder
                     [0] CHOICE {
   baseCertificateID [0] IssuerSerial,
                       [1] GeneralNames,
    holderName
    ... } OPTIONAL,
                     [1] GeneralNames OPTIONAL,[2] GeneralizedTime OPTIONAL,[3] SET OF AttributeType OPTIONAL,
  issuer
  attCertValidity
  attType
-- At least one component of the sequence shall be present
holderIssuerMatch MATCHING-RULE ::= {
  SYNTAX HolderIssuerAssertion
          id-mr-holderIssuerMatch }
HolderIssuerAssertion ::= SEQUENCE {
 holder [0] Holder OPTIONAL, issuer [1] AttCertIssuer OPTIONAL,
delegationPathMatch MATCHING-RULE ::= {
```

```
SYNTAX DelMatchSyntax
         id-mr-delegationPathMatch }
  TD
DelMatchSyntax ::= SEQUENCE {
  firstIssuer AttCertIssuer,
  lastHolder Holder,
  . . . }
extensionPresenceMatch MATCHING-RULE ::= {
  SYNTAX EXTENSION.&id
         id-mr-extensionPresenceMatch }
-- object identifier assignments
-- object classes
id-oc-pmiUser
                                        OBJECT IDENTIFIER ::= {id-oc 24}
                                        OBJECT IDENTIFIER ::= {id-oc 25}
id-oc-pmiAA
                                       OBJECT IDENTIFIER ::= {id-oc 26}
id-oc-pmiSOA
id-oc-attCertCRLDistributionPts
                                       OBJECT IDENTIFIER ::= {id-oc 27}
id-oc-privilegePolicy
                                      OBJECT IDENTIFIER ::= {id-oc 32}
                                       OBJECT IDENTIFIER ::= {id-oc 33}
id-oc-pmiDelegationPath
                                       OBJECT IDENTIFIER ::= {id-oc 34}
id-oc-protectedPrivilegePolicy
-- directory attributes
                                        OBJECT IDENTIFIER ::= {id-at 58}
id-at-attributeCertificate
id-at-attributeCertificateRevocationList OBJECT IDENTIFIER ::= {id-at 59}
id-at-aACertificate
                                        OBJECT IDENTIFIER ::= {id-at 61}
                                        OBJECT IDENTIFIER ::= {id-at 62}
id-at-attributeDescriptorCertificate
id-at-privPolicy
                                        OBJECT IDENTIFIER ::= {id-at 71}
id-at-role
                                        OBJECT IDENTIFIER ::= {id-at 72}
id-at-delegationPath
                                        OBJECT IDENTIFIER ::= {id-at 73}
id-at-protPrivPolicy
                                        OBJECT IDENTIFIER ::= {id-at 74}
id-at-xMLPrivilegeInfo
                                        OBJECT IDENTIFIER ::= {id-at 75}
id-at-xmlPrivPolicy
                                        OBJECT IDENTIFIER ::= {id-at 76}
                                        OBJECT IDENTIFIER ::= {id-at 82}
id-at-permission
id-at-eeAttrCertificateRevocationList
                                        OBJECT IDENTIFIER ::= {id-at 102}
-- attribute certificate extensions
                                       OBJECT IDENTIFIER ::= {id-ce 38}
id-ce-authorityAttributeIdentifier
id-ce-roleSpecCertIdentifier
                                       OBJECT IDENTIFIER ::= {id-ce 39}
id-ce-basicAttConstraints
                                       OBJECT IDENTIFIER ::= {id-ce 41}
                                    OBJECT IDENTIFIER ::= {id-ce 42}
id-ce-delegatedNameConstraints
                                       OBJECT IDENTIFIER ::= {id-ce 43}
id-ce-timeSpecification
id-ce-attributeDescriptor
                                      OBJECT IDENTIFIER ::= {id-ce 48}
                                       OBJECT IDENTIFIER ::= {id-ce 49}
id-ce-userNotice
id-ce-sOAIdentifier
                                       OBJECT IDENTIFIER ::= {id-ce 50}
                                       OBJECT IDENTIFIER ::= {id-ce 52}
id-ce-acceptableCertPolicies
                                       OBJECT IDENTIFIER ::= {id-ce 55}
id-ce-targetingInformation
id-ce-noRevAvail
                                       OBJECT IDENTIFIER ::= {id-ce 56}
id-ce-acceptablePrivilegePolicies
                                      OBJECT IDENTIFIER ::= {id-ce 57}
id-ce-indirectIssuer
                                       OBJECT IDENTIFIER ::= {id-ce 61}
id-ce-noAssertion
                                        OBJECT IDENTIFIER ::= {id-ce 62}
                                       OBJECT IDENTIFIER ::= {id-ce 64}
id-ce-issuedOnBehalfOf
                                       OBJECT IDENTIFIER ::= {id-ce 65}
id-ce-singleUse
id-ce-groupAC
                                       OBJECT IDENTIFIER ::= {id-ce 66}
                                       OBJECT IDENTIFIER ::= {id-ce 67}
id-ce-allowedAttributeAssignments
                                       OBJECT IDENTIFIER ::= {id-ce 68}
id-ce-attributeMappings
                                        OBJECT IDENTIFIER ::= {id-ce 69}
id-ce-holderNameConstraints
-- PMI matching rules
                                        OBJECT IDENTIFIER ::= {id-mr 42}
id-mr-attributeCertificateMatch
id-mr-attributeCertificateExactMatch
                                        OBJECT IDENTIFIER ::= {id-mr 45}
                                        OBJECT IDENTIFIER ::= {id-mr 46}
id-mr-holderIssuerMatch
id-mr-authAttIdMatch
                                       OBJECT IDENTIFIER ::= {id-mr 53}
id-mr-roleSpecCertIdMatch
                                        OBJECT IDENTIFIER ::= {id-mr 54}
id-mr-basicAttConstraintsMatch
                                       OBJECT IDENTIFIER ::= {id-mr 55}
```

id-mr-delegatedNameConstraintsMatch	OBJECT	IDENTIFIER	::=	{id-mr	56}
id-mr-timeSpecMatch	OBJECT	IDENTIFIER	::=	{id-mr	57}
id-mr-attDescriptorMatch	OBJECT	IDENTIFIER	::=	{id-mr	58}
id-mr-acceptableCertPoliciesMatch	OBJECT	IDENTIFIER	::=	{id-mr	59}
id-mr-delegationPathMatch	OBJECT	IDENTIFIER	::=	{id-mr	61}
id-mr-sOAIdentifierMatch	OBJECT	IDENTIFIER	::=	{id-mr	66}
id-mr-extensionPresenceMatch	OBJECT	IDENTIFIER	::=	{id-mr	67}
id-mr-dualStringMatch	OBJECT	IDENTIFIER	::=	{id-mr	69}

END -- AttributeCertificateDefinitions

### Annex B

# Reference definition of cryptographic algorithms

(This annex does not form an integral part of this Recommendation | International Standard.)

This annex lists cryptographic algorithms defined in other specifications, by firstly listing the allocated object identifiers for the cryptographic algorithms followed by the actual algorithm definitions. The definitions take the form of the ASN.1 module, AlgorithmObjectIdentifiers.

```
AlgorithmObjectIdentifiers {joint-iso-itu-t ds(5) module(1)
 algorithmObjectIdentifiers(8) 9}
DEFINITIONS ::=
BEGIN
-- EXPORTS All
The values defined in this module are primarily taking from various specifications and
collected here for easy reference by other specifications.
Wen values are copied form an IETF RFC, the IETF RFC number is shown.
When values are copied from the NIST Computer Security Objects Register (CSOR),
the label CSOR is used.
*/
IMPORTS
  algorithm
   FROM UsefulDefinitions
      {joint-iso-itu-t ds(5) module(1) usefulDefinitions(0) 9} WITH SUCCESSORS
 ALGORITHM, AlgorithmIdentifier{}, SupportedAlgorithms, SupportedCurves
    FROM AuthenticationFramework
      {joint-iso-itu-t ds(5) module(1) authenticationFramework(7) 9} WITH SUCCESSORS ;
ID ::= OBJECT IDENTIFIER
-- Object identifier allocations
-- Object identifiers allocated by this Specification (but not used)
nullAlgorithm
                        ID ::= {algorithm 0}
encryptionAlgorithm
                        ID ::= {algorithm 1}
                      ID ::= {algorithm 2}
hashAlgorithm
signatureAlgorithm
                       ID ::= {algorithm 3}
-- synonyms
id-ea
                        ID ::= encryptionAlgorithm
id-ha
                        ID ::= hashAlgorithm
id-sa
                        ID ::= signatureAlgorithm
-- the following object identifier assignments reserve values assigned to deprecated
functions
id-ea-rsa
                        ID ::= {id-ea 1}
id-ha-sqMod-n
                        ID ::= {id-ha 1}
id-sa-sqMod-nWithRSA
                      ID ::= {id-sa 1}
-- object identifiers allocated by other organization
us-iso
                        ID ::= { iso(1) member-body(2) us(840) }
ansi-x9-57
                        ID ::= { us-iso ansi-x9-57(10040) }
ansi-x9-62
                        ID ::= { us-iso ansi-x962(10045) }
ansi-x9-42
                        ID ::= { us-iso ansi-x942(10046) }
iso-standard
                        ID ::= { iso(1) standard(0) }
```

```
ID ::= { iso-standard message-authentication-codes(9797) }
iso9797
                     ID ::= { iso(1) identified-organization(3) }
iso-organization
certicom
                     ID ::= { iso-organization certicom(132) }
                     ID ::= { certicom curve(0) }
certicom-curve
                      ID ::= { iso-organization teletrust(36) }
teletrust
ecStdCurvesAndGen
                      ID ::= { teletrust algorithm(3) signature-algorithm(3) ecSign(2)
81
                      ID ::= { ecStdCurvesAndGen ellipticCurve(1) versionOne(1) }
versionOne
us-joint
                      ID ::= { joint-iso-itu-t(2) country(16) us(840) }
                      ID ::= { us-joint organization(1) gov(101) }
usgov
dodAlgorithms
                      ID ::= { usgov dod(2) infosec(1) algorithms(1) }
                      ID ::= { usgov csor(3) }
CSOT
nistAlgorithms
                     ID ::= { csor nistAlgorithm(4) } -- CSOR
                      ID ::= { nistAlgorithms 1 } -- CSOR
                      ID ::= { nistAlgorithms hashalgs(2) } -- CSOR
hashAlgs
sigAlgs
                      ID ::= { nistAlgorithms 3 } -- CSOR
                      ID ::= { iso(1) member-body(2) us(840) rsadsi(113549) }
rsadsi
pkcs-1
                      ID ::= { rsadsi pkcs(1) pkcs-1(1) }
digestAlgorithm
                     ID ::= { rsadsi digestAlgorithm(2) }
-- Symmetric key algorithm object identifiers
id-aes128-CBC
                      ID ::= { aes 2 } -- CSOR
id-aes192-CBC
                      ID ::= { aes 22 } -- CSOR
id-aes256-CBC
                      ID ::= { aes 42 } -- CSOR
-- AES key wrap algorithms from IETF RFC 3394
id-aes128-wrap
                      ID ::= { aes 5 }
id-aes192-wrap
                      ID ::= { aes 25 }
                      ID ::= { aes 45 }
id-aes256-wrap
-- Pubkic key algorithm object identifiers
                     ID ::= { pkcs-1 rsaEncryption(1) } -- IETF RFC 4055
rsaEncryption
id-keyExchangeAlgorithm ID ::= { dodAlgorithms id-keyExchangeAlgorithm(22)}
                               -- IETF RFC 3279
                      ID ::= { ansi-x9-57 x9algorithm(4) 1 } -- IETF RFC 5480
id-dsa
id-ecPublicKey
                      ID ::= { certicom schemes(1) ecdh(12) } -- IETF RFC 5480
id-ecDH
id-ecMOV
                      ID ::= { certicom schemes(1) ecmqv(13) } -- IETF RFC 5480
dh-public-number
                  ID ::= { ansi-x9-42 number-type(2) dh-public-number(1) } --IETF
RFC 2631
-- Hash algorithms object identifiers
-- The OID for SHA hash algorithms are specified in NIST FIPS PUB 180-4
id-sha1
                      ID ::= {iso(1) identified-organization(3) oiw(14) secsig(3)
                              algorithms(2) 26} -- IETF RFC 3279
-- SHA-2 family
id-sha256
                      ID ::= { hashAlgs 1 } -- CSOR
id-sha384
                      ID ::= { hashAlgs 2 } -- CSOR
                     ID ::= { hashAlgs 3 } -- CSOR
id-sha512
id-sha224
                     ID ::= { hashAlgs 4 } -- CSOR
id-sha512-224
                     ID ::= { hashAlgs 5 } -- CSOR
                      ID ::= { hashAlgs 6 } -- CSOR
id-sha512-256
-- SHA-3 family
                     ID ::= { hashAlgs 7 } -- CSOR
id-sha3-224
id-sha3-256
                     ID ::= { hashAlgs 8 } -- CSOR
id-sha3-384
                     ID ::= { hashAlgs 9 } -- CSOR
                     ID ::= { hashAlgs 10 } -- CSOR
id-sha3-512
id-shake128
                      ID ::= { hashAlgs 11 } -- CSOR
id-shake256
                     ID ::= { hashAlgs 12 } -- CSOR
```

```
hashAlq
                         ID ::= { iso(1) identified-organization(3) dod(6) internet(1)
                                   private(4) enterprise(1) kudelski(1722)
                                   cryptography(12) 2 } -- BLAKE2, RFC 7693
-- SIGNATURE ALGORITHM IDS
-- RSASSA-PKCS1-v1 5 signature algorithm object identifiers (From IETF RFC 3447)
shalWithRSAEncryption ID ::= { pkcs-1 shalWithRSAEncryption(5) }
sha256WithRSAEncryption ID ::= { pkcs-1 sha256WithRSAEncryption(11) }
sha384WithRSAEncryption ID ::= { pkcs-1 sha384WithRSAEncryption(12) }
sha512WithRSAEncryption ID ::= { pkcs-1 sha512WithRSAEncryption(13) }
sha224WithRSAEncryption ID ::= { pkcs-1 sha224WithRSAEncryption(14) }
-- RSASSA-PSS signature algorithm object identifiers (From IETF RFC 4055)
id-RSASSA-PSS
                         ID ::= { pkcs-1 10 }
                         ID ::= { pkcs-1 8 }
id-mgf1
-- DSA algorithms object idntifiers
id-dsa-with-shal
                         ID ::= \{iso(1) \text{ member-body}(2) \text{ us}(840) \text{ x9-57}(10040) \text{ x9algorithm}(4)\}
                                 dsa-with-sha1(3)}
id-dsa-with-sha224
                         ID ::= { sigAlgs 1 } -- CSOR
                         ID ::= { sigAlgs 2 } -- CSOR
id-dsa-with-sha256
-- From IETF RFC 5758
ecdsa-with-SHA224
                         ID ::= { ansi-x9-62 signatures (4)
                                                  ecdsa-with-SHA2(3) 1 }
                         ID ::= { ansi-x9-62 signatures(4)
ecdsa-with-SHA256
                                                  ecdsa-with-SHA2(3) 2 }
ecdsa-with-SHA384
                         ID ::= { ansi-x9-62 signatures(4)
                                                  ecdsa-with-SHA2(3) 3 }
ecdsa-with-SHA512
                         ID ::= { ansi-x9-62 signatures(4) ecdsa-with-SHA2(3) 4 }
-- Object identifier for curves
-- From IETF RFC 5480
                ID ::= { ansi-x9-62 curves(3) prime(1) 1 }
secp192r1
                ID ::= { certicom-curve 1 }
sect163k1
                ID ::= { certicom-curve 15 }
sect163r2
secp224r1
                ID ::= { certicom-curve 33 }
sect233k1
                ID ::= { certicom-curve 26 }
sect233r1
                ID ::= { certicom-curve 27 }
secp256r1
                ID ::= { ansi-x9-62 curves(3) prime(1) 7 }
               ID ::= { certicom-curve 16 }
sect283k1
sect283r1
               ID ::= { certicom-curve 17 }
secp384r1
                ID ::= { certicom-curve 34 }
sect409k1
                ID ::= { certicom-curve 36 }
                ID ::= { certicom-curve 37 }
sect409r1
secp521r1
                ID ::= { certicom-curve 35 }
sect571k1
                ID ::= { certicom-curve 38 }
sect571r1
                ID ::= { certicom-curve 39 }
-- From IETF RFC 5639
brainpoolP160r1 ID ::= { versionOne 1 }
brainpoolP160t1 ID ::= { versionOne 2 }
brainpoolP192r1 ID ::= { versionOne 3 }
brainpoolP192t1 ID ::= { versionOne 4 }
brainpoolP224r1 ID ::= { versionOne 5 }
brainpoolP224t1 ID ::= { versionOne 6 }
brainpoolP256r1 ID ::= { versionOne 7 }
brainpoolP256t1 ID ::= { versionOne 8 }
brainpoolP320r1 ID ::= { versionOne 9 }
brainpoolP320t1 ID ::= { versionOne 10 }
brainpoolP384r1 ID ::= { versionOne 11 }
brainpoolP384t1 ID ::= { versionOne 12 }
brainpoolP512r1 ID ::= { versionOne 13 }
brainpoolP512t1 ID ::= { versionOne 14 }
```

```
X509Curves OBJECT IDENTIFIER ::= { secp192r1 | sect163k1 | sect163r2 | secp224r1 |
sect233k1 |
                                  sect233r1 | secp256r1 | sect283k1 | sect283r1 |
secp384r1 |
                                  sect409k1 | sect409r1 | secp521r1 | sect571k1 |
sect571r1 }
-- Object identifiers for Integrity Check Value (ICV) algorithms
                      ID ::= { digestAlgorithm 8 } -- IETF RFC 4231
id-hmacWithSHA224
                      ID ::= { digestAlgorithm 9 } -- IETF RFC 4231
ID ::= { digestAlgorithm 10 } -- IETF RFC 4231
id-hmacWithSHA256
id-hmacWithSHA384
id-hmacWithSHA512
                      ID ::= { digestAlgorithm 11 } -- IETF RFC 4231
                       ID ::= { iso9797 part3(3) gmac(4) } -- ISO/IEC 9797-3
id-amac
-- Hashing alogorithms
mD5Algorithm ALGORITHM ::= {
  IDENTIFIED BY {iso(1) member-body(2) us(840) rsadsi(113549) digestAlgorithm(2) md5(5)}}
-- Note that the MD5 algorithm is not considered secure
shalAlgorithm ALGORITHM ::= {
 PARMS
                NULL
 IDENTIFIED BY id-sha1 }
-- Note that the SHA1 algorithm is not considered secure
-- SHA-2 family
sha256 ALGORITHM ::= { -- IETF RFC 5754
 IDENTIFIED BY id-sha256 }
sha384 ALGORITHM ::= { -- IETF RFC 5754
  IDENTIFIED BY id-sha384 }
sha512 ALGORITHM ::= { -- IETF RFC 5754
 IDENTIFIED BY id-sha512 }
sha224 ALGORITHM ::= { -- IETF RFC 5754
 IDENTIFIED BY id-sha224 }
sha512-224 ALGORITHM ::= {
 IDENTIFIED BY id-sha512-224 }
sha512-256 ALGORITHM ::= {
 IDENTIFIED BY id-sha512-256 }
-- SHA-3 family
sha3-224 ALGORITHM ::= {
 IDENTIFIED BY id-sha3-224 }
sha3-256 ALGORITHM ::= {
 IDENTIFIED BY id-sha3-256 }
sha3-384 ALGORITHM ::= {
 IDENTIFIED BY id-sha3-384 }
sha3-512 ALGORITHM ::= {
 IDENTIFIED BY id-sha3-512 }
shake128 ALGORITHM ::= {
 IDENTIFIED BY id-shake128 }
shake256 ALGORITHM ::= {
```

```
IDENTIFIED BY id-shake256 }
shake128-len ALGORITHM ::= {
 PARMS
               ShakeOutputLen
 IDENTIFIED BY id-shake128-len }
shake256-len ALGORITHM ::= {
 PARMS
              ShakeOutputLen
  IDENTIFIED BY id-shake256-len }
ShakeOutputLen ::= INTEGER -- Output length in bits
HashAlgorithms ALGORITHM ::= {shalAlgorithm |
                             sha224 |
                             sha256 |
                             sha384 |
                             sha512 }
-- Symmetric encryption algorithms
aes128-CBC ALGORITHM ::= { -- CSOR
 PARMS AES-InitializationVector
  IDENTIFIED BY id-aes128-CBC }
aes192-CBC ALGORITHM ::= { -- CSOR
              AES-InitializationVector
 IDENTIFIED BY id-aes192-CBC }
aes256-CBC ALGORITHM ::= { -- CSOR
              AES-InitializationVector
  IDENTIFIED BY id-aes256-CBC }
AES-InitializationVector ::= OCTET STRING (SIZE (16))
-- Public key algorithms
rsaEncryptionAlgorithm ALGORITHM ::= { -- IETF RFC 4055
               NULL
 PARMS
 IDENTIFIED BY rsaEncryption }
keyExchangeAlgorithm ALGORITHM ::= { -- IETF RFC 3279
             KEA-Parms-Id
 IDENTIFIED BY id-keyExchangeAlgorithm }
KEA-Parms-Id ::= OCTET STRING (SIZE (10))
dsa ALGORITHM ::= { -- IETF RFC 5480
 PARMS
              DSS-Parms
 IDENTIFIED BY id-dsa }
DSS-Parms ::= SEQUENCE {
 p INTEGER,
 q INTEGER,
 g INTEGER,
  ...}
ecPublicKey ALGORITHM ::= { -- IETF RFC 5480
              X509Curves
 IDENTIFIED BY id-ecPublicKey }
ecDH ALGORITHM ::= { -- IETF RFC 5480
               X509Curves
  PARMS
 IDENTIFIED BY id-ecDH }
ecMQV ALGORITHM ::= { -- IETF RFC 5480
  PARMS
          X509Curves
  IDENTIFIED BY id-ecMQV }
dh-public-numberAlgorithm ALGORITHM ::= {
  PARMS DomainParameters
  IDENTIFIED BY dh-public-number }
```

```
DomainParameters ::= SEQUENCE {
                  INTEGER, -- odd prime, p=jq+1
                   INTEGER, -- generator, g
                  INTEGER, -- factor of p-1
INTEGER OPTIONAL, -- subgroup factor
  validationParms ValidationParms OPTIONAL,
  ...}
ValidationParms ::= SEQUENCE {
 seed BIT STRING,
 pgenCounter INTEGER,
  ... }
-- SIGNATURE ALGORITHMS
-- RSASSA-PKCS1-v1 5 signature algorithms
shalWithRSAEncryptionAlgorithm ALGORITHM ::= { -- IETF 7427
                NULL
  IDENTIFIED BY shalWithRSAEncryption }
sha224WithRSAEncryptionAlgorithm ALGORITHM ::= { -- IETF RFC 5754
  IDENTIFIED BY sha224WithRSAEncryption }
sha256WithRSAEncryptionAlgorithm ALGORITHM ::= { -- IETF RFC 7427
               NIIT.T.
  IDENTIFIED BY sha256WithRSAEncryption }
sha384WithRSAEncryptionAlgorithm ALGORITHM ::= { -- IETF RFC 7427
  IDENTIFIED BY sha384WithRSAEncryption }
sha512WithRSAEncryptionAlgorithm ALGORITHM ::= { -- IETF RFC 7427
 PARMS
        NULL
 IDENTIFIED BY sha512WithRSAEncryption }
-- RSASA-PSS algorithms
rSASSA-PSS ALGORITHM ::= {
   PARMS SEQUENCE {
   hashAlgorithm [0] AlgorithmIdentifier {{HashAlgorithms}},
                        SEQUENCE {
 PARMS
 -- maskGenAlgorithm [1] AlgorithmIdentifier {{MaskGenAlgorithms}},
 saltLength [2] INTEGER DEFAULT 20,
trailerField [3] INTEGER DEFAULT 1 }
IDENTIFIED BY id-RSASSA-PSS }
-- DSA signature algorithms
dsa-with-sha224 ALGORITHM ::= { -- IETF RFC 5754
  IDENTIFIED BY id-dsa-with-sha224 }
dsa-with-sha256 ALGORITHM ::= { -- IETF RFC 5754
  IDENTIFIED BY id-dsa-with-sha256 }
-- ECDSA signature algorithms
ecdsa-with-SHA224-Algorithm ALGORITHM ::= { -- IETF RFC
  IDENTIFIED BY ecdsa-with-SHA224 }
ecdsa-with-SHA256-Algorithm ALGORITHM ::= { -- IETF RFC 5758
  IDENTIFIED BY ecdsa-with-SHA256 }
ecdsa-with-SHA384-Algorithm ALGORITHM ::= { -- IETF RFC 5758
  IDENTIFIED BY ecdsa-with-SHA384 }
ecdsa-with-SHA512-Algorithm ALGORITHM ::= { -- IETF RFC 5758
  IDENTIFIED BY ecdsa-with-SHA512 }
```

# -- HMAC algorithms

```
hmacWithSHA224 ALGORITHM ::= { -- IETF RFC 4231 PARMS NULL IDENTIFIED BY id-hmacWithSHA224 }

hmacWithSHA256 ALGORITHM ::= { -- IETF RFC 4231 PARMS NULL IDENTIFIED BY id-hmacWithSHA256 }

hmacWithSHA384 ALGORITHM ::= { -- IETF RFC 4231 PARMS NULL IDENTIFIED BY id-hmacWithSHA384 }

hmacWithSHA3812 ALGORITHM ::= { -- IETF RFC 4231 PARMS NULL IDENTIFIED BY id-hmacWithSHA384 }

hmacWithSHA512 ALGORITHM ::= { -- IETF RFC 4231 PARMS NULL IDENTIFIED BY id-hmacWithSHA512 }
```

### Annex C

# Certificate extension attribute types

(This annex forms an integral part of this Recommendation | International Standard.)

# C.1 Certificate extension attribute concept

This annex includes attribute types representing certificate extension defined by this Specification and IETF RFC 5280. Such attributes will allow detailed certificate extension request to be included in a certification request as defined in IETF RFC 2986 and it allows extension information to be stored in a directory.

The **ExtensionAttribute** data type specifies the general structure of an attribute representing a certificate extension. The syntax of an attribute is a sequence with the following components:

- The mandatory component is a Boolean that indicates whether this extension shall be present. This component may not be relevant in certain contexts and shall then be absent.
- The **critical** component indicates whether the particular certificate extension is labelled critical or not.
- The ext component shall hold the actual extension syntax specification.

An extension attribute is always single-valued and it has no associated context specification.

The extensionSyntax parameterized information object is to be used as a model for binding an LDAP syntax to an object identifier:

- The LDAP-DESC specifies the LDAP syntax for the attribute type.
- The **DIRECTORY SYNTAX** specifies the actual syntax for the attribute.
- The ID specifies the object identifier used to identify the LDAP syntax.

# C.2 Formal specification for certificate extension attribute types

The formal specification is provided in the form of the ASN.1 module ExtensionAttributes.

```
ExtensionAttributes {joint-iso-itu-t ds(5) module(1) extensionAttributes(41) 9}
DEFINITIONS ::=
BEGIN
-- EXPORTS All
IMPORTS
-- from Rec. ITU-T X.501 | ISO/IEC 9594-2
id-ce
   FROM UsefulDefinitions
   {joint-iso-itu-t ds(5) module(1) usefulDefinitions(0) 9} WITH SUCCESSORS
```

```
ATTRIBUTE, SYNTAX-NAME
    FROM InformationFramework
      {joint-iso-itu-t ds(5) module(1) informationFramework(1) 9} WITH SUCCESSORS
  -- from Rec. ITU-T X.509 | ISO/IEC 9594-8
  EXTENSION
     FROM AuthenticationFramework
       {joint-iso-itu-t ds(5) module(1) authenticationFramework(7) 9} WITH SUCCESSORS
  aAissuingDistributionPoint, altSignatureAlgorithm, altSignatureValue,
  authorityKeyIdentifier, authorizationValidation, baseUpdateTime, basicConstraints,
  certificateIssuer, certificatePolicies, cRLDistributionPoints, cRLNumber,
  cRLStreamIdentifier, deltaCRLIndicator, deltaInfo, expiredCertsOnCRL, extKeyUsage,
  freshestCRL, holdInstructionCode, invalidityDate, issuerAltName,
  issuingDistributionPoint, keyUsage, nameConstraints, orderedList,
  policyConstraints, policyMappings, privateKeyUsagePeriod, reasonCode, revokedGroups,
  statusReferrals, subjectAltName, subjectAltPublicKeyInfo, subjectDirectoryAttributes,
  subjectKeyIdentifier, toBeRevoked
     FROM CertificateExtensions
       {joint-iso-itu-t ds(5) module(1) certificateExtensions(26) 9} WITH SUCCESSORS
  acceptableCertPolicies, acceptablePrivilegePolicies, allowedAttributeAssignments,
  attributeDescriptor, attributeMappings, authorityAttributeIdentifier,
  basicAttConstraints, delegatedNameConstraints, groupAC, holderNameConstraints,
  issuedOnBehalfOf, noAssertion, noRevAvail, roleSpecCertIdentifier, singleUse,
  sOAIdentifier, targetingInformation, timeSpecification, userNotice
     FROM AttributeCertificateDefinitions
       {joint-iso-itu-t ds(5) module(1) attributeCertificateDefinitions(32) 9} WITH
SUCCESSORS ;
ExtensionAttribute ::= SEQUENCE {
                 ATTRIBUTE.&id,
  tvpe
                  SET SIZE (0..1) OF SEQUENCE {
    mandatory [0] BOOLEAN DEFAULT FALSE,
    critical
               [1] BOOLEAN DEFAULT FALSE,
    ext
               [2] EXTENSION. &ExtnType,
    ... },
  ... }
extensionSyntax {EXTENSION:extension-attribute} SYNTAX-NAME ::= {
                    extension-attribute. &ldap-description
  LDAP-DESC
  DIRECTORY SYNTAX SEQUENCE {
   mandatory [0] BOOLEAN DEFAULT FALSE,
critical [1] BOOLEAN DEFAULT FALSE,
ext [2] extension-attribute.&ExtnType,
  ID
                    extension-attribute.&id }
-- The list of extension attribute types
a-authorityKeyIdentifier ATTRIBUTE ::= {
  WITH SYNTAX
                    authorityKeyIdentifier.&ExtnType
  T.DAP-SYNTAX
                    id-asx-authorityKeyIdentifier
  LDAP-NAME
                    {"Authority Key Identifier"}
                    id-ce-a-authorityKeyIdentifier }
a-keyUsage ATTRIBUTE ::= {
  WITH SYNTAX
                   keyUsage.&ExtnType
  LDAP-SYNTAX
                    id-asx-keyUsage
  LDAP-NAME
                    {"Key Usage"}
  TD
                    id-ce-a-keyUsage }
a-extKeyUsage ATTRIBUTE ::= {
  WITH SYNTAX
                    extKeyUsage.&ExtnType
  LDAP-SYNTAX
                    id-asx-extKeyUsage
  LDAP-NAME
                    {"Extended Key Usage"}
                    id-ce-a-extKeyUsage }
  ID
```

```
a-privateKeyUsagePeriod ATTRIBUTE ::= {
  WITH SYNTAX privateKeyUsagePeriod. &ExtnType
LDAP-SYNTAX id-asx-privateKeyUsagePeriod
  LDAP-NAME
                    {"Private Key Usage Period"}
  TD
                     id-ce-a-privateKeyUsagePeriod }
a-certificatePolicies ATTRIBUTE ::= {
  WITH SYNTAX certificatePolicies.&ExtnType
  LDAP-SYNTAX
                    id-asx-certificatePolicies
               {"Certificate Policies"}
  LDAP-NAME
                    id-ce-a-certificatePolicies }
a-policyMappings ATTRIBUTE ::= {
                  policyMappings.&ExtnType
id-asx-policyMappings
  WITH SYNTAX
  LDAP-SYNTAX
  LDAP-NAME
                     {"Policy Mappings"}
                     id-ce-a-policyMappings }
a-authorizationValidation ATTRIBUTE ::= {
  WITH SYNTAX authorizationValidation.&ExtnType
  LDAP-SYNTAX
                    id-asx-authorizationValidation
  LDAP-NAME {"Authorization Validation"}
                     id-ce-a-authorizationValidation }
a-subjectAltName ATTRIBUTE ::= {
  WITH SYNTAX subjectAltName. &ExtnType
LDAP-SYNTAX id-asx-subjectAltName
LDAP-NAME {"Subject Alternative Na
                      {"Subject Alternative Name"}
  ID
                     id-ce-a-subjectAltName }
a-issuerAltName ATTRIBUTE ::= {
  WITH SYNTAX issuerAltName. &ExtnType
                    id-asx-issuerAltName
  LDAP-SYNTAX
                    {"Issuer Alternative Name"}
id-ce-a-issuerAltName }
  LDAP-NAME
  TD
a-subjectDirectoryAttributes ATTRIBUTE ::= {
  WITH SYNTAX subjectDirectoryAttributes.&ExtnType
  LDAP-SYNTAX id-asx-subjectDirectoryAttributes
LDAP-NAME {"Subject Directory Attributes"}
                     id-ce-a-subjectDirectoryAttributes }
  ID
a-basicConstraints ATTRIBUTE ::= {
  WITH SYNTAX basicConstraints. &ExtnType
LDAP-SYNTAX id-asx-basicConstraints
LDAP-NAME {"Basic Constraints"}
                    id-ce-a-basicConstraints }
a-nameConstraints ATTRIBUTE ::= {
  WITH SYNTAX policyConstraints.&ExtnType
  LDAP-SYNTAX
                     id-asx-nameConstraints
                 {"Name Constraints"}
  LDAP-NAME
                    id-ce-a-nameConstraints }
  ID
a-policyConstraints ATTRIBUTE ::= {
  WITH SYNTAX policyConstraints.&ExtnType LDAP-SYNTAX id-asx-policyConstraints
  LDAP-NAME
                     {"Policy Constraints"}
  ID
                     id-ce-a-policyConstraints }
a-cRLNumber ATTRIBUTE ::= {
  WITH SYNTAX cRLNumber.&ExtnType
  LDAP-SYNTAX
                    id-asx-cRLNumber
  LDAP-NAME
                     {"CRL Number"}
                     id-ce-a-cRLNumber}
a-statusReferrals ATTRIBUTE ::= {
 WITH SYNTAX statusReferrals.&ExtnType LDAP-SYNTAX id-asx-statusReferrals
  LDAP-NAME
                     {"Status Referrals"}
  ID
                     id-ce-a-statusReferrals}
```

```
a-cRLStreamIdentifier ATTRIBUTE ::= {
 WITH SYNTAX
                cRLStreamIdentifier.&ExtnType
 LDAP-SYNTAX
                 id-asx-cRLStreamIdentifier
 LDAP-NAME
                  {"CRL stream identifier"}
                   id-ce-a-cRLStreamIdentifier}
a-orderedList ATTRIBUTE ::= {
               orderedList.&ExtnType
 WITH SYNTAX
 LDAP-SYNTAX
                  id-asx-orderedList
 LDAP-NAME
                   {"Ordered list"}
  TD
                   id-ce-a-orderedList}
a-deltaInfo ATTRIBUTE ::= {
 WITH SYNTAX deltaInfo.&ExtnType
               id-asx-deltaInfo
 LDAP-SYNTAX
  LDAP-NAME
                   {"Delta information"}
  ID
                   id-ce-a-deltaInfo}
a-toBeRevoked ATTRIBUTE ::= {
 WITH SYNTAX toBeRevoked. &ExtnType
 LDAP-SYNTAX
                  id-asx-toBeRevoked
 LDAP-NAME
                   {"To be revoked"}
  TD
                   id-ce-a-toBeRevoked}
a-revokedGroups ATTRIBUTE ::= {
               revokedGroups.&ExtnType
 WITH SYNTAX
               id-asx-revokedGroups
 LDAP-SYNTAX
 LDAP-NAME
                   {"Revoked group of certificates"}
                  id-ce-a-revokedGroups}
a-expiredCertsOnCRL ATTRIBUTE ::= {
 WITH SYNTAX expiredCertsOnCRL.&ExtnType LDAP-SYNTAX id-asx-expiredCertsOnCRL
 T.DAP-NAME
                   {"Expired certificates on CRL"}
                  id-ce-a-expiredCertsOnCRL}
a-reasonCode ATTRIBUTE ::= {
 WITH SYNTAX reasonCode.&ExtnType
 LDAP-SYNTAX
                   id-asx-reasonCode
                {"Reason code"}
 LDAP-NAME
  TD
                  id-ce-a-reasonCode}
a-holdInstructionCode ATTRIBUTE ::= {
 WITH SYNTAX holdInstructionCode.&ExtnType LDAP-SYNTAX id-asx-holdInstructionCode
                  {"Hold instruction code"}
 LDAP-NAME
 ID
                   id-ce-a-holdInstructionCode}
a-invalidityDate ATTRIBUTE ::= {
               invalidityDate.&ExtnType
 WITH SYNTAX
                  id-asx-invalidityDate
 LDAP-SYNTAX
  LDAP-NAME
                  {"Invalidity date"}
                   id-ce-a-invalidityDate}
a-cRLDistributionPoints ATTRIBUTE ::= {
 WITH SYNTAX cRLDistributionPoints.&ExtnType
                  id-asx-cRLDistributionPoints
 LDAP-SYNTAX
 LDAP-NAME
                  {"CRL distribution points"}
                   id-ce-a-cRLDistributionPoints}
a-issuingDistributionPoint ATTRIBUTE ::= {
 WITH SYNTAX issuingDistributionPoint.&ExtnType
 LDAP-SYNTAX
                  id-asx-issuingDistributionPoint
 LDAP-NAME
                   {"Issuing distribution point"}
                   id-ce-a-issuingDistributionPoint}
```

```
a-certificateIssuer ATTRIBUTE ::= {
 WITH SYNTAX certificateIssuer.&ExtnType
LDAP-SYNTAX id-asx-certificateIssuer
  LDAP-NAME
                   {"Certificate issuer"}
  TD
                    id-ce-a-certificateIssuer}
a-deltaCRLIndicator ATTRIBUTE ::= {
 WITH SYNTAX deltaCRLIndicator.&ExtnType
 LDAP-SYNTAX id-asx-deltachilling
T.DAP-NAME {"Delta CRL indicator"}

'' ^----deltaCRLIndicat
                   id-asx-deltaCRLIndicator
                     id-ce-a-deltaCRLIndicator}
a-baseUpdateTime ATTRIBUTE ::= {
                 baseUpdateTime.&ExtnType
id-asx-baseUpdateTime
  WITH SYNTAX
  LDAP-SYNTAX
  LDAP-NAME
                    {"Base update time"}
                     id-ce-a-baseUpdateTime}
a-freshestCRL ATTRIBUTE ::= {
 WITH SYNTAX freshestCRL. &ExtnType
  LDAP-SYNTAX
                   id-asx-freshestCRL
 LDAP-NAME {"Freshest CRL"}
                     id-ce-a-freshestCRL}
a-timeSpecification ATTRIBUTE ::= {
  WITH SYNTAX timeSpecification. &ExtnType
 LDAP-SYNTAX id-asx-timeSpecification
LDAP-NAME {"Time specification"}
                    id-ce-a-timeSpecification}
  ID
a-targetingInformation ATTRIBUTE ::= {
  WITH SYNTAX targetingInformation. &ExtnType
  LDAP-SYNTAX
                   id-asx-targetingInformation
  LDAP-NAME
                     {"Targeting information"}
  TD
                     id-ce-a-targetingInformation}
a-userNotice ATTRIBUTE ::= {
 WITH SYNTAX userNotice.&ExtnType
 LDAP-SYNTAX id-asx-userNotice
LDAP-NAME {"User notice"}
                    id-ce-a-userNotice}
  ID
a-acceptablePrivilegePolicies ATTRIBUTE ::= {
 WITH SYNTAX acceptablePrivilegePolicies.&ExtnType LDAP-SYNTAX id-asx-acceptablePrivilegePolicies
 LDAP-NAME
                    {"Acceptable Privilege Policies"}
                    id-ce-a-acceptablePrivilegePolicies}
a-singleUse ATTRIBUTE ::= {
 WITH SYNTAX singleUse.&ExtnType
 LDAP-SYNTAX
                     id-asx-singleUse
 LDAP-NAME
                    {"Single use"}
  ID
                     id-ce-a-singleUse}
a-groupAC ATTRIBUTE ::= {
               groupAC.&ExtnType
id-asx-groupAC
  WITH SYNTAX
  T.DAP-SYNTAX
  LDAP-NAME
                    {"Group attribute certificate"}
  ID
                     id-ce-a-groupAC}
a-noRevAvail ATTRIBUTE ::= {
  WITH SYNTAX noRevAvail.&ExtnType
  LDAP-SYNTAX
                    id-asx-noRevAvail
  LDAP-NAME
                  {"No revocation information available"}
  TD
                     id-ce-a-noRevAvail}
a-sOAldentifier ATTRIBUTE ::= {
 WITH SYNTAX SOAldentifier.&ExtnType LDAP-SYNTAX id-asx-sOAldentifier
  LDAP-NAME
                    {"SOA identifier"}
  ID
                     id-ce-a-sOAIdentifier}
```

```
a-attributeDescriptor ATTRIBUTE ::= {
 WITH SYNTAX
                  attributeDescriptor.&ExtnType
 LDAP-SYNTAX
                  id-asx-attributeDescriptor
 LDAP-NAME
                   {"Attribute descriptor"}
                   id-ce-a-attributeDescriptor}
a-roleSpecCertIdentifier ATTRIBUTE ::= {
                 roleSpecCertIdentifier.&ExtnType
 WITH SYNTAX
  T.DAP-SYNTAX
                  id-asx-roleSpecCertIdentifier
                   {"Role specification certificate identifier"}
  LDAP-NAME
  TD
                   id-ce-a-roleSpecCertIdentifier}
a-basicAttConstraints ATTRIBUTE ::= {
                basicAttConstraints.&ExtnType
 WITH SYNTAX
 LDAP-SYNTAX
                 id-asx-basicAttConstraints
  LDAP-NAME
                   {"Basic attribute constraints"}
  TD
                   id-ce-a-basicAttConstraints}
a-delegatedNameConstraints ATTRIBUTE ::= {
 WITH SYNTAX
                delegatedNameConstraints.&ExtnType
  LDAP-SYNTAX
                   id-asx-delegatedNameConstraints
  LDAP-NAME
                   {"Delegated name constraints"}
  TD
                   id-ce-a-delegatedNameConstraints}
a-acceptableCertPolicies ATTRIBUTE ::= {
 WITH SYNTAX
               acceptableCertPolicies.&ExtnType
  LDAP-SYNTAX
                   id-asx-acceptableCertPolicies
 LDAP-NAME
                   {"Acceptable certificate policiesGroup attribute certificate"}
  ID
                   id-ce-a-acceptableCertPolicies}
a-authorityAttributeIdentifier ATTRIBUTE ::= {
               authorityAttributeIdentifier.&ExtnType
 WITH SYNTAX
  LDAP-SYNTAX
                   id-asx-authorityAttributeIdentifier
 T.DAP-NAME
                   {"Authority attribute identifier"}
                   id-ce-a-authorityAttributeIdentifier}
a-indirectIssuer ATTRIBUTE ::= {
              indirectIssuer.&ExtnType
  WITH SYNTAX
 LDAP-SYNTAX
                   id-asx-indirectIssuer
 LDAP-NAME
                   {"Indirect issuer"}
  TD
                   id-ce-a-indirectIssuer}
a-issuedOnBehalfOf ATTRIBUTE ::= {
  WITH SYNTAX issuedOnBehalfOf.&ExtnType LDAP-SYNTAX id-asx-issuedOnBehalfOf
 LDAP-SYNTAX
 LDAP-NAME
                   {"Issued on behalf of"}
  ID
                   id-ce-a-issuedOnBehalfOf}
a-noAssertion ATTRIBUTE ::= {
 WITH SYNTAX
                   noAssertion. &ExtnType
 LDAP-SYNTAX
                   id-asx-noAssertion
  LDAP-NAME
                   {"No assertion"}
                   id-ce-a-noAssertion}
a-allowedAttributeAssignments ATTRIBUTE ::= {
 WITH SYNTAX allowedAttributeAssignments.&ExtnType
 LDAP-SYNTAX
                  id-asx-allowedAttributeAssignments
 LDAP-NAME
                  {"Allowed attribute assignments"}
                   id-ce-a-allowedAttributeAssignments}
a-attributeMappings ATTRIBUTE ::= {
 WITH SYNTAX
               attributeMappings.&ExtnType
  LDAP-SYNTAX
                   id-asx-attributeMappings
 LDAP-NAME
                   {"Attribute mappings"}
                   id-ce-a-attributeMappings}
```

```
a-holderNameConstraints ATTRIBUTE ::= {
 WITH SYNTAX holderNameConstraints.&ExtnType LDAP-SYNTAX id-asx-holderNameConstraints
  LDAP-NAME
                   {"Holder name constraints"}
  TD
                   id-ce-a-holderNameConstraints}
a-aAissuingDistributionPoint ATTRIBUTE ::= {
 WITH SYNTAX aAissuingDistributionPoint.&ExtnType
 LDAP-SYNTAX
                  id-asx-aAissuingDistributionPoint
 LDAP-NAME
                   {"AA issuing distribution point"}
                   id-ce-a-aAissuingDistributionPoint}
a-protRestrict ATTRIBUTE ::= {
 WITH SYNTAX
                protRestrict.&ExtnTvpe
 LDAP-SYNTAX
                  id-asx-protRestrict
 LDAP-NAME
                   {"Protocol restriction"}
                   id-ce-a-protRestrict}
a-subjectAltPublicKeyInfo ATTRIBUTE ::= {
                subjectAltPublicKeyInfo.&ExtnType
 WITH SYNTAX
 LDAP-SYNTAX
                  id-asx-subjectAltPublicKeyInfo
  LDAP-NAME
                   {"Subject alternative public key info"}
                   id-ce-a-subjectAltPublicKeyInfo}
a-altSignatureAlgorithm ATTRIBUTE ::= {
               altSignatureAlgorithm.&ExtnType
 WITH SYNTAX
 LDAP-SYNTAX
                   id-asx-altSignatureAlgorithm
  LDAP-NAME
                    {"Alternative signature algorithm"}
  ID
                   id-ce-a-altSignatureAlgorithm}
a-altSignatureValue ATTRIBUTE ::= {
 WITH SYNTAX altSignatureValue.&ExtnType
  LDAP-SYNTAX
                   id-asx-altSignatureValue
 LDAP-NAME
                    {"Alternative signature value"}
  TD
                   id-ce-a-altSignatureValue}
-- Object identifier for attribute types
id-ce-a-subjectDirectoryAttributes
                                           OBJECT IDENTIFIER ::= {id-ce 9 1}
                                           OBJECT IDENTIFIER ::= {id-ce 14 1}
id-ce-a-subjectKeyIdentifier
id-ce-a-keyUsage
                                           OBJECT IDENTIFIER ::= {id-ce 15 1}
id-ce-a-privateKeyUsagePeriod
                                           OBJECT IDENTIFIER ::= {id-ce 16 1}
                                           OBJECT IDENTIFIER ::= {id-ce 17 1}
id-ce-a-subjectAltName
                                           OBJECT IDENTIFIER ::= {id-ce 18 1}
id-ce-a-issuerAltName
id-ce-a-basicConstraints
                                           OBJECT IDENTIFIER ::= {id-ce 19 1}
                                           OBJECT IDENTIFIER ::= {id-ce 20 1}
id-ce-a-cRLNumber
                                          OBJECT IDENTIFIER ::= {id-ce 21 1}
id-ce-a-reasonCode
id-ce-a-holdInstructionCode
                                          OBJECT IDENTIFIER ::= {id-ce 23 1}
                                          OBJECT IDENTIFIER ::= {id-ce 24 1}
id-ce-a-invalidityDate
id-ce-a-deltaCRLIndicator
                                           OBJECT IDENTIFIER ::= {id-ce 27 1}
                                          OBJECT IDENTIFIER ::= {id-ce 28 1}
id-ce-a-issuingDistributionPoint
id-ce-a-certificateIssuer
                                          OBJECT IDENTIFIER ::= {id-ce 29 1}
id-ce-a-nameConstraints
                                          OBJECT IDENTIFIER ::= {id-ce 30 1}
                                          OBJECT IDENTIFIER ::= {id-ce 31 1}
id-ce-a-cRLDistributionPoints
id-ce-a-certificatePolicies
                                          OBJECT IDENTIFIER ::= {id-ce 32 1}
id-ce-a-policyMappings
                                           OBJECT IDENTIFIER ::= {id-ce 33 1}
                                           OBJECT IDENTIFIER ::= {id-ce 35 1}
id-ce-a-authorityKeyIdentifier
                                           OBJECT IDENTIFIER ::= {id-ce 36 1}
id-ce-a-policyConstraints
id-ce-a-extKeyUsage
                                           OBJECT IDENTIFIER ::= {id-ce 37 1}
id-ce-a-authorityAttributeIdentifier
                                           OBJECT IDENTIFIER ::= {id-ce 38 1}
                                           OBJECT IDENTIFIER ::= {id-ce 39 1}
id-ce-a-roleSpecCertIdentifier
                                           OBJECT IDENTIFIER ::= {id-ce 40 1}
id-ce-a-cRLStreamIdentifier
id-ce-a-basicAttConstraints
                                           OBJECT IDENTIFIER ::= {id-ce 41 1}
id-ce-a-delegatedNameConstraints
                                           OBJECT IDENTIFIER ::= {id-ce 42 1}
id-ce-a-timeSpecification
                                           OBJECT IDENTIFIER ::= {id-ce 43 1}
id-ce-a-cRLScope
                                           OBJECT IDENTIFIER ::= {id-ce 44 1}
id-ce-a-statusReferrals
                                           OBJECT IDENTIFIER ::= {id-ce 45 1}
id-ce-a-freshestCRL
                                          OBJECT IDENTIFIER ::= {id-ce 46 1}
id-ce-a-orderedList
                                          OBJECT IDENTIFIER ::= {id-ce 47 1}
id-ce-a-attributeDescriptor
                                           OBJECT IDENTIFIER ::= {id-ce 48 1}
id-ce-a-userNotice
                                           OBJECT IDENTIFIER ::= {id-ce 49 1}
```

```
id-ce-a-sOAIdentifier
                                           OBJECT IDENTIFIER ::= {id-ce 50 1}
id-ce-a-baseUpdateTime
                                           OBJECT IDENTIFIER ::= {id-ce 51 1}
                                          OBJECT IDENTIFIER ::= {id-ce 52 1}
id-ce-a-acceptableCertPolicies
id-ce-a-deltaInfo
                                           OBJECT IDENTIFIER ::= {id-ce 53 1}
                                           OBJECT IDENTIFIER ::= {id-ce 54 1}
id-ce-a-inhibitAnyPolicy
                                           OBJECT IDENTIFIER ::= {id-ce 55 1}
id-ce-a-targetingInformation
                                           OBJECT IDENTIFIER ::= {id-ce 56 1}
id-ce-a-noRevAvail
id-ce-a-acceptablePrivilegePolicies
                                           OBJECT IDENTIFIER ::= {id-ce 57 1}
                                           OBJECT IDENTIFIER ::= {id-ce 58 1}
id-ce-a-toBeRevoked
                                           OBJECT IDENTIFIER ::= {id-ce 59 1}
id-ce-a-revokedGroups
id-ce-a-expiredCertsOnCRL
                                           OBJECT IDENTIFIER ::= {id-ce 60 1}
                                           OBJECT IDENTIFIER ::= {id-ce 61 1}
id-ce-a-indirectIssuer
                                           OBJECT IDENTIFIER ::= {id-ce 62 1}
id-ce-a-noAssertion
                                           OBJECT IDENTIFIER ::= {id-ce 63 1}
id-ce-a-aAissuingDistributionPoint
id-ce-a-issuedOnBehalfOf
                                           OBJECT IDENTIFIER ::= {id-ce 64 1}
                                           OBJECT IDENTIFIER ::= {id-ce 65 1}
id-ce-a-singleUse
id-ce-a-groupAC
                                           OBJECT IDENTIFIER ::= {id-ce 66 1}
                                           OBJECT IDENTIFIER ::= {id-ce 67 1}
id-ce-a-allowedAttributeAssignments
id-ce-a-attributeMappings
                                           OBJECT IDENTIFIER ::= {id-ce 68 1}
id-ce-a-holderNameConstraints
                                          OBJECT IDENTIFIER ::= {id-ce 69 1}
                                          OBJECT IDENTIFIER ::= {id-ce 70 1}
id-ce-a-authorizationValidation
id-ce-a-protRestrict
                                          OBJECT IDENTIFIER ::= {id-ce 71 1}
id-ce-a-subjectAltPublicKeyInfo
                                           OBJECT IDENTIFIER ::= {id-ce 72 1}
id-ce-a-altSignatureAlgorithm
                                           OBJECT IDENTIFIER ::= {id-ce 73 1}
                                           OBJECT IDENTIFIER ::= {id-ce 74 1}
id-ce-a-altSignatureValue
-- The list of object identifiers for LDAP syntaxes
                                           OBJECT IDENTIFIER ::= {id-ce 9 2}
id-asx-subjectDirectoryAttributes
id-asx-subjectKeyIdentifier
                                           OBJECT IDENTIFIER ::= {id-ce 14 2}
id-asx-keyUsage
                                           OBJECT IDENTIFIER ::= {id-ce 15 2}
```

```
id-asx-privateKeyUsagePeriod
                                           OBJECT IDENTIFIER ::= {id-ce 16 2}
id-asx-subjectAltName
                                           OBJECT IDENTIFIER ::= {id-ce 17 2}
id-asx-issuerAltName
                                           OBJECT IDENTIFIER ::= {id-ce 18 2}
id-asx-basicConstraints
                                           OBJECT IDENTIFIER ::= {id-ce 19 2}
                                           OBJECT IDENTIFIER ::= {id-ce 20 2}
id-asx-cRLNumber
id-asx-reasonCode
                                           OBJECT IDENTIFIER ::= {id-ce 21 2}
                                           OBJECT IDENTIFIER ::= {id-ce 23 2}
id-asx-holdInstructionCode
id-asx-invalidityDate
                                           OBJECT IDENTIFIER ::= {id-ce 24 2}
                                           OBJECT IDENTIFIER ::= {id-ce 27 2}
id-asx-deltaCRLIndicator
id-asx-issuingDistributionPoint
                                          OBJECT IDENTIFIER ::= {id-ce 28 2}
id-asx-certificateIssuer
                                          OBJECT IDENTIFIER ::= {id-ce 29 2}
                                          OBJECT IDENTIFIER ::= {id-ce 30 2}
id-asx-nameConstraints
id-asx-cRLDistributionPoints
                                           OBJECT IDENTIFIER ::= {id-ce 31 2}
                                           OBJECT IDENTIFIER ::= {id-ce 32 2}
id-asx-certificatePolicies
                                           OBJECT IDENTIFIER ::= {id-ce 33 2}
id-asx-policyMappings
                                           OBJECT IDENTIFIER ::= {id-ce 35 2}
id-asx-authorityKeyIdentifier
                                           OBJECT IDENTIFIER ::= {id-ce 36 2}
id-asx-policyConstraints
id-asx-extKeyUsage
                                           OBJECT IDENTIFIER ::= {id-ce 37 2}
id-asx-authorityAttributeIdentifier
                                           OBJECT IDENTIFIER ::= {id-ce 38 2}
                                           OBJECT IDENTIFIER ::= {id-ce 39 2}
id-asx-roleSpecCertIdentifier
id-asx-cRLStreamIdentifier
                                           OBJECT IDENTIFIER ::= {id-ce 40 2}
id-asx-basicAttConstraints
                                           OBJECT IDENTIFIER ::= {id-ce 41 2}
                                           OBJECT IDENTIFIER ::= {id-ce 42 2}
id-asx-delegatedNameConstraints
id-asx-timeSpecification
                                           OBJECT IDENTIFIER ::= {id-ce 43 2}
                                           OBJECT IDENTIFIER ::= {id-ce 44 2}
id-asx-cRLScope
id-asx-statusReferrals
                                           OBJECT IDENTIFIER ::= {id-ce 45 2}
id-asx-freshestCRL
                                           OBJECT IDENTIFIER ::= {id-ce 46 2}
id-asx-orderedList
                                           OBJECT IDENTIFIER ::= {id-ce 47 2}
id-asx-attributeDescriptor
                                           OBJECT IDENTIFIER ::= {id-ce 48 2}
                                           OBJECT IDENTIFIER ::= {id-ce 49 2}
id-asx-userNotice
                                           OBJECT IDENTIFIER ::= {id-ce 50 2}
id-asx-sOAIdentifier
id-asx-baseUpdateTime
                                          OBJECT IDENTIFIER ::= {id-ce 51 2}
id-asx-acceptableCertPolicies
                                           OBJECT IDENTIFIER ::= {id-ce 52 2}
                                           OBJECT IDENTIFIER ::= {id-ce 53 2}
id-asx-deltaInfo
id-asx-inhibitAnyPolicy
                                           OBJECT IDENTIFIER ::= {id-ce 54 2}
                                           OBJECT IDENTIFIER ::= {id-ce 55 2}
id-asx-targetingInformation
                                           OBJECT IDENTIFIER ::= {id-ce 56 2}
id-asx-noRevAvail
                                           OBJECT IDENTIFIER ::= {id-ce 57 2}
id-asx-acceptablePrivilegePolicies
id-asx-toBeRevoked
                                           OBJECT IDENTIFIER ::= {id-ce 58 2}
                                           OBJECT IDENTIFIER ::= {id-ce 59 2}
id-asx-revokedGroups
```

id-asx-expiredCertsOnCRL	OBJECT	IDENTIFIER ::	= {id-ce	60	2}
id-asx-indirectIssuer	OBJECT	IDENTIFIER ::	= {id-ce	61	2}
id-asx-noAssertion	OBJECT	IDENTIFIER ::	= {id-ce	62	2}
id-asx-aAissuingDistributionPoint	OBJECT	IDENTIFIER ::	= {id-ce	63	2}
id-asx-issuedOnBehalfOf	OBJECT	IDENTIFIER ::	= {id-ce	64	2}
id-asx-singleUse	OBJECT	IDENTIFIER ::	= {id-ce	65	2}
id-asx-groupAC	OBJECT	IDENTIFIER ::	= {id-ce	66	2}
id-asx-allowedAttributeAssignments	OBJECT	IDENTIFIER ::	= {id-ce	67	2}
id-asx-attributeMappings	OBJECT	IDENTIFIER ::	= {id-ce	68	2}
id-asx-holderNameConstraints	OBJECT	IDENTIFIER ::	= {id-ce	69	2}
id-asx-authorizationValidation	OBJECT	IDENTIFIER ::	= {id-ce	70	2}
id-asx-protRestrict	OBJECT	IDENTIFIER ::	= {id-ce	71	2}
id-asx-subjectAltPublicKeyInfo	OBJECT	IDENTIFIER ::	= {id-ce	72	2}
id-asx-altSignatureAlgorithm	OBJECT	IDENTIFIER ::	= {id-ce	73	2}
id-asx-altSignatureValue	OBJECT	IDENTIFIER ::	= {id-ce	74	2}

END -- ExtensionAttributes

#### Annex D

#### **External ASN.1 modules**

(This annex does not form an integral part of this Recommendation | International Standard.)

This annex provides external ASN.1 modules referenced by this Specification and the Directory Specifications. These modules shall not be considered part of this Specification, but are only provided for easy compilation of the ASN.1 modules defined by this Specification and the Directory Specifications.

```
PkiPmiExternalDataTypes
  {joint-iso-itu-t ds(5) module(1) pkiPmiExternalDataTypes(40) 9}
DEFINITIONS ::=
BEGIN
-- EXPORTS All
TMPORTS
  intSecurity
   FROM UsefulDefinitions {joint-iso-itu-t ds(5) module(1) usefulDefinitions(0) 9} WITH
SUCCESSORS
  EXTENSION
    FROM AuthenticationFramework
      {joint-iso-itu-t ds(5) module(1) authenticationFramework(7) 9} WITH SUCCESSORS
  General Name
    FROM CertificateExtensions
      {joint-iso-itu-t ds(5) module(1) certificateExtensions(26) 9} WITH SUCCESSORS
  PresentationAddress
    FROM SelectedAttributeTypes
      {joint-iso-itu-t ds(5) module(1) selectedAttributeTypes(5) 9} WITH SUCCESSORS ;
/* The UserNotice data type is referenced by the userNotice extension. It is copied from
IETF RFC 5280 */
UserNotice ::= SEQUENCE {
 noticeRef
              NoticeReference OPTIONAL,
 explicitText DisplayText OPTIONAL }
NoticeReference ::= SEQUENCE {
  organization DisplayText,
 noticeNumbers SEQUENCE OF INTEGER }
DisplayText ::= CHOICE {
  visibleString (SIZE (1..200)),
 bmpString
                BMPString(SIZE (1..200)),
              UTF8String(SIZE (1..200)) }
 utf8String
/* IETF RFC 5280 defines some extensions not copied from this Specification. The formal
specification of these extensions are included here for easy reference, e.g., when using
ASN.1 tools. For detailed description, see IETF 5280.*/
/* Authority information access extension*/
authorityInfoAccess EXTENSION ::= {
  SYNTAX
                AuthorityInfoAccessSyntax
  IDENTIFIED BY id-pe-authorityInfoAccess }
AuthorityInfoAccessSyntax ::= SEQUENCE SIZE (1..MAX) OF AccessDescription
AccessDescription ::= SEQUENCE {
  accessMethod
                 OBJECT IDENTIFIER,
  accessLocation GeneralName }
/* Subject information access extension*/
```

```
subjectInfoAccess EXTENSION ::= {
                 SubjectInfoAccessSyntax
  IDENTIFIED BY id-pe-subjectInfoAccess }
SubjectInfoAccessSyntax ::= SEQUENCE SIZE (1..MAX) OF AccessDescription
/* IETF RFC 5280 (PKIX) object identifier allocation*/
                           OBJECT IDENTIFIER ::= { intSecurity mechanisms(5) pkix(7) }
id-pkix
                           OBJECT IDENTIFIER ::= { id-pkix 1 }
id-pe
ha-hi
                           OBJECT IDENTIFIER ::= { id-pkix 48 }
id-pe-authorityInfoAccess OBJECT IDENTIFIER ::= { id-pe 1 }
id-pe-subjectInfoAccess    OBJECT IDENTIFIER ::= { id-pe 11 }
id-ad-caIssuers
                          OBJECT IDENTIFIER ::= { id-ad 2 }
id-ad-ocsp
                          OBJECT IDENTIFIER ::= { id-ad 1 }
/* The following is an abstract of the MTSAbstractService module specified by
Rec. ITU-T X.411 | ISO/IEC 10021-4.*/
G3FacsimileNonBasicParameters ::= BIT STRING {
  two-dimensional(8), -- As defined in Recommendation ITU-T T.30
  fine-resolution(9),
  unlimited-length(20), -- These bit values are chosen such that when
  b4-length(21), -- encoded using ASN.1 Basic Encoding Rules
  a3-width(22), -- the resulting octets have the same values
  b4-width(23), -- as for T.30 encoding
  t6-coding(25),
  uncompressed(30), -- Trailing zero bits are not significant
  width-middle-864-of-1728(37), -- It is recommended that implementations width-middle-1216-of-1728(38), -- should not encode more than 32 bits unless
  resolution-type(44), -- higher numbered bits are non-zero
  resolution-400x400(45), resolution-300x300(46), resolution-8x15(47),
  edi(49), dtm(50), bft(51), mixed-mode(58), character-mode(60),
  twelve-bits(65), preferred-huffmann(66), full-colour(67), jpeg(68),
  processable-mode-26(71)}
ORAddress ::= SEQUENCE {
                                       BuiltInStandardAttributes,
 built-in-standard-attributes
 built-in-domain-defined-attributes BuiltInDomainDefinedAttributes OPTIONAL,
  -- see also teletex-domain-defined-attributes
                                       ExtensionAttributes OPTIONAL }
  extension-attributes
      The OR-address is semantically absent from the OR-name if the built-in-standard-
attribute
      sequence is empty and the built-in-domain-defined-attributes and extension-
attributes are both omitted.
      Built-in Standard Attributes
BuiltInStandardAttributes ::= SEQUENCE {
                               CountryName OPTIONAL,
  country-name
  administration-domain-name AdministrationDomainName OPTIONAL,
                               [0] NetworkAddress OPTIONAL,
  network-address
  -- see also extended-network-address
  terminal-identifier [1] TerminalIdentifier OPTIONAL,
private-domain-name [2] PrivateDomainName OPTIONAL,
  organization-name
                              [3] OrganizationName OPTIONAL,
  -- see also teletex-organization-name
  numeric-user-identifier [4] NumericUserIdentifier OPTIONAL,
                               [5] PersonalName OPTIONAL,
 personal-name
  -- see also teletex-personal-name
  organizational-unit-names [6] OrganizationalUnitNames OPTIONAL
  -- see also teletex-organizational-unit-names --}
CountryName ::= [APPLICATION 1] CHOICE {
                       NumericString(SIZE (ub-country-name-numeric-length)),
  x121-dcc-code
  iso-3166-alpha2-code PrintableString(SIZE (ub-country-name-alpha-length)) }
```

```
AdministrationDomainName ::= [APPLICATION 2] CHOICE {
            NumericString(SIZE (0..ub-domain-name-length)),
 numeric
 printable PrintableString(SIZE (0..ub-domain-name-length)) }
NetworkAddress ::= X121Address
-- see also extended-network-address
X121Address ::= NumericString(SIZE (1..ub-x121-address-length))
TerminalIdentifier ::= PrintableString(SIZE (1..ub-terminal-id-length))
PrivateDomainName ::= CHOICE {
            NumericString(SIZE (1..ub-domain-name-length)),
 numeric
 printable PrintableString(SIZE (1..ub-domain-name-length)) }
OrganizationName ::= PrintableString(SIZE (1..ub-organization-name-length))
-- see also teletex-organization-name
NumericUserIdentifier ::= NumericString(SIZE (1..ub-numeric-user-id-length))
PersonalName ::= SET {
  surname
                        [0] PrintableString(SIZE (1..ub-surname-length)),
  given-name
    [1] PrintableString(SIZE (1..ub-given-name-length)) OPTIONAL,
  initials
    [2] PrintableString(SIZE (1..ub-initials-length)) OPTIONAL,
  generation-qualifier
    [3] PrintableString(SIZE (1..ub-generation-qualifier-length)) OPTIONAL }
-- see also teletex-personal-name
OrganizationalUnitNames ::=
  SEQUENCE SIZE (1..ub-organizational-units) OF OrganizationalUnitName
-- see also teletex-organizational-unit-names
OrganizationalUnitName ::=
 PrintableString(SIZE (1..ub-organizational-unit-name-length))
      Built-in Domain-defined Attributes
BuiltInDomainDefinedAttributes ::=
  SEQUENCE SIZE (1..ub-domain-defined-attributes) OF
    BuiltInDomainDefinedAttribute
BuiltInDomainDefinedAttribute ::= SEQUENCE {
  type PrintableString(SIZE (1..ub-domain-defined-attribute-type-length)),
  value PrintableString(SIZE (1..ub-domain-defined-attribute-value-length)) }
      Extension Attributes
ExtensionAttributes ::=
  SET SIZE (1..ub-extension-attributes) OF ExtensionAttribute
ExtensionAttribute ::= SEOUENCE {
  extension-attribute-type
    [0] EXTENSION-ATTRIBUTE.&id({ExtensionAttributeTable}),
  extension-attribute-value
    [1] EXTENSION-ATTRIBUTE.&Type
           ({ExtensionAttributeTable}{@extension-attribute-type}) }
EXTENSION-ATTRIBUTE ::= CLASS {
  &id
                INTEGER(0..ub-extension-attributes) UNIQUE,
  &Type }
WITH SYNTAX {
                &Tvpe
  IDENTIFIED BY &id }
ExtensionAttributeTable EXTENSION-ATTRIBUTE ::=
  {common-name | teletex-common-name | universal-common-name |
   teletex-organization-name | universal-organization-name |
```

```
teletex-personal-name | universal-personal-name |
   teletex-organizational-unit-names | universal-organizational-unit-names |
   teletex-domain-defined-attributes | universal-domain-defined-attributes |
  pds-name | physical-delivery-country-name | postal-code |
  physical-delivery-office-name | universal-physical-delivery-office-name |
  physical-delivery-office-number | universal-physical-delivery-office-number
   | extension-OR-address-components |
  {\tt universal-extension-OR-address-components \mid physical-delivery-personal-name}
   | universal-physical-delivery-personal-name |
  physical-delivery-organization-name |
   universal-physical-delivery-organization-name |
   extension-physical-delivery-address-components |
   universal-extension-physical-delivery-address-components |
  unformatted-postal-address | universal-unformatted-postal-address |
   street-address | universal-street-address | post-office-box-address |
   universal-post-office-box-address | poste-restante-address |
   universal-poste-restante-address | unique-postal-name |
   universal-unique-postal-name | local-postal-attributes |
   universal-local-postal-attributes | extended-network-address | terminal-type }
      Extension Standard Attributes
common-name EXTENSION-ATTRIBUTE ::= {
                 CommonName
  IDENTIFIED BY 1 }
CommonName ::= PrintableString(SIZE (1..ub-common-name-length))
teletex-common-name EXTENSION-ATTRIBUTE ::= {
                 TeletexCommonName
  IDENTIFIED BY 2 }
TeletexCommonName ::= TeletexString(SIZE (1..ub-common-name-length))
universal-common-name EXTENSION-ATTRIBUTE ::= {
                 UniversalCommonName
  IDENTIFIED BY 24 }
UniversalCommonName ::= UniversalOrBMPString{ub-common-name-length}
teletex-organization-name EXTENSION-ATTRIBUTE ::= {
                 TeletexOrganizationName
  IDENTIFIED BY 3 }
TeletexOrganizationName ::=
  TeletexString(SIZE (1..ub-organization-name-length))
universal-organization-name EXTENSION-ATTRIBUTE ::= {
                 UniversalOrganizationName
  IDENTIFIED BY 25 }
UniversalOrganizationName ::= UniversalOrBMPString{ub-organization-name-length}
teletex-personal-name EXTENSION-ATTRIBUTE ::= {
                 TeletexPersonalName
  IDENTIFIED BY 4 }
TeletexPersonalName ::= SET {
                            TeletexString(SIZE (1..ub-surname-length)),
  surname
  given-name
    [1] TeletexString(SIZE (1..ub-given-name-length)) OPTIONAL,
  initials
    [2] TeletexString(SIZE (1..ub-initials-length)) OPTIONAL,
  generation-qualifier
    [3] TeletexString(SIZE (1..ub-generation-qualifier-length)) OPTIONAL }
universal-personal-name EXTENSION-ATTRIBUTE ::= {
                 UniversalPersonalName
  IDENTIFIED BY 26 }
UniversalPersonalName ::= SET {
```

```
surname
    [0] UniversalOrBMPString{ub-universal-surname-length},
  -- If a language is specified within surname, then that language applies to each of the
  -- following optional components unless the component specifies another language.
  given-name
    [1] UniversalOrBMPString{ub-universal-given-name-length} OPTIONAL,
  initials
   [2] UniversalOrBMPString{ub-universal-initials-length} OPTIONAL,
  generation-qualifier
    [3] UniversalOrBMPString{ub-universal-generation-qualifier-length} OPTIONAL }
teletex-organizational-unit-names EXTENSION-ATTRIBUTE ::= {
                 TeletexOrganizationalUnitNames
  IDENTIFIED BY 5 }
TeletexOrganizationalUnitNames ::=
  SEQUENCE SIZE (1..ub-organizational-units) OF TeletexOrganizationalUnitName
TeletexOrganizationalUnitName ::=
  TeletexString(SIZE (1..ub-organizational-unit-name-length))
universal-organizational-unit-names EXTENSION-ATTRIBUTE ::= {
                 UniversalOrganizationalUnitNames
  IDENTIFIED BY 27 }
UniversalOrganizationalUnitNames ::=
  SEQUENCE SIZE (1..ub-organizational-units) OF UniversalOrganizationalUnitName
-- If a unit name specifies a language, then that language applies to subordinate unit
-- names unless the subordinate specifies another language.
UniversalOrganizationalUnitName ::=
  UniversalOrBMPString{ub-organizational-unit-name-length}
UniversalOrBMPString{INTEGER:ub-string-length} ::= SET {
                         CHOICE {
  character-encoding
    two-octets
                           BMPString(SIZE (1..ub-string-length)),
    four-octets
                           UniversalString(SIZE (1..ub-string-length))},
  iso-639-language-code PrintableString(SIZE (2 | 5)) OPTIONAL }
pds-name EXTENSION-ATTRIBUTE ::= {
                 PDSName
  IDENTIFIED BY 7 }
PDSName ::= PrintableString(SIZE (1..ub-pds-name-length))
physical-delivery-country-name EXTENSION-ATTRIBUTE ::= {
                 PhysicalDeliveryCountryName
  IDENTIFIED BY 8 }
PhysicalDeliveryCountryName ::= CHOICE {
                       NumericString(SIZE (ub-country-name-numeric-length)),
  x121-dcc-code
  iso-3166-alpha2-code PrintableString(SIZE (ub-country-name-alpha-length)) }
postal-code EXTENSION-ATTRIBUTE ::= {
                 PostalCode
  IDENTIFIED BY 9 }
PostalCode ::= CHOICE {
                  NumericString(SIZE (1..ub-postal-code-length)),
 numeric-code
 printable-code PrintableString(SIZE (1..ub-postal-code-length))
physical-delivery-office-name EXTENSION-ATTRIBUTE ::= {
                 PhysicalDeliveryOfficeName
  IDENTIFIED BY 10 }
PhysicalDeliveryOfficeName ::= PDSParameter
universal-physical-delivery-office-name EXTENSION-ATTRIBUTE ::= {
                 UniversalPhysicalDeliveryOfficeName
  IDENTIFIED BY 29 }
```

```
UniversalPhysicalDeliveryOfficeName ::= UniversalPDSParameter
physical-delivery-office-number EXTENSION-ATTRIBUTE ::= {
                 PhysicalDeliveryOfficeNumber
  IDENTIFIED BY 11 }
PhysicalDeliveryOfficeNumber ::= PDSParameter
universal-physical-delivery-office-number EXTENSION-ATTRIBUTE ::= {
                 UniversalPhysicalDeliveryOfficeNumber
  IDENTIFIED BY
UniversalPhysicalDeliveryOfficeNumber ::= UniversalPDSParameter
extension-OR-address-components EXTENSION-ATTRIBUTE ::= {
                 ExtensionORAddressComponents
  IDENTIFIED BY 12 }
ExtensionORAddressComponents ::= PDSParameter
universal-extension-OR-address-components EXTENSION-ATTRIBUTE ::= {
                 UniversalExtensionORAddressComponents
  IDENTIFIED BY 31 }
UniversalExtensionORAddressComponents ::= UniversalPDSParameter
physical-delivery-personal-name EXTENSION-ATTRIBUTE ::= {
                 PhysicalDeliveryPersonalName
  IDENTIFIED BY 13 }
PhysicalDeliveryPersonalName ::= PDSParameter
universal-physical-delivery-personal-name EXTENSION-ATTRIBUTE ::= {
                 UniversalPhysicalDeliveryPersonalName
  IDENTIFIED BY
                32 }
UniversalPhysicalDeliveryPersonalName ::= UniversalPDSParameter
physical-delivery-organization-name EXTENSION-ATTRIBUTE ::= {
                 PhysicalDeliveryOrganizationName
  IDENTIFIED BY 14 }
PhysicalDeliveryOrganizationName ::= PDSParameter
universal-physical-delivery-organization-name EXTENSION-ATTRIBUTE ::= {
                 UniversalPhysicalDeliveryOrganizationName
  IDENTIFIED BY 33 }
UniversalPhysicalDeliveryOrganizationName ::= UniversalPDSParameter
extension-physical-delivery-address-components EXTENSION-ATTRIBUTE ::= {
                 ExtensionPhysicalDeliveryAddressComponents
  IDENTIFIED BY 15 }
ExtensionPhysicalDeliveryAddressComponents ::= PDSParameter
universal-extension-physical-delivery-address-components EXTENSION-ATTRIBUTE ::= {
                 UniversalExtensionPhysicalDeliveryAddressComponents
  IDENTIFIED BY
                34 }
UniversalExtensionPhysicalDeliveryAddressComponents ::= UniversalPDSParameter
unformatted-postal-address EXTENSION-ATTRIBUTE ::= {
                 UnformattedPostalAddress
  IDENTIFIED BY 16 }
UnformattedPostalAddress ::= SET {
 printable-address SEQUENCE SIZE (1..ub-pds-physical-address-lines) OF
    PrintableString (SIZE (1..ub-pds-parameter-length)) OPTIONAL,
  teletex-string
                    TeletexString(SIZE (1..ub-unformatted-address-length)) OPTIONAL }
```

```
universal-unformatted-postal-address EXTENSION-ATTRIBUTE ::= {
                 UniversalUnformattedPostalAddress
  IDENTIFIED BY 35 }
UniversalUnformattedPostalAddress ::=
  UniversalOrBMPString{ub-unformatted-address-length}
street-address EXTENSION-ATTRIBUTE ::= {
                 StreetAddress
  IDENTIFIED BY 17 }
StreetAddress ::= PDSParameter
universal-street-address EXTENSION-ATTRIBUTE ::= {
                 UniversalStreetAddress
  IDENTIFIED BY 36 }
UniversalStreetAddress ::= UniversalPDSParameter
post-office-box-address EXTENSION-ATTRIBUTE ::= {
                 PostOfficeBoxAddress
  IDENTIFIED BY 18 }
PostOfficeBoxAddress ::= PDSParameter
universal-post-office-box-address EXTENSION-ATTRIBUTE ::= {
                 UniversalPostOfficeBoxAddress
  IDENTIFIED BY 37 }
UniversalPostOfficeBoxAddress ::= UniversalPDSParameter
poste-restante-address EXTENSION-ATTRIBUTE ::= {
                 PosteRestanteAddress
  IDENTIFIED BY 19 }
PosteRestanteAddress ::= PDSParameter
universal-poste-restante-address EXTENSION-ATTRIBUTE ::= {
                 UniversalPosteRestanteAddress
  IDENTIFIED BY 38 }
UniversalPosteRestanteAddress ::= UniversalPDSParameter
unique-postal-name EXTENSION-ATTRIBUTE ::= {
                 UniquePostalName
  IDENTIFIED BY 20 }
UniquePostalName ::= PDSParameter
universal-unique-postal-name EXTENSION-ATTRIBUTE ::= {
                 UniversalUniquePostalName
  IDENTIFIED BY 39 }
UniversalUniquePostalName ::= UniversalPDSParameter
local-postal-attributes EXTENSION-ATTRIBUTE ::= {
                 LocalPostalAttributes
  IDENTIFIED BY 21 }
LocalPostalAttributes ::= PDSParameter
universal-local-postal-attributes EXTENSION-ATTRIBUTE ::= {
                UniversalLocalPostalAttributes
  IDENTIFIED BY 40 }
UniversalLocalPostalAttributes ::= UniversalPDSParameter
PDSParameter ::= SET {
 printable-string PrintableString(SIZE (1..ub-pds-parameter-length)) OPTIONAL,
                    TeletexString(SIZE (1..ub-pds-parameter-length)) OPTIONAL }
  teletex-string
```

```
UniversalPDSParameter ::= UniversalOrBMPString{ub-pds-parameter-length}
extended-network-address EXTENSION-ATTRIBUTE ::= {
                 ExtendedNetworkAddress
  IDENTIFIED BY 22 }
ExtendedNetworkAddress ::= CHOICE {
  e163-4-address
                  SEQUENCE {
   number
                 [0] NumericString(SIZE (1..ub-e163-4-number-length)),
    sub-address [1] NumericString(SIZE (1..ub-e163-4-sub-address-length))
                  OPTIONAL).
 psap-address [0] PresentationAddress }
terminal-type EXTENSION-ATTRIBUTE ::= {
                 TerminalType
  IDENTIFIED BY 23 }
TerminalType ::= INTEGER {
  telex(3), teletex(4), g3-facsimile(5), g4-facsimile(6), ia5-terminal(7),
  videotex(8) } (0..ub-integer-options)
      Extension Domain-defined Attributes
teletex-domain-defined-attributes EXTENSION-ATTRIBUTE ::= {
                 TeletexDomainDefinedAttributes
  IDENTIFIED BY 6 }
TeletexDomainDefinedAttributes ::=
  SEQUENCE SIZE (1..ub-domain-defined-attributes) OF
    TeletexDomainDefinedAttribute
TeletexDomainDefinedAttribute ::= SEQUENCE {
        TeletexString(SIZE (1..ub-domain-defined-attribute-type-length)),
  value TeletexString(SIZE (1..ub-domain-defined-attribute-value-length)) }
universal-domain-defined-attributes EXTENSION-ATTRIBUTE ::= {
                 UniversalDomainDefinedAttributes
  IDENTIFIED BY 28 }
UniversalDomainDefinedAttributes ::=
  SEQUENCE SIZE (1..ub-domain-defined-attributes) OF
    UniversalDomainDefinedAttribute
UniversalDomainDefinedAttribute ::= SEQUENCE {
  type UniversalOrBMPString{ub-domain-defined-attribute-type-length},
  value UniversalOrBMPString{ub-domain-defined-attribute-value-length} }
ub-integer-options
                                          INTEGER ::= 256
ub-e163-4-number-length
                                          INTEGER ::= 15
ub-e163-4-sub-address-length
                                          INTEGER ::= 40
ub-unformatted-address-length
                                          INTEGER ::= 180
ub-pds-parameter-length
                                          INTEGER ::= 30
ub-pds-physical-address-lines
                                          INTEGER ::= 6
ub-postal-code-length
                                          INTEGER ::= 16
ub-pds-name-length
                                          INTEGER ::= 16
                                          INTEGER ::= 64
ub-universal-surname-length
ub-universal-given-name-length
                                          INTEGER ::= 40
ub-universal-initials-length
                                          INTEGER ::= 16
ub-universal-generation-qualifier-length INTEGER ::= 16
ub-common-name-length
                                          INTEGER ::= 64
ub-extension-attributes
                                          INTEGER ::= 256
ub-domain-defined-attribute-type-length
                                          INTEGER ::= 8
ub-domain-defined-attribute-value-length INTEGER ::= 128
ub-domain-defined-attributes
                                          INTEGER ::= 4
ub-organizational-unit-name-length
                                          INTEGER ::= 32
ub-organizational-units
                                          INTEGER ::= 4
                                          INTEGER ::= 3
ub-generation-qualifier-length
ub-initials-length
                                          INTEGER ::= 5
ub-given-name-length
                                          INTEGER ::= 16
                                          INTEGER ::= 40
ub-surname-length
```

ub-numeric-user-id-length	INTEGER ::= 32
ub-organization-name-length	INTEGER ::= 64
ub-terminal-id-length	INTEGER ::= 24
ub-x121-address-length	INTEGER ::= 16
ub-domain-name-length	INTEGER ::= 16
ub-country-name-alpha-length	<pre>INTEGER ::= 2</pre>
ub-country-name-numeric-length	<pre>INTEGER ::= 3</pre>

END -- PkiPmiExternalDataTypes

#### Annex E

## CRL generation and processing rules

(This annex forms an integral part of this Recommendation | International Standard.)

#### E.1 Introduction

A relying party needs the ability to check the revocation status of a public-key certificate in order to determine whether or not to trust that public-key certificate. Certificate revocation lists (CRLs) are one mechanism for relying parties to obtain the revocation information. Other mechanisms may also be used, but are outside the scope of this Specification.

This annex addresses the use of CRLs for public-key certificate revocation status checking by relying parties. Various authorities may have different policies regarding their issuance of revocation lists. For instance, in some cases the public-key certificate issuing authority may authorize a different authority to issue a certificate revocation list for the public-key certificates it issues. Some authorities may combine the revocation of end-entity and CA certificates into a single list while other authorities may split these into separate lists. Some authorities may partition their public-key certificate population on to CRL fragments and some authorities may issue delta updates to a revocation list between regular CRL intervals. As a result, relying parties need to be able to determine the scope of the CRLs they retrieve to enable them to ensure they have the complete set of revocation information covering the scope of the public-key certificate in question for the revocation reasons of interest, given the policy under which they are working. This annex provides a mechanism for the relying parties to determine the scope of retrieved CRLs.

This annex is written for revocation status checking of public-key certificates using CRLs, full and complete end-entity certificate revocation lists (EPRLs) and certification authority revocation lists (CARLs). However, this description may also be applied to revocation status checking of attribute certificates. For the purposes of this annex, privilege verifier may be considered in place of relying party, attribute certificate revocation lists (ACRLs) may be considered in place of CRLs, full and complete end-entity attribute certifications lists (ACRLs) in place of EPRLs, and AARLs in place of CARLs. Similarly, the directory attributes types certificateRevocationList and authorityRevocationList identified in clause E.4 may be mapped into attributeCertificateRevocationList and attributeAuathorityRevocationList and the issuingDistributionPoint extension may be mapped into the aAissuingDistributionPoint extension.

#### E.1.1 CRL types

CRLs of one or more of the following types may be available to a relying party, based on the revocation aspects of the policy of the certificate issuing authority:

- Full and complete CRL;
- Full and complete end-entity public-key certificate revocation list (EPRL);
- Full and complete certification authority revocation list (CARL);
- Indirect CRL, EPRL or CARL (ICRL);
- Delta CRL, EPRL or CARL;
- Indirect dCRL, EPRL or CARL.

A full and complete CRL is a list of all revoked end-entity and CA certificates issued by an authority for any and all reasons.

A full and complete EPRL is a list of all revoked end-entity public-key certificates issued by an authority for any and all reasons

A full and complete CARL is a list of revoked CA certificates issued by an authority for any and all reasons.

A distribution point CRL, EPRL or CARL is one that covers all or a subset of certificates issued by an authority. The subset could be based on a variety of criteria.

An indirect CRL, EPRL or CARL (ICRL) is a CRL that contains a list of revoked certificates, in which some or all of those certificates were not issued by the authority signing and issuing the CRL.

A delta CRL, EPRL or CARL is a CRL that only contains changes to a CRL that is complete for the given scope at the time of the CRL referenced in the dCRL. Note that the referenced CRL might be one that is complete for the given scope or it might be a dCRL that is used to locally construct a CRL that is complete for the given scope.

All of the above CRL types (except for the dCRL) are CRL types that are complete for their given scope. A dCRL shall be used in conjunction with an associated CRL that is complete for the same scope in order to form a complete picture of the revocation status of certificates.

An indirect delta CRL, EPRL or CARL is a CRL that only contains changes to a set of one or more CRLs, which are complete for their given scopes and in which some or all of those certificates may not have been issued by the authority signing and issuing this CRL.

Within this annex, as well as this Specification, "Scope of a CRL" is defined by two independent dimensions. One dimension is the set of certificates covered by the CRL. Another dimension is the set of reason codes covered by the CRL. The scope of a CRL can be determined in one or more of the following ways:

- issuing distribution point (IDP) extension in the CRL; or
- other means, outside the scope of this Specification.

# E.1.2 CRL processing

If a relying party is using CRLs as the mechanism to determine if a certificate is revoked, they shall use the appropriate CRL(s) for that certificate. This annex describes a procedure for obtaining and processing appropriate CRLs by walking through a number of specific steps. An implementation functionally equivalent to the external behaviour resulting from this procedure shall also be considered compliant with this annex and the associated specification. The algorithm used by a particular implementation to derive the correct output (i.e., revocation status for a certificate) from the given inputs (the certificate itself and input from local policy) is not standardized. For example, although this procedure is described as a sequence of steps to be processed in order, an implementation may use CRLs which are in its local cache rather than retrieving CRLs each time it processes a certificate, provided those CRLs are complete for the scope of the certificate and do not violate any of the parameters of the certificate or policy.

The following general steps are described in clauses E.2 to E.5:

- 1) determine parameters for CRLs;
- 2) determine CRLs required;
- 3) obtain the CRLs;
- 4) process the CRLs.

Step 1) identifies the parameters from the certificate and elsewhere that will be used to determine which types of CRLs are required.

- Step 2) applies the values of the parameters to make the determination.
- Step 3) identifies the directory attributes from which the CRL types can be retrieved.
- Step 4) describes the processing of appropriate CRLs.

# **E.2** Determine parameters for CRLs

Information located in the certificate itself, as well information from the policy under which the relying party is operating, provide the parameters for determining the appropriateness of candidate CRLs. The following information is required to determine which CRL types are appropriate:

- certificate type (i.e., end entity or CA);
- critical CRL distribution point;
- critical freshest CRL;
- reason codes of interest.

The certificate type can be determined from the basic constraints extension in the certificate. If the extension is present, it indicates whether the certificate is a CA certificate or an end-entity public-key certificate. If the extension is absent, the public-key certificate type is considered to be an end-entity public-key certificate. This information is required to determine whether a CRL, EPRL or CARL can be used to check the public-key certificate for revocation.

If the public-key certificate contains a critical CRL distribution point extension, the relying party certificate processing system shall understand this extension and obtain and use the CRL(s) pointed to by the CRL Distribution Point extension for the reason codes of interest in order to determine revocation status of the public-key certificate. Reliance on a full CRL, for instance, would not be sufficient.

If the public-key certificate contains a critical freshest CRL extension, the relying party cannot use the public-key certificate without first retrieving and checking the freshest CRL.

The reason codes of interest are determined by policy and are generally supplied by the application. It is recommended that these should include all reason codes. This information is required to determine which CRLs are sufficient in terms of reason codes.

Note that policy may also dictate whether or not a relying party is expected to check dCRLs for revocation status, when the **freshestCRL** extension is flagged as non-critical or is absent from the certificate. Though excluded from this step, the processing of these optional dCRLs is described in step 4).

## **E.3** Determine CRLs required

The values of the parameters described in clause E.2 determine the criteria upon which the CRL types required to check revocation status of a given certificate is determined. The determination of CRL types can be done based on the following sets of criteria as described in clauses E.3.1 to E.3.4.

- end-entity certificate with critical CRL DP asserted;
- end-entity certificate with no critical CRL DP asserted;
- CA certificate with critical CRL DP asserted:
- CA certificate with no critical CRL DP asserted.

Handling of the remaining parameters (critical freshest CRL extension and set of reason codes of interest) is done within each of the subclauses.

Note that in each case, more than one CRL type can satisfy the requirements. Where there is a choice of CRL types, the relying party may select any of the appropriate types to use.

### E.3.1 End-entity public-key certificate with critical CRL distribution point extension

If the certificate is an end-entity certificate and **crlDistributionPoints** extension is present in the certificate and flagged critical, the following CRLs shall be obtained:

- A CRL from one of the nominated distribution point CRLs that covers one or more of the reason codes of interest.
- If all the reason codes of interest are not covered by that CRL, revocation status for the remaining reason codes may be satisfied by any combination of the following CRLs:
  - additional distribution point CRLs;
  - additional complete CRLs;
  - additional complete EPRLs.

If the freshest CRL extension is also present in the certificate and is flagged critical, one or more CRLs shall also be obtained from one or more of the nominated distribution points in that extension, ensuring that the freshest revocation information for all reason codes of interest is checked.

# E.3.2 End-entity public-key certificate with no critical CRL distribution point extension

If the certificate is an end-entity certificate and the **crlDistributionPoints** extension is absent from the certificate or is present and not flagged critical, the revocation status for the reason codes of interest may be satisfied by any combination of the following CRLs:

- distribution point CRLs (if present);
- complete CRLs;
- complete EPRLs.

If the freshest CRL extension is present in the certificate and is flagged critical, one or more CRLs shall also be obtained from one or more of the nominated distribution points in that extension, ensuring that the freshest revocation information for all reason codes of interest is checked.

#### E.3.3 CA with critical CRL DP

If the certificate is a CA and the **cRLDistributionPoints** extension is present in the certificate and is flagged critical, the following CRLs/CARLs shall be obtained:

- a) A CRL or CARL from one of the nominated distribution points that covers one or more of the reason codes of interest.
- b) If all the reason codes of interest are not covered by that CRL/CARL, the revocation status for the remaining reason codes may be satisfied by any combination of the following CRLs/CARLs:

- additional distribution point CRLs/CARLs;
- additional complete CRLs;
- additional complete CARLs.

If the freshest CRL extension is also present in the certificate and is flagged critical, one or more CRLs/CARLs shall also be obtained from one or more of the nominated distribution points in that extension, ensuring that the freshest revocation information for all reason codes of interest is checked.

#### E.3.4 CA with no critical CRL DP

If the certificate is a CA certificate and the **crlistributionPoints** extension is absent from the certificate or is present and not flagged critical, the revocation status for the reason codes of interest may be satisfied by any combination of the following CRLs:

- distribution point CRLs/CARLs (if present);
- complete CRLs;
- complete CARLs.

If the freshest CRL extension is also present in the certificate and is flagged critical, one or more CRLs/CARLs shall also be obtained from one or more of the nominated distribution points in that extension, ensuring that the freshest revocation information for all reason codes of interest is checked.

#### E.4 Obtain CRLs

If the relying party is retrieving appropriate CRLs from the Directory, these CRLs are obtained from the CRL DP or certificate issuer directory entry by retrieving the appropriate attributes, i.e., one or more of the following attributes:

- certificateRevocationList;
- authorityRevocationList;
- deltaRevocationList.

## E.5 Process CRLs

After considering the parameters discussed in clause E.2, identifying appropriate CRL types as described in clause E.3 and retrieving an appropriate set of CRLs as described in clause E.4, a relying party is ready to process the CRLs. The set of CRLs will contain at least one base CRL and may also contain one or more dCRLs. For each CRL being processed, the relying party shall ensure that the CRL is accurate with respect to its scope. The relying party has already determined that the CRL is appropriate for the scope of the certificate of interest, through the process of clauses E.2 and E.3. In addition, validity checks shall be conducted on the CRLs and they shall be checked to determine whether or not the certificate has been revoked. These checks are described in clauses E.5.1 to E.5.4.

#### E.5.1 Validate base CRL scope

As described in clause E.3, there can be more than one type of CRL that can be used as the base CRL for checking the revocation status of a certificate. Depending on the policy of issuing authority with respect to CRL issuance, the relying party may have one or more of the following base CRL types available to them.

- complete CRL for all entities;
- complete EPRL;
- complete CARL;
- distribution point based CRL/EPRL/CARL.

Clauses E.5.1.1 to E.5.1.4 provide the set of conditions that shall be true in order for a relying party to use a CRL of each type as the base CRL for certificate revocation status checking for reason codes of interest.

Indirect base CRLs are addressed within each of the subclauses.

### E.5.1.1 Complete CRL

In order to determine that a CRL is a complete CRL for end-entity public-key cerificates and CA certificates for which the CRL issuer is responsible, for all reason codes of interest, the following shall be true:

- the delta CRL indicator extension shall be absent; and
- the IDP extension may be present; and

- either the IDP extension shall not contain a distribution point component or one of the names in the distribution point component shall match the issuer component in the CRL; and
- the IDP extension shall either not contain any of the following components or if it contains any of the following components, none of the components present shall be set to TRUE: containsUserPublicKeyCerts, containsCACerts, containsUserAttributeCerts, containsAACerts, and/or containsSOAPublicKeyCerts; and
- if the reasonCodes component is present in the IDP extension, the reasons code component shall include all the reasons of interest to the application; and
- the IDP extension may or may not contain the indirectCRL component (hence, this component need not be checked).

# E.5.1.2 Complete EPRL

In order to determine that a CRL is a complete EPRL for reason codes of interest, all of the following shall be true:

- the delta CRL indicator extension shall be absent;
- the IDP extension shall be present;
- either the IDP extension shall not contain a distribution point component or one of the names in the distribution point component shall match the issuer component in the CRL;
- the IDP extension shall contain a containsUserPublicKeyCerts component, which shall be set to TRUE;
- if the **reasonCodes** component is present in the IDP extension, the reasons code component shall include all the reasons of interest to the application; and
- the IDP extension may or may not contain the indirectCRL component (hence, this component need not be checked).

This CRL may be only used if the relying party has determined the subject certificate to be an end-entity certificate. Thus, if the subject certificate contains the basicConstraints extension, its value shall be cA=FALSE.

## E.5.1.3 Complete CARL

In order to determine that a CRL is a complete CARL for reason codes of interest, all of the following conditions shall be true:

- the delta CRL indicator extension shall be absent;
- the issuing point distribution shall be present;
- either the IDP extension shall not contain a distribution point component or one of the names in the distribution point component shall match the issuer component in the CRL;
- the IDP shall contain the containsCACerts component, which shall be set to TRUE;
- if the reasonCodes component is present in the IDP extension, the reasons code component shall include all the reasons of interest to the application; and
- the IDP may or may not contain the indirectCRL component (hence, this component need not be checked).

This CARL may be only used if the subject certificate is a CA certificate. Thus, the subject certificate shall contain the basicConstraints extension with cA set to TRUE.

## E.5.1.4 Distribution point based CRL/EPRL/CARL

In order to determine that a CRL is one of the CRLs indicated by a CRL distribution point extension or the freshest CRL extension in the certificate, all of the following conditions shall be true.

- Either the distribution point component in the CRL's IDP extension shall be absent (only when not looking for a critical CRL DP), or one of the names in the distribution point component in the CRL distribution point extension or the freshest CRL extension of the certificate shall match one of the names in the distribution point component in the IDP extension of the CRL. Alternatively, one of the names in the crliscuer component of the certificate's CRL DP or the freshest CRL extension can match one of the names in the DP of the IDP.
- The IDP extension shall either not contain any of the following components, or if it contains any of the following components, none of the components present shall be set to TRUE: containsUserPublicKeyCerts, containsCACerts, containsUserAttributeCerts,

containsAACerts, and/or containsSOAPublicKeyCerts, or the component appropriate for the certificate type shall be set to TRUE (See Table E.1 for component type for each certificate type).

- If the reasons code component is present in the CRL distribution point extension or the freshest CRL extension of the certificate, this component shall be either absent from the IDP extension of the CRL or contain at least one of the reason codes asserted in the CRL distribution point extension of the certificate.
- If the cRLIssuer component is absent from the CRL distribution point extension of the certificate, the CRL shall be signed by the same CA that signed the certificate; and
- if the cRLIssuer component is present in the relative extension (CRL distribution point or freshest CRL extension) of the certificate, the CRL shall be signed by the CRL issuer identified in the CRL distribution point extension or the freshest CRL extension of the certificate and the CRL shall contain the indirectCRL component in the IDP extension.

NOTE – When testing the **reasons** and **cRLIssuer** component for presence, the test succeeds only if the field is present in the same DistributionPoint value of the CRL DP or the freshest CRL extension for which there is a name match in the distribution point field of the IDP extension in the corresponding CRL.

Certificate type	Issuing distribution point extension
End Entity (public key)	containsUserPublicKeyCerts
CA	containsCACerts
End Entity (attribute)	containsUserAttributeCerts
AA	containsAACerts
SOA	containsSOAPublicKeyCerts

Table E.1 – Certificate type and issuing distribution point extension

## E.5.2 Validate delta CRL scope

The relying party may also be checking dCRLs, either because they are required to do so through a critical **freshestCRL** extension in the certificate or CRL, or because the policy under which the relying party is operating requires dCRL checking.

A relying party can always be sure that it has the appropriate CRL information for a certificate if all of the following conditions are met:

- the base CRL the relying party is using is appropriate for the certificate (in terms of the scope);
- the delta CRL the relying party is using is appropriate for the certificate (in terms of the scope); and
- the base CRL was issued at the time or later than the base CRL referenced by the dCRL.

In order to determine that the dCRL is appropriate for the certificate, all of the following conditions shall be true.

- The delta CRL indicator extension shall be present.
- The dCRL shall be issued after the base CRL. One way to ensure this is to check that the CRL number in the crlNumber extension of the dCRL is greater than the CRL number in the crlNumber extension of the base CRL the relying party is using and the crlStreamIdentifier extensions in the base and the dCRL match. This approach may require additional logic to account for number wrapping. Another way is to compare the thisUpdate components in the base and dCRLs that the relying party has.
- The base CRL the relying party is using shall be the one the dCRL is issued for or a later one. One way to ensure this is to check that the CRL number in the deltaCRLIndicator extension of the dCRL is less than or equal to the CRL number in the crlNumber extension of the base CRL the relying party is using and the cRLStreamIdentifier extensions in the base and the dCRL match. This approach may require additional logic to account for number wrapping. Another way is to compare the thisUpdate components of the base CRL the relying party has and the base CRL pointed to by the dCRL. Yet another way is to compare the thisUpdate component in the base CRL the relying party has and the baseUpdateTime extension in the dCRL the relying party has.

NOTE – A relying party can always construct a base CRL by applying a dCRL to a base CRL, as long as the above two rules are satisfied using the crlNumber and cRLStreamIdentifier checks. In this case, the new base CRL's crlNumber extension and thisUpdate component are those of the dCRL. The relying party does not know the nextUpdate fcomponent of the new base CRL and does not need to know for the purpose of associating it with another dCRL.

 If the dCRL contains an IDP extension, then the scope of the IDP shall be consistent with the certificate as described in clause E.5.1.4; and

- If the dCRL does not contain any of the following extensions: **streamIdentifier** and **issuingDistributionPoint**, it shall be used only in conjunction with a full and complete base CRL.

#### E.5.3 Validity and currency checks on the base CRL

In order to verify that a base CRL is accurate and has not been modified since its issuance, all of the following conditions shall be satisfied:

- The relying party shall be able to obtain the public key or, in the case of multiple cryptosystem public-key certificates, the alternative public key of the issuer identified in the CRL using authenticated means; and
- the signature on the base CRL shall be verified using this authenticated public key or, in the case of multicryptosystem certificates, the alternative signature on the base CRL shall be verified using this authenticated alternative public key; and
- if the nextUpdate component is present, the current time should be prior to the nextUpdate component;
   and
- the issuer name in the CRL shall match the issuer name in the certificate that is being checked for revocation, unless the CRL is retrieved from the CRL DP in the certificate and the CRL DP extension contains the CRL issuer component. In this case, one of the names in the CRL issuer component in the CRL DP extension shall match the issuer name in the CRL.

# E.5.4 Validity and checks on the delta CRL

In order to verify that a dCRL is accurate and has not been modified since its issuance, all of the following conditions shall be satisfied:

- The relying party shall be able to obtain the public key of the issuer identified in the CRL using authenticated means; and
- the signature on the dCRL shall be verified using this authenticated public key; and
- if the nextUpdate component is present, the current time should be prior to the nextUpdate component;
   and
- the issuer name in the dCRL shall match the issuer name in the certificate which is being checked for revocation, unless the delta CRL is retrieved from the CRL DP in the certificate and the CRL DP extension contains the CRL issuer component. In this case, one of the names in the CRL issuer component in the CRL DP extension shall match the issuer name in the CRL.

#### Annex F

# **Examples of delta CRL issuance**

(This annex does not form an integral part of this Recommendation | International Standard.)

There are two models for issuing CRLs involving the use of dCRLs for a given set of certificates.

In the first model, each dCRL references the most recent CRL that is complete for the given scope. Several dCRLs may be issued for that same scope before a new CRL that is complete for that scope is issued. The new CRL that is complete for that scope is used as the foundation for the next sequence of dCRLs and is the CRL that is referenced in the relevant extension in the dCRL. When the new CRL that is complete for the scope is issued, a final dCRL for the previous CRL that is complete for the scope is also issued.

The second model, while very similar, differs in that the CRL referenced by a dCRL is not necessarily the one that is complete for a given scope (i.e., the referenced CRL may only have been issued as a dCRL). If the referenced CRL is one that is complete for the given scope, it may not necessarily be the most recent one that is complete for that scope.

A certificate-using system that is processing a dCRL shall also have a CRL that is complete for the given scope and that is at least as current as the CRL referenced in the dCRL. This CRL that is complete for the given scope may be one that was issued as such by the responsible authority or it may be one constructed locally by the certificate-using system. Note that in some situations there may be duplicate information in the dCRL and a CRL that is complete for the given scope if, for example, the certificate-using system has a CRL that was issued after the one referenced in the dCRL.

Table F.1 illustrates three examples of the use of dCRLs. Example 1 is the traditional scheme described as the first model above. Examples 2 and 3 are variants of the second model described above.

In example 2, the authority issues CRLs, that are complete for the given scope, every second day and the dCRLs reference the second to last complete for scope CRL. This scheme may be useful in environments where there is a need to reduce the number of users accessing a repository at the same time to retrieve a CRL that is complete for a given scope. In example 2, users that have the most recent CRL that is complete for the scope, as well as users who have the second most recent complete for scope CRL can use the same dCRL. Both sets of users have complete revocation information about the certificates for that given scope at the time of issuance of the dCRL being used.

In example 3, CRLs that are complete for the given scope are issued once a week as in example 1, but every dCRL references a base of revocation information seven days prior to that dCRL.

An example of the use of indirect CRLs is not provided here, but is a superset of those examples.

These are examples only and other variants are also possible, depending on local policy. Some factors which might be considered when establishing that policy include: number of users and frequency accessing CRLs, replication of CRLs, load balancing for directory systems holding CRLs, performance, latency requirements, etc.

Example 1 – Delta references most Example 2 – Delta references second most Example 3 – Delta references recent CRL that is complete Day recent CRL that is complete 7-day-old revocation for given scope for given scope information CRL complete for CRL complete for CRL complete for Delta CRL Delta CRL Delta CRL given scope given scope given scope thisUpdate=day 8 thisUpdate=day 8 thisUpdate=day 8 thisUpdate=day 8 thisUpdate=day 8 thisUpdate=day 8 nextUpdate=day 15 nextUpdate=day 9 nextUpdate=day 10 nextUpdate=day 9 nextUpdate=day 15 nextUpdate=day 9 crlNumber=8 crlNumber=8 crlNumber=8 crlNumber=8 cRLNumber=8 cRLNumber=8 BaseCRLNumber=1 BaseCRLNumber=6 BaseCRLNumber= 1 9 thisUpdate=day 9 thisUpdate=day 9 not issued not issued thisUpdate=day 9 not issued nextUpdate=day 10 nextUpdate=day 10 nextUpdate=day 10 crlNumber=9 crlNumber=9 cRLNumber=9 BaseCRLNumber=8 BaseCRLNumber=6 BaseCRLNumber= 2 10 not issued thisUpdate=day 10 thisUpdate=day 10 thisUpdate=day 10 not issued thisUpdate=day 10 nextUpdate=day 11 nextUpdate=day 12 nextUpdate=day 11 nextUpdate=day 11 crlNumber=10 crlNumber=10 cRLNumber=10 BaseCRLNumber= 3 BaseCRLNumber=8 BaseCRLNumber=8

Table F.1 – Examples of the use of dCRLs

Table F.1 (concluded)

Day	recent CRL t	ta references most hat is complete en scope	recent CRL	references second most that is complete ven scope	7-day-old	Delta references revocation mation
	CRL complete for given scope	Delta CRL	CRL complete for given scope	Delta CRL	CRL complete for given scope	Delta CRL
11-14	Patterns continue as for previous days					
15	thisUpdate=day 15 nextUpdate=day 22 crlNumber=15	thisUpdate=day 15 nextUpdate=day 16 crlNumber=15 BaseCRLNumber=8	not issued	thisUpdate=day 15 nextUpdate=day 16 crlNumber=15 BaseCRLNumber=12	thisUpdate=day 15 nextUpdate=day 22 cRLNumber=15	thisUpdate=day 15 nextUpdate=day 16 cRLNumber=15 BaseCRLNumber= 8
16	not issued	thisUpdate=day 16 nextUpdate=day 17 crlNumber=16 BaseCRLNumber=15	thisUpdate=day 16 nextUpdate=day 18 crlNumber=16	thisUpdate=day 16 nextUpdate=day 17 crlNumber=16 BaseCRLNumber=14	not issued	thisUpdate=day 16 nextUpdate=day 17 cRLNumber=16 BaseCRLNumber= 9

#### Annex G

# Privilege policy and privilege attribute definition examples

(This annex does not form an integral part of this Recommendation | International Standard.)

#### G.1 Introduction

Privilege policy defines for privilege management, precisely when a privilege verifier should conclude that a presented set of privileges is sufficient in order that it may grant access (to the requested object, resource, application, etc.) to the privilege asserter. Formal specification of privilege policy can aid a privilege verifier with the automated assessment of a privilege asserter's privileges against the sensitivity of the requested resource, since it includes the rules for determining the pass/fail of a privilege asserter's request, given their privilege and the sensitivity of the resource.

Because there are requirements to ensure the integrity of the privilege policy being used in those determinations, an identifier of the privilege policy, in the form of an object identifier, and a HASH of the entire privilege policy can be carried in signed objects, stored in directory entries, etc. However, no specific syntax used to define an instance of privilege policy is standardized in this Specification.

## **G.2** Sample syntaxes

Privilege policy may be defined using any syntax, including plain text. In order to assist those defining privilege policies in understanding various options for the definitions, two sample syntaxes, which could be used for this purpose, are provided in this annex. It needs to be stressed that these are examples only and the implementation of privilege management through the use of attribute certificates or the **subjectDirectoryAttributes** extension of public-key certificates are NOT required to support these or any other specific syntaxes.

#### **G.2.1** First example

The following ASN.1 syntax is one example of a comprehensive and flexible tool for the definition of privilege policy.

```
PrivilegePolicySyntax ::= SEQUENCE {
                Version.
  version
 ppe
                PrivPolicyExpression }
PrivPolicyExpression ::= CHOICE {
  ppPredicate
                 [0]
                     PrivPolicyPredicate,
                 [1] SET SIZE (2..MAX) OF PrivPolicyExpression,
  and
                 [2] SET SIZE (2..MAX) OF PrivPolicyExpression,
  or
                 [3] PrivPolicyExpression,
  orderedPPE
                 [4] SEQUENCE OF PrivPolicyExpression }
  -- Note: "sequence" defines the temporal order in which the
  -- privilege shall be examined
PrivPolicyPredicate ::= CHOICE {
  present
                    [0] PrivilegeIdentifier,
                    \begin{tabular}{ll} [1] & Privilege Comparison, -- single/set-valued priv. \end{tabular}
  equality
  greaterOrEqual
                    [2]
                         PrivilegeComparison, -- single-valued priv.
  lessOrEqual
                    [3] PrivilegeComparison, -- single-valued priv.
                    [4] PrivilegeComparison, -- single-valued priv.
subordinate
substrings
                    [5] SEQUENCE {
                                     -- single-valued priv.
                           PrivilegeType,
    type
                      [0]
    initial
                           PrivilegeValue OPTIONAL,
                      [1] SEQUENCE OF PrivilegeValue,
    any
                      [2] PrivilegeValue OPTIONAL },
    final
                    [6] PrivilegeComparison, -- set-valued priv.
  subsetOf
                    [7] PrivilegeComparison, -- set-valued priv.
  supersetOf
  nonNullSetInter [8] PrivilegeComparison, -- set-valued priv.
                    [9]
                         PrivilegeComparison,
  approxMatch
    - single/set-valued priv. (approximation defined by application)
  extensibleMatch [10] SEQUENCE {
    matchingRule
                           OBJECT IDENTIFIER,
    inputs
                           PrivilegeComparison } }
PrivilegeComparison ::= CHOICE {
              [0] Privilege,
  explicit
```

-- the value(s) of an external privilege identified by -- Privilege.privilegeId is(are) compared with the value(s) -- explicitly provided in Privilege.privilegeValueSet byReference [1] PrivilegeIdPair } -- the value(s) of an external privilege identified by -- PrivilegeIdPair.firstPrivilege is(are) compared with -- the value(s) of a second external privilege identified by -- PrivilegeIdPair.secondPrivilege Privilege ::= SEQUENCE { type PRIVILEGE.&id ({SupportedPrivileges}), SET SIZE (0..MAX) OF PRIVILEGE.&Type ({SupportedPrivileges} {@type}) } values SupportedPrivileges PRIVILEGE ::= { ... } PRIVILEGE ::= ATTRIBUTE -- Privilege is analogous to Attribute PrivilegeIdPair ::= SEQUENCE { PrivilegeIdentifier, firstPrivilege PrivilegeIdentifier } secondPrivilege PrivilegeIdentifier ::= CHOICE { privilegeType [0] PRIVILEGE.&id ({SupportedPrivileges}), xmlTag [1] OCTET STRING. edifactField [2] OCTET STRING } -- PrivilegeIdentifier extends the concept of AttributeType to other -- (e.g., tagged) environments, such as XML and EDIFACT

A concrete example may help to clarify the creation and use of the above PrivilegePolicy construct.

Consider the privilege to approve a salary increase. For simplicity, assume that the policy to be enforced states that only senior managers and above can approve increases, and that an approval can only be given for a position lower than your own (e.g., a Director can approve an increase for a Senior Manager, but not for a Vice-President). For this example, assume that there are six possible ranks ("TechnicalStaff" = 0, "Manager" = 1, "Senior Manager" = 2, "Director" = 3, "Vice-President" = 4, "President" = 5).

Assume, furthermore, that the Attribute Type (the "privilege") identifying rank in an Attribute Certificate is OBJECT ID *OID-C* and that the Attribute Type (the "sensitivity") identifying rank in the database record whose salary field is to be modified is OBJECT ID *OID-D* (these would of course be replaced by real object identifiers in an actual implementation). The following Boolean expression denotes the desired "salary approval" policy (codifying this in a **PrivilegePolicy** expression is a relatively straightforward task):

```
AND ( NOT (lessOrEqual (value corresponding to OID-C, value corresponding to OID-D)) subsetOf (value corresponding to OID-C, { 2, 3, 4, 5 } ))
```

This policy encoding says that the rank of the approver shall be greater than (expressed as "NOT less-than-or-equal-to") the rank of the approvee AND that the rank of the approver shall be one of {Senior Manager, ..., President} in order for this Boolean expression to evaluate to TRUE. The first privilege comparison is "by reference", comparing the values corresponding to the Attribute Type "rank" for both entities involved. The second privilege comparison is "explicit"; here the value corresponding to the privilege "rank" for the approver is compared with an explicitly included list of values. The privilege verifier in this situation, therefore, needs a construct codifying this policy along with two Attributes, one associated with the approver and one associated with the approver's Attribute (which would be contained in an Attribute Certificate) may have the value {OID-C 3} and the approvee's Attribute (which may be contained in a database record) may have the value {OID-D 3}. Comparing the AttributeValue corresponding to the approver's Attribute Type (in this example, 3) with the Attribute Value corresponding to the approvee's Attribute Type (in this example, also 3) results in a FALSE for the "NOT lessOrEqual" expression, and so the first Director is denied the ability to approve a salary increase for the second Director. On the other hand, if the approvee's Attribute was {OID-D 1}, the Director would be granted the ability to approve the Manager's increase.

Version ::= INTEGER { v1(0) }

It is not difficult to conceive of useful additions to the above expression. For example, a third component of the 'and' could be added saying that the environment variable "currentTime", read from the local clock and then encoded as an attribute of type OBJECT ID *OID-E*, shall be within a particular span specified explicitly in the expression as an attribute of type OBJECT ID *OID-F*. Thus, for example, salary updates may be permitted only if the above conditions are satisfied and the request takes place during business hours.

### **G.2.2** Second example

A security policy in its simplest form is a set of criteria for the provision of security services. With regard to access control, security policy is a subset of a higher system-level security policy that defines the means for enforcing access control policies between initiators and targets. The access control mechanisms need to permit communication where a specific policy permits; deny communication where a specific policy does not explicitly permit.

A security policy is the basis for the decisions made by the access control mechanisms. Domain-specific security policy information is conveyed via the Security Policy Information File (SPIF).

The SPIF is a signed object to protect it from unauthorized changes. The SPIF contains information used to interpret the access control parameters contained in the security label and the clearance attribute. The security policy identifier that appears in the clearance attribute needs to be associated with a specific implementation syntax and semantics as defined by the security policy. This implementation syntax associated with a specific security policy is maintained in a SPIF.

The SPIF conveys equivalencies between authorizations and sensitivities across security policy domains as determined by security policies, provides a printable representation of security labels, and maps displayable strings to security levels and categories for presentation to end users when selecting a data object's security attributes. Equivalency mappings are expressed so that a label generated under one security policy domain may be correctly interpreted by an application operating in another security policy domain. The SPIF also maps the clearance attribute to the message security label fields and the presentation labels that should be displayed to the user. This mapping, if successful, verifies that the intended recipient has the proper authorizations to accept the data object.

A SPIF contains a sequence of the following:

- versionInformation indicates the version of the ASN.1 syntax.
- updateInformation indicates the version of the syntax and semantics of the SPIF specification.
- securityPolicyIdData identifies the security policy to which the SPIF applies.
- privilegeId indicates the OID that identifies the syntax that is included in the clearance attribute security category.
- **rbacId** object identifier which identifies the syntax of the security category that is used in conjunction with the SPIF.
- securityClassifications maps the classification of the security label to a classification in the clearance attribute, and also provides equivalency mappings.
- securityCategoryTagSets maps the security categories of the security label to the security categories in the clearance attribute, and also provides equivalency mappings.
- equivalentPolicies consolidates all equivalent policies in the SPIF.
- defaultSecurityPolicyIdData identifies the security policy which will apply if data is received without a security label.
- extensions provides a mechanism to include additional capabilities as future requirements are identified.

The Security Policy Information File is defined in the following syntax:

SecurityPolicyInformationFile ::= SIGNED {SPIF}

```
SPIF ::= SEQUENCE
 versionInformation
                                    VersionInformationData DEFAULT v1,
                                     UpdateInformationData,
 updateInformation
 securityPolicyIdData
                                     ObjectIdData,
                                    OBJECT IDENTIFIER,
 privilegeId
                                    OBJECT IDENTIFIER,
 rbacId
 securityClassifications
                                [0] SEQUENCE OF SecurityClassification OPTIONAL,
                                [1] SEQUENCE OF SecurityCategory OPTIONAL,
 securityCategories
                                [2] SEQUENCE OF EquivalentPolicy OPTIONAL,
 equivalentPolicies
 defaultSecurityPolicyIdData
                                [3]
                                    ObjectIdData OPTIONAL,
                                [4] Extensions OPTIONAL }
  extensions
```

```
VersionInformationData ::= INTEGER { v1(0) }
UpdateInformationData ::= SEQUENCE {
  sPIFVersionNumber
                                INTEGER,
 creationDate
                                GeneralizedTime,
  originatorDistinguishedName
                                Name,
 keyIdentifier
                                OCTET STRING OPTIONAL }
ObjectIdData ::= SEQUENCE {
                 OBJECT IDENTIFIER,
  objectId
  objectIdName
                 UnboundDirectoryString }
SecurityClassification ::= SEQUENCE {
  labelAndCertValue
                                  INTEGER.
  classificationName
                                  DirectoryString {ubClassificationNameLength},
  equivalentClassifications [0] SEQUENCE OF EquivalentClassification OPTIONAL,
 hierarchyValue
                                  INTEGER,
                             [1] SEQUENCE OF MarkingData OPTIONAL,
 markingData
                            [2] SEQUENCE OF OptionalCategoryGroup OPTIONAL,
 requiredCategory
  obsolete
                                  BOOLEAN DEFAULT FALSE }
EquivalentClassification ::= SEQUENCE {
                     OBJECT IDENTIFIER,
  securityPolicyId
  labelAndCertValue
                      INTEGER,
..applied
                      INTEGER {
                        encrypt (0),
                        decrypt (1),
                        bot.h
                                 (2) } }
MarkingData ::= SEQUENCE {
 markingPhrase DirectoryString {ubMarkingPhraseLength} OPTIONAL,
..markingCodes
                 SEQUENCE OF MarkingCode OPTIONAL }
MarkingCode ::= INTEGER {
 pageTop
                      (1),
 pageBottom
                      (2),
                      (3),
 pageTopBottom
  documentEnd
                      (4),
  noNameDisplay
                      (5),
  noMarkingDisplay
                      (6),
 unused
                      (7),
  documentStart
                      (8),
  suppressClassName
                      (9)}
OptionalCategoryGroup ::= SEQUENCE {
 operation INTEGER {
    onlyOne
                 (1),
    oneOrMore (2),
                  (3) },
    all
  categoryGroup SEQUENCE OF OptionalCategoryData }
OptionalCategoryData ::= SEQUENCE {
     optCatDataId OC-DATA.&id({CatData}),
     categorydata
                   OC-DATA.&Type({CatData}{@optCatDataId }) }
OC-DATA ::= TYPE-IDENTIFIER
CatData OC-DATA ::= { ... }
EquivalentPolicy ::= SEQUENCE {
  securityPolicyId
                       OBJECT IDENTIFIER,
  securityPolicyName
                      UnboundedDirectoryString OPTIONAL }
Extensions ::= SEQUENCE OF Extension
Extension ::= SEQUENCE {
 extensionId EXTENSION.&objId ({ExtensionSet}),
critical BOOLEAN DEFAULT FALSE,
 extensionValue OCTET STRING }
```

Note that the SPIF example is an evolving syntax and the full definition and description of each element can be found in Rec. ITU-T X.841 | ISO/IEC 15816.

# **G.3** Privilege attribute example

The following example of an attribute to convey a particular privilege is provided purely as an illustration only. The actual specification of this syntax and associated attribute is contained in Rec. ITU-T X.501 | ISO/IEC 9594-2 clause 19.5. This particular attribute conveys clearance that can be associated with a named entity.

A clearance attribute associates a clearance with a named entity.

```
clearance ATTRIBUTE ::= {
 WITH SYNTAX Clearance
              id-at-clearance }
Clearance ::= SEQUENCE {
 policyId OBJECT IDENTIFIER,
 classList
                   ClassList DEFAULT {unclassified},
 securityCategories SET SIZE (1..MAX) OF SecurityCategory OPTIONAL}
ClassList ::= BIT STRING {
 unmarked
               (0),
 unclassified (1),
 restricted
                (2),
 confidential (3),
 secret
                (4),
 topSecret
                (5) }
```

The individual components are described with the actual specification of this privilege in the referenced document.

#### Annex H

# An introduction to public key cryptography<sup>2)</sup>

(This annex does not form an integral part of this Recommendation | International Standard.)

In conventional cryptographic systems, the key used to encipher information by the originator of a secret message is the same as that used to decipher the message by the legitimate recipient.

In public key cryptosystems (PKCS), however, keys come in pairs, one key of which is used for enciphering and the other for deciphering. Each key pair is associated with a particular user X. One of the keys, known as the public key (Xp) is publicly known, and can be used by any user to encipher data. Only X, who possesses the complementary private key (Xs) may decipher the data. (This is represented notationally by D = Xs[Xp[D]].) It is computationally unfeasible to derive the private key from knowledge of the public key. Any user can thus communicate a piece of information which only X can find out, by enciphering it under Xp. By extension, two users can communicate in secret, by using each other's public key to encipher the data, as shown in Figure H.1.

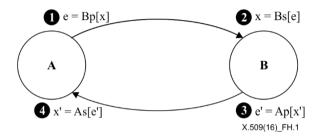


Figure H.1 – Use of a PKCS to exchange secret information

User A has public key Ap and private key As, and user B has another set of keys, Bp and Bs. A and B both know the public keys of each other, but are unaware of the private key of the other party. A and B may therefore exchange secret information with one another using the following steps (illustrated in Figure H.1).

1) A wishes to send some secret information x to B. A therefore enciphers x under B's enciphering key and sends the enciphered information e to B. This is represented by:

$$e = Bp[x]$$

2) B may now decipher this encipherment e to obtain the information x by using the secret decipherment key Bs. Note that B is the only possessor of Bs, and because this key may never be disclosed or sent, it is impossible for any other party to obtain the information x. The possession of Bs determines the identity of B. The decipherment operation is represented by:

$$x = Bs[e]$$
, or  $x = Bs[Bp[x]]$ 

3) B may now similarly send some secret information, x', to A, under A's enciphering key, Ap:

$$e' = Ap[x']$$

4) A obtains x' by deciphering e':

$$x' = As[e']$$
, or  $x' = As[Ap[x']]$ 

By the above means, A and B have exchanged secret information x and x'. This information may not be obtained by anyone other than A and B, providing that their private keys are not revealed.

Such an exchange can, as well as transferring secret information between the parties, serve to verify their identities. Specifically, A and B are identified by their possession of the secret deciphering keys, As and Bs respectively. A may determine if B is in possession of the secret deciphering key, Bs, by having returned part of his information x in B's

<sup>2)</sup> For further information, see Diffie and Hellman (1976) in the bibliography.

message x'. This indicates to A that communication is taking place with the possessor of Bs. B may similarly test the identity of A.

It is a property of some PKCS that the steps of decipherment and encipherment can be reversed, as in D = Xp[Xs[D]]. This allows a piece of information which could only have been originated by X, to be readable by any user (who has possession of Xp). This can, therefore, be used in the certifying of the source of information, and is the basis for digital signatures. Only PKCS which have this (permutability) property are suitable for use in this authentication framework. One such algorithm is described in Annex E.

#### Annex I

## **Examples of use of certification path constraints**

(This annex does not form an integral part of this Recommendation | International Standard.)

## I.1 Example 1: Use of basic constraints

Suppose the Widget Corporation wants to cross-certify the central CA of the Acme Corporate Group, but only wants the Widget community to use end-entity public-key certificates issued by that CA, not public-key certificates issued by other CAs certified by that CA.

The Widget Corporation could satisfy this requirement by issuing a public-key certificate for Acme's central CA, including the following value in the Basic Constraints extension:

```
{ cA TRUE, pathLenConstraint 0 }
```

## I.2 Example 2: Use of policy mapping and policy constraints

Suppose the following cross-certification scenario is required between the Canadian and U.S. governments:

- a Canadian government CA wishes to certify use of U.S. government signatures with respect to a Canadian policy called Can/US-Trade;
- b) the U.S. government has a policy called US/Can-Trade, which the Canadian government is prepared to consider equivalent to its Can/US-Trade policy;
- c) the Canadian government wants to apply safeguards that require all U.S. certificates to explicitly state support for the policy and which inhibit mapping to other policies within the U.S. domain.

A Canadian government CA could issue a certificate for a U.S. government CA with the following extension values:

Value of Certificate Policies extension:

## I.3 Use of name constraints extension

## I.3.1 Examples of public-key certificate format with name constraints extension

CAs can impose various restrictions on the subject names (in the **subject** component or **subjectAltName** extension) of subsequent public-key certificates in the certification path, by including the name constraints extension in CA certificates they issue. This clause describes examples of CA certificates including the name constraints extension, along with an indication of the requirements for subsequent public-key certificates to be acceptable in a related certification path.

To simplify these examples, only the directory name form is used in the name constraints extension.

## I.3.1.1 Examples of permitted subtrees

(1-1) If the CA certificate contains the following name constraints extension, for all subsequent public-key certificates in the certification path, each subject name (in the subject component or subjectAltName extension) in sistinguished name form, if it exists, shall be equal to or subordinate to the Acme Inc. in U.S. (i.e., {C=US, O=Acme Inc}) for that public-key certificate to be acceptable.

nameConstraints extension		
permittedSubtrees excludedSubtrees		
{{base(directoryName)} {C=US, O=Acme Inc}}}	(void)	

(1-2) If the CA certificate contains the following name constraints extension, for all subsequent public-key certificates in the certification path, each subject name (in the subject component or subjectAltName extension) in distinguished name form, if it exists, shall be equal to or immediately subordinate to the Acme Inc. in U.S. (i.e., {C=US, O=Acme Inc}) for that public-key certificate to be acceptable.

nameConstraints extension		
permittedSubtrees excludedSubtrees		
{{base(directoryName)} {C=US, O=Acme Inc}, maximum 1}}	(void)	

(1-3) If the CA certificate contains the following name constraints extension, for all subsequent public-key certificates in the certification path, each subject name (in the subject component or subjectAltName extension) in distinguished name form, if it exists, shall be subordinate to the Acme Inc. in U.S. (i.e., {C=US, O=Acme Inc}) for that public-key certificate to be acceptable.

nameConstraints extension		
permittedSubtrees excludedSubtrees		
{{base(directoryName)} {C=US, O=Acme Inc}, minimum 1}}	(void)	

(1-4) If the CA certificate contains the following name constraints extension, for all subsequent public-key certificates in the certification path, each subject name (in the subject component or subjectAltName extension) in distinguished name form, if it exists, shall be equal to or subordinate to the Acme Inc. in U.S. (i.e., {C=US, O=Acme Inc}), or equal to or subordinate to the Acme Ltd. in U.K. (i.e., {C=UK, O=Acme Ltd}) for that public-key certificate to be acceptable.

nameConstraints extension		
permittedSubtrees	excludedSubtrees	
{{base(directoryName)} {C=US, O=Acme Inc}}, {base(directoryName)} {C=UK, O=Acme Ltd}}}	(void)	

## I.3.1.2 Examples of excluded subtrees

(2-1) If the CA certificate contains the following name constraints extension, for all subsequent public-key certificates in the certification path, each subject name (in the subject component or subjectAltName extension) in distinguished name form, if it exists, shall not be equal to nor subordinate to the Acme Corp. in Canada. (i.e., {C=CA, O=Acme Corp}) for that public-key certificate to be acceptable.

nameConstraints extension		
permittedSubtrees excludedSubtrees		
(void)	{{base(directoryName)} {C=CA, O=Acme Corp}}}	

(2-2) If the CA certificate contains the following name constraints extension, for all subsequent public-key certificates in the certification path, each subject name (in the subject component or subjectAltName extension) in distinguished name form, if it exists, shall not be subordinate to each immediately subordinate of the Acme Corp. in Canada (i.e., {C=CA, O=Acme Corp}) for that public-key certificate to be acceptable.

nameConstraints extension		
permittedSubtrees	excludedSubtrees	
(void)	{{base(directoryName)} {C=CA, O=Acme Corp}, minimum 2}}	

(2-3) If the CA certificate contains the following name constraints extension, for all subsequent public-key certificates in the certification path, each subject name (in the subject component or subjectAltName extension) in distinguished name form, if it exists, shall not be equal to the Acme Corp. in Canada (i.e., {C=CA, O=Acme Corp}) for that public-key certificate to be acceptable.

nameConstraints extension		
permittedSubtrees excludedSubtrees		
(void)	{{base(directoryName)} {C=CA, O=Acme Corp}, maximum 0}}	

(2-4) If the CA certificate contains the following name constraints extension, for all subsequent public-key certificates in the certification path, each subject name (in the subject component or subjectAltName extension) in distinguished name form, if it exists, shall not be equal to nor subordinate to the Acme Corp. in Canada (i.e., {C=CA, O=Acme Corp}), nor equal to nor subordinate to the Asia Acme in Japan (i.e., {C=JP, O=Asia Acme}) for that public-key certificate to be acceptable.

nameConstraints extension		
permittedSubtrees	excludedSubtrees	
(void)	{{base(directoryName)} {C=CA, O=Acme Corp}}, {base(directoryName)} {C=JP, O=Asia Acme}}}	

### I.3.1.3 Examples of permitted subtrees and excluded subtrees

(3-1) If the CA certificate contains the following name constraints extension, for all subsequent public-key certificates in the certification path, each subject name (in the subject component or subjectAltName extension) in distinguished name form, if it exists, shall be equal to or subordinate to the Acme Inc. in U.S. (i.e., {C=US, O=Acme Inc}) except the R&D organization unit of Acme Inc. and the R&D organization's subordinates for that public-key certificate to be acceptable.

nameConstraints extension		
permittedSubtrees	excludedSubtrees	
{{base(directoryName)} {C=US, O=Acme Inc}}}	{{base(directoryName)} {C=US, O=Acme Inc, OU=R&D}}}	

(3-2) If the CA certificate contains the following name constraints extension, for all subsequent public-key certificates in the certification path, each subject name (in the subject component or subjectAltName extension) in distinguished name form, if it exists, shall be equal to one of immediately subordinates to the Acme Inc. in U.S. (i.e., {C=US, O=Acme Inc}) except the Purchasing organization unit (i.e., {C=US, O=Acme Inc, OU=Purchasing}) for that public-key certificate to be acceptable.

nameConstraints extension	
permittedSubtrees	excludedSubtrees
{{base(directoryName)} {C=US, O=Acme Inc},	{{base(directoryName)} {C=US, O=Acme Inc,
$minimum 1, maximum 1\}$	OU=Purchasing}}}

## I.3.2 Examples of certificate handling with name constraints extension

This clause describes examples of how subject names (in the **subject** component or **subjectAltName** extension) are validated during public-key certificate processing with the path processing state variables, namely *permitted-subtrees* and *excluded-subtrees*.

To simplify these examples, only the distinguished name form and rfc822 name form are used in the name constraints extension.

## I.3.2.1 Name spaces constraints by permitted-subtrees indistinguished name form

In this case, for the public-key certificate to be acceptable, each subject name (in the **subject** component or **subjectAltName** extension) in distinguished name form appearing in the certificate in question shall satisfy the constraint imposed by path processing state variable *permitted-subtrees*.

(1-1) One permitted subtree for distinguished name is present.

Path processing state variables	
permitted-subtrees	excluded-subtrees
{{base(directoryName)} {C=US, O=Acme Inc}}}	NONE

# Acceptable public-key certificate examples

1	subject = {C=US, O=Acme Inc, OU=Purchasing}
2	subject = {}  su
	<pre>subjectAltName(directoryName) = {C=US, O=Acme Inc, OU=Purchasing}</pre>
3	subject = {C=US, O=Acme Inc, OU=Purchasing}
	<pre>subjectAltName (rfc822Name) = manager@purchasing.acme.com</pre>
	<pre>subject = {}</pre>
4	subjectAltName (directoryName) = {C=US, O=Acme Inc, OU=Purchasing}
	<pre>subjectAltName (rfc822Name) = manager@purchasing.acme.com</pre>
5	<pre>subject = {}</pre>
	<pre>subjectAltName (rfc822Name) = manager@purchasing.acme.com</pre>
6	subject = {C=US, O=Acme Inc, OU=Purchasing}
0	<pre>subjectAltName (directoryName) = {C=US, O=Acme Inc, OU=Accounting}</pre>

# Unacceptable public-key certificate examples

1	subject = {C=US, O= <u>Acme Ltd</u> , OU=Purchasing}
2	subject = {C=US, O=Acme Inc, OU=Purchasing}
2	$\textbf{subjectAltName} \ (\textbf{directoryName}) = \{C = US, O = \underline{\textit{Acme Ltd}}, OU = Purchasing\}$
3	subject = {C=US, O=Acme Ltd, OU=Purchasing}
	<pre>subjectAltName (directoryName) = {C=US, O=Acme Inc, OU=Purchasing}</pre>
4	subject = {C=US, O=Acme Ltd, OU=Purchasing}
	$\texttt{subjectAltName}(\texttt{directoryName}) = \{C=US, O=\underline{\textit{Acme Ltd}}, OU=Accounting}\}$

(1-2) Two permitted subtrees for distinguished name are present.

Path processing state variables	
permitted-subtrees	excluded-subtrees
{{base(directoryName)} {C=US, O=Acme Inc}}, {base(directoryName)} {C=US, O=Acme Ltd}}}	NONE

# Acceptable public-key certificate examples

1	subject = {C=US, O=Acme Ltd, OU=Purchasing}
2	<pre>subject = {} subjectAltName(directoryName) = {C=US, O=Acme Ltd, OU=Purchasing}</pre>
3	<pre>subject = {C=US, O=Acme Ltd, OU=Purchasing} subjectAltName(rfc822Name) = manager@purchasing.acme-ltd.com</pre>
4	<pre>subject = {} subjectAltName(directoryName) = {C=US, O=Acme Inc, OU=Purchasing} subjectAltName(directoryName) = {C=US, O=Acme Ltd, OU=Purchasing} subjectAltName(rfc822Name) = manager@purchasing.acme.com</pre>
5	<pre>subject = {C=US, O=Acme Ltd, OU=Purchasing} subjectAltName(directoryName) = {C=US, O=Acme Ltd, OU= Accounting}</pre>
6	<pre>subject = {} subjectAltName(rfc822Name) = manager@purchasing.acme.com</pre>

# Unacceptable public-key certificate examples

1	<pre>subject = {C=US, O=Acme International, OU=Accounting}</pre>
2	subject = {C=US, O=Acme Inc, OU=Purchasing}
2	$\verb subjectAltName(directoryName)  = \{C=US, O=\underline{Acme\ International}, OU=Accounting\} $
3	<pre>subject = {C=US, O=Acme International, OU=Accounting}</pre>
3	<pre>subjectAltName(directoryName) = {C=US, O=Acme Inc, OU=Purchasing}</pre>
4	<pre>subject = {C=US, O=Acme International, OU=Accounting}</pre>
	$\verb subjectAltName(directoryName)  = \{C=US, O=\underline{Acme\ Corp}, OU=Accounting\} $
	<pre>subject = {}</pre>
5	<pre>subjectAltName(directoryName) = {C=US, O=Acme Inc, OU=Purchasing}</pre>
	${\tt subjectAltName}({\tt directoryName}) = \{C=US, O=\underline{Acme\ International}, OU=Accounting\}$
	<pre>subjectAltName(rfc822Name) = manager@purchasing.acme.com</pre>

# I.3.2.2 Name spaces constraints by excluded-subtrees in distinguished name form

In this case, for the certificate to be acceptable, each subject name (in the **subject** component or **subjectAltName** extension) in distinguished name form appearing in the public-key certificate in question shall satisfy the constraint by the path processing state variable *excluded-subtrees*.

(2-1) One excluded subtree for distinguished is present.

Path processing state variables	
permitted-subtrees	excluded-subtrees
NONE	{{base(directoryName)} {C=US, O=Acme Ltd}}}

# Acceptable public-key certificate examples

1	<pre>subject = {C=US, O=Acme Inc, OU=Purchasing}</pre>
2	<pre>subject = {} subjectAltName(directoryName) = {C=US, O=Acme Inc, OU=Purchasing}</pre>
3	<pre>subject = {C=US, O=Acme Inc, OU=Purchasing} subjectAltName(rfc822Name) = manager@purchasing.acme.com</pre>
4	<pre>subject = {} subjectAltName(directoryName) = {C=US, O=Acme Inc, OU=Purchasing} subjectAltName(rfc822Name) = manager@purchasing.acme.com</pre>
5	<pre>subject = {C=US, O=Acme Inc, OU=Purchasing} subjectAltName(directoryName) = {C=US, O=Acme Inc, OU=Accounting}</pre>
6	<pre>subject = {} subjectAltName(rfc822Name) = manager@purchasing.acme.com</pre>

## Unacceptable public-key certificate examples

1	<pre>subject = {C=US, O=Acme Ltd, OU=Purchasing}</pre>
2	<pre>subject = {C=US, O=Acme Inc, OU=Purchasing}</pre>
2	$\texttt{subjectAltName}(\texttt{directoryName}) = \{C=US, O=\underline{\textit{Acme Ltd}}, OU=Accounting}\}$

(2-2) Two excluded subtrees for distinguished name are present.

Path processing state variables	
permitted-subtrees	excluded-subtrees
NONE	{{base(directoryName)} {C=US, O=Acme Inc}}, {base(directoryName)} {C=US, O=Acme Ltd}}}

# Acceptable public-key certificate examples

1	subject = {C=US, O=Acme International, OU=Purchasing}
2	<pre>subject = {}</pre>
	<pre>subjectAltName(directoryName) = {C=US, O=Acme International, OU=Purchasing}</pre>
3	subject = {C=US, O=Acme International, OU=Purchasing}
3	<pre>subjectAltName(rfc822Name) = purchasing@acme-international.com</pre>
	subject = {}
4	<pre>subjectAltName(directoryName) = {C=US, O=Acme International, OU=Purchasing}</pre>
4	<pre>subjectAltName(directoryName) = {C=US, O=Acme N.Y, OU=Purchasing}</pre>
	<pre>subjectAltName(rfc822Name) = purchasing@acme-international.com</pre>
5	<pre>subject = {}</pre>
	subjectAltName(rfc822Name) = purchasing@acme-international.com

# Unacceptable public-key certificate examples

1	subject = {C=US, O=Acme Inc, OU=Purchasing}
2	<pre>subject = {C=US, O=Acme Ltd, OU=Purchasing}</pre>
3	<pre>subject = {C=US, O=Acme Inc, OU=Purchasing}</pre>
	<pre>subjectAltName(directoryName) = {C=US, O=Acme International, OU=Accounting}</pre>
4	<pre>subject = {}</pre>
	$subjectAltName(directoryName) = \{C=US, O=\underline{Acme\ Inc}, OU=Purchasing\}$
	<pre>subjectAltName(directoryName) = {C=US, O=Acme International, OU=Purchasing}</pre>
	subjectAltName(rfc822Name) = purchasing@acme-international.com

# I.3.2.3 Name spaces constraints by permitted-subtrees in multiple name forms

In this case, for the certificate to be acceptable, each subject name (in the **subject** component or **subjectAltName** extension) in distinguished name form or rfc822 name form appearing in the public-key certificate in question shall satisfy the constraint by path processing state variable *permitted-subtrees*.

One permitted subtree for distinguished name and another permitted subtree rfc822Name are present.

Path processir	ng state variables
permitted-subtrees	excluded-subtrees
{{base(directoryName)} {C=US, O=Acme Inc}}, {base(rfc822Name)} {.acme.com}}}	NONE

# Acceptable public-key certificate examples

1	subject = {C=US, O=Acme Inc, OU=Purchasing}
2	subject = {C=US, O=Acme Inc, OU=Purchasing}
	<pre>subjectAltName(rfc822Name) = manager@purchasing.acme.com</pre>
3	subject = {C=US, O=Acme Inc, OU=Purchasing}
	${\tt subjectAltName}({\tt directoryName}) = \{C = US, O = Acme \ Inc, \ OU = Accounting\}$
4	subject = {}
	<pre>subjectAltName(rfc822Name) = manager@purchasing.acme.com</pre>
5	subject = {}
	<pre>subjectAltName(uniformResourceIdentifier) = http://purchasing.www.acme-inc.com</pre>
6	subject = {C=US, O=Acme Inc, OU=Purchasing}
	<pre>subjectAltName(uniformResourceIdentifier) = http://purchasing.www.acme-inc.com</pre>

## Unacceptable public-key certificate examples

1	subject = {C=US, O= <u>Acme Ltd</u> , OU=Purchasing}
2	subject = {C=US, O=Acme Ltd, OU=Purchasing}
	<pre>subjectAltName(rfc822Name) = manager@purchasing.acme.com</pre>
3	subject = {C=US, O=Acme Inc, OU=Purchasing}
	<pre>subjectAltName(rfc822Name) = manager@purchasing.acme-inc.com</pre>
4	subject = {C=US, O=Acme Ltd, OU=Purchasing}
	<pre>subjectAltName(rfc822Name) = manager@purchasing.acme-ltd.com</pre>

## I.3.2.4 Name spaces constraints by excluded-subtrees in multiple name forms

In this case, for the certificate to be acceptable, each subject name (in the **subject** component or **subjectAltName** extension) in distinguished name form or rfc822 name form appearing in the public-key certificate in question shall satisfy the constraint by path processing state variable *excluded-subtrees*.

Path processing state variables	
permitted-subtrees	excluded-subtrees
NONE	{{base(directoryName)} {C=US, O=Acme Inc}}, {base(rfc822Name)} {.acme.com}}}

## Acceptable public-key certificate examples

1	subject = {C=US, O=Acme Ltd, OU=Purchasing}
2	<pre>subject = {} subjectAltName(rfc822Name) = manager@purchasing.acme-ltd.com</pre>
3	<pre>subject = {C=US, O=Acme Ltd, OU=Purchasing} subjectAltName(rfc822Name) = manager@purchasing.acme-ltd.com</pre>
4	<pre>subject = {} subjectAltName(uniformResourceIdentifier) = http://purchasing.www.acme-inc.com</pre>
5	<pre>subject = {C=US, O=Acme Ltd, OU=Purchasing} subjectAltName(uniformResourceIdentifier) = http://purchasing.www.acme-ltd.com</pre>

# Unacceptable public-key certificate examples

1	subject = {C=US, O=Acme Inc, OU=Purchasing}
2	<pre>subject = {} subjectAltName(rfc822Name) = manager@purchasing.acme.com</pre>
3	<pre>subject = {C=US, O=Acme Ltd, OU=Purchasing} subjectAltName(rfc822Name) = manager@purchasing.acme.com</pre>
4	<pre>subject = {C=US, O=Acme Inc, OU=Purchasing} subjectAltName(rfc822Name) = manager@purchasing.acme-inc.com</pre>
5	<pre>subject = {C=US, O=<u>Acme Inc</u>, OU=Purchasing} subjectAltName(rfc822Name) = manager@purchasing.acme.com</pre>
6	<pre>subject = {C=US, O=Acme Ltd, OU=Purchasing} subjectAltName(directoryName) = {C=US, O=Acme Inc, OU=Accounting}</pre>

## I.3.3 Examples where multiple cross-certificates with name constraints extension are needed

In some cases, it may be required that more than one CA certificate be issued from a CA to another CA in order to achieve the desired results. This might be the case if some of the name constraints requirements conflict, or if the disjunctive evaluation of different name forms is required.

### I.3.3.1 Conflicting name space constraints requirements

Assume the Acme Corporation has 20 branches in the U.S.

The Widget Corporation wants to cross-certify the central CA of Acme Corporation, but only wants the Widget community to use Acme certificates for subjects that meet the following criteria:

- Branch1 to Branch19 of Acme Corporation, all sections are acceptable as subjects;
- Branch20 of Acme Corporation, all sections are unacceptable as subjects except for subjects in the purchasing section.

This could be achieved by issuing two certificates as follows: the first certificate would have a **permittedSubtrees** of {base: C=US, O=Acme, OU=branch20}. The second certificate would have a **permittedSubtrees** of {base: C=US, O=Acme, OU=branch20}.

### **I.3.3.2** Disjunctive evaluation of name space constraints

Assume that the CA of organization X issues public-key certificates containing Internet domain names under the subtree x.com, whilst another CA of organization Y issues certificates containing distinguished names under the subtree o=y, c=US. Assume further that the CA of organization A has cross-certified the CAs of both organizations X and Y and that the CA of organization B wishes to cross-certify CA A and, in addition, to trust the public-key certificates that are issued by CAs X and Y. If CA B issues one cross-certificate to CA A containing a name constraints extension, with permitted subtrees of x.com and o=y,c=US (in addition to the name space of CA A), then, if either CA X or CA Y add additional name forms to their certificates that contain either distinguished names or domain names (respectively), then their public-key certificates will no longer be valid for relying parties who have CA B as their trust anchor. One solution to this problem is that CA B should issue two cross-certificates to CA A, one containing a name constraints extension with the permitted subtree of x.com, and the other containing the permitted subtree of o=y,c=US.

#### Annex J

# Guidance on determining for which policies a certification path is valid

(This annex does not form an integral part of this Recommendation | International Standard.)

The purpose of this annex is to provide guidance for PKI-enabled applications with respect to control of the certificate policy-related processing of certification path validation. Control of certificate policy-related processing by the PKI through the contents of certificates is described in the "Certification path processing procedure" clause of this Specification.

This annex addresses the initialization of two of the policy-related inputs in the path processing procedure: *initial-policy-set* and *initial-explicit-policy*. In addition to these, the *initial-policy-mapping-inhibit* and *initial-inhibit-any-policy* inputs to the procedure, which can also be initialized by the user, impact the processing of policy-related information during path processing; however, these are outside the scope of this annex. Setting the *initial-policy-mapping-inhibit* to **TRUE** prevents policy mappings from being used in successful path validations. Setting the *initial-inhibit-any-policy* to **TRUE** prevents the special OID for **anyPolicy**, if present in a certificate, from being an acceptable match for a specific policy OID.

The term "user" in this annex can be used to mean a "human user" or a PKI-enabled "application".

The following scenarios are envisioned:

- 1) The user requires that the certification path be valid for one of the policies of interest to the user.
- 2) The user requires that the certification path be valid for at least a policy, but the user does not care which policy it is. This scenario should (can) be used when the user intends to do additional policy processing using other contextual information and information content, to determine if one of the policies the certification path is valid for is acceptable to the user for the particular transaction.
- 3) The user has no policy-related requirements on the certification path. In other words, the user is willing to accept a certification path that is not valid for any policy, but is otherwise valid.
- 4) The user desires that the certification path be valid for one of the policies of interest to the user, but failing that, the user wants the opportunity to reconsider paths that are not valid for the policies of interest to them. This scenario should (can) be used when the user generally requires the certification path to be valid for a policy acceptable to the user, but based on other contextual information and information content, the user may wish to override policy failure.

The following clauses describe how the user should go about obtaining the desired information from a compliant path relying party.

# J.1 Certification path valid for a user-specified policy required

In this scenario, the user requires that the certification path be valid for one of the policies of interest to the user. In order to obtain the desired information, the user should set the policy processing related certification path validation inputs as follows:

*initial-policy-set* = {set of policies of interest to the user}

initial-explicit-policy = **TRUE** 

If the path validation is successful, the certification path is valid for at least one of the policies of interest to the user. The certification path is valid for the policies listed in the *user-constrained-policy-set* output variable.

Under this scenario, applications should not use a certification path if it is rejected by a path relying party for certificate policy-related failures<sup>3)</sup>.

<sup>3)</sup> A path validation failure is a certificate policy-related failure when failure is caused by the certificate policy-related extension(s) or certificate policy-related state variable(s). The certificate policy-related extensions are: certificatePolicies, policyMappings, policyConstraints, and inhibitAnyPolicy. Certificate policy-related state variables are: authorities-constrained-policy-set, explicit-policy-indicator, policy-mapping-inhibit-indicator, and inhibit-any-policy-indicator.

## J.2 Certification path valid for any policy required

In this scenario, the user requires that the certification path be valid for at least a policy, but the user does not care which policy it is. In order to obtain the desired information, the user should set the policy processing related certification path validation inputs as follows:

 $initial\text{-}policy\text{-}set = \{\texttt{anyPolicy}\}$ 

initial-explicit-policy = **TRUE** 

If the path validation is successful, the certification path is valid for at least a policy. The certification path is valid for the policies listed in the *user-constrained-policy-set* output variable.

Under this scenario, applications should not use a certification path if it is rejected by a path relying party for certificate policy-related failures.

## J.3 Certification path valid regardless of policy

In this scenario, the user has no policy-related requirements on the certification path. In order to obtain the desired information, the user should set the policy processing related certification path validation inputs as follows:

initial-policy-set = {anyPolicy}

initial-explicit-policy = FALSE

If the path validation is successful, the certification path is valid for the policies listed in the *user-constrained-policy-set* output variable.

Under this scenario, applications should not use a certification path if it is rejected by a path relying party for certificate policy-related failures.

It should be noted that in this scenario, the certification path can have policy-related failure. An example is if the infrastructure (i.e., a CA certificate in the certification path) causes the setting of *explicit-policy-indicator*. In this case, if the path is not valid for any policy, i.e., *authorities-constrained-policy-set* is empty, a compliant path relying party will return a failure. Applications should reject the certification path for failure of this type.

## J.4 Certification path valid for a user-specific policy desired, but not required

In this scenario, the user desires that the certification path be valid for one of the policies of interest to the user, but does not want to reject paths that are not valid for any of the policies of interest to the user. In order to obtain the desired information, the user should set the policy processing related certification path validation inputs as follows:

initial-policy-set = { set of policies of interest to the user}

initial-explicit-policy = FALSE

If the path validation is successful, the certification path is valid for the policies listed in the *user-constrained-policy-set* output variable. The *user-constrained-policy-set* is a subset of the *initial-policy-set*. Please note that *user-constrained-policy-set* could be **NULL** in this case when *explicit-policy-indicator* is not set. The application should examine the returned *user-constrained-policy-set* to determine if the path is acceptable to the user.

Applications should reject the certification path for policy-related failure caused by the infrastructure in this scenario, (i.e., when the *authorities-constrained-policy-set* is empty and the *explicit-policy-indicator* is set).

It should be noted that in this scenario, the certification path can have policy-related failure. An example is if the infrastructure (i.e., a CA certificate in the certification path) causes the setting of *explicit-policy-indicator*. In this case, if the path is not valid for any policy, i.e., *authorities-constrained-policy-set* is empty, a compliant path relying party will return a failure. Applications should reject the certification path for failure of this type.

Another example is the combination of the user input and infrastructure causes policy-related failure. This occurs when a CA certificate in the certification path causes the setting of *explicit-policy-indicator*, *authorities-constrained-policy-set* is not empty, and *user-constrained-policy-set* is empty. A compliant path relying party will return a failure. Under these conditions, if the only reason for the path relying party returning a failure is that the *user-constrained-policy-set* is empty, applications may choose to override that failure and accept the certification path. Authority imposed constraints are still respected, by virtue of the *authorities-constrained-policy-set* not being empty. Acceptance of this path by an application is equivalent to the application re-submitting the path to the relying party with initial-policy-set equal to <code>anyPolicy</code> initial-explicit-policy equal to <code>FALSE</code>, and examining the returned user-constrained-policy-set to determine if the path is acceptable.

#### Annex K

#### Key usage certificate extension issues

(This annex does not form an integral part of this Recommendation | International Standard.)

Combining the contentCommitment bit in the keyUsage certificate extension with other keyUsage bits may have security implications depending on the security environment in which the public-key certificate is to be used. If the subject's environment can be fully controlled and trusted, then there are no specific security implications. For example, in cases where the subject is fully confident about exactly which data is signed or cases where the subject is fully confident about the security characteristics of the authentication protocol being used. If the subject's environment is not fully controlled or not fully trusted, then unintentional signing of commitments is possible. Examples include the use of badly formed authentication exchanges and the use of a rogue software component. If untrusted environments are used by a subject, these security implications can be limited through use of the following measures:

- to not combine the contentCommitment key usage setting in public-key certificates with any other key usage setting and to use the corresponding private key only with this certificate;
- to limit the use of private keys associated with public-key certificates that have the contentCommitment key usage bit set, to environments which are considered adequately controlled and trustworthy.

#### Annex L

## **Deprecated extensions**

(This annex does not form an integral part of this Recommendation | International Standard.)

This Annex includes extensions that have been deprecated.

#### L.1 CRL scope extension

The scope of a CRL is indicated within that CRL using the following CRL extension. In order to prevent a CRL substitution attack against an relying party application that does not support the scope extension, the scope extension, if present, shall be flagged as critical.

This extension may be used to provide scope statements of various CRL types including:

- simple CRLs that provide revocation information about public-key certificates issued by a single authority;
- indirect CRLs that provide revocation information about public-key certificates issued by multiple authorities;
- delta -CRLs that update previously issued revocation information;
- indirect delta- CRLs that provide revocation information that updates multiple base CRLs issued by a single authority or by multiple authorities.

```
crlScope EXTENSION ::= {
  SYNTAX
                 CRLScopeSyntax
  IDENTIFIED BY id-ce-cRLScope }
CRLScopeSyntax ::= SEQUENCE SIZE (1..MAX) OF PerAuthorityScope
PerAuthorityScope ::= SEQUENCE {
  authorityName
                       [0] GeneralName OPTIONAL,
  distributionPoint
                       [1] DistributionPointName OPTIONAL,
 onlyContains [2] OnlyCertificateTypes OPTIONAL, onlySomeReasons [4] ReasonFlags OPTIONAL, serialNumberRange [5] NumberRange OPTIONAL,
  serialNumberRange
  subjectKeyIdRange [6] NumberRange OPTIONAL,
  nameSubtrees
                        [7] GeneralNames OPTIONAL,
 baseRevocationInfo [9] BaseRevocationInfo OPTIONAL,
OnlyCertificateTypes ::= BIT STRING {
  user
           (0),
  authority (1),
  attribute (2)}
NumberRange ::= SEQUENCE {
  startingNumber [0] INTEGER OPTIONAL,
  endingNumber [1] INTEGER OPTIONAL,
  modulus
                        INTEGER OPTIONAL.
  ... }
BaseRevocationInfo ::= SEQUENCE {
  cRLStreamIdentifier [0] CRLStreamIdentifier OPTIONAL,
  cRLNumber
                        [1] CRLNumber,
                       [2] GeneralizedTime,
  baseThisUpdate
```

If the CRL is an indirect CRL that provides revocation status information for multiple authorities, the extension will include multiple PerAuthorityScope constructs, one or more for each of the authorities for which revocation information is included. Each instance of PerAuthorityScope that relates to an authority other than that issuing this CRL shall contain the authorityName component. If the CRL is a dCRL that provides delta revocation status information for multiple base CRLs issued by a single authority, the extension will include multiple PerAuthorityScope constructs, one for each of the base CRLs for which this dCRL provides updates. Even though there would be multiple instances of the PerAuthorityScope construct, the value of the authorityName component, if present, would be the same for all instances.

If the CRL is an indirect dCRL that provides delta revocation status information for multiple base CRLs issued by multiple authorities, the extension will include multiple PerAuthorityScope constructs, one for each of the base CRLs for which this dCRL provides updates. Each instance of PerAuthorityScope that relates to an authority other than that issuing this indirect dCRL shall include the authorityName component.

For each instance of **PerAuthorityScope** present in the extension, the component fields are used as follows. Note that in the case of indirect CRLs and indirect dCRLs, each instance of **PerAuthorityScope** may contain different combinations of these fields and different values.

The authorityName component field, if present, identifies the authority that issued the certificates for which revocation information is provided. If authorityName is omitted, it defaults to the CRL issuer name.

The distributionPoint component field, if present, is used as described in the issuingDistributionPoint extension.

The **onlyContains** component field, if present, indicates the type(s) of certificates for which the CRL contains revocation status information. If this field is absent, the CRL contains information about all certificate types.

The onlySomeReasons component field, if present, is used as described in the issuingDistributionPoint extension.

The **serialNumberRange** component element, if present, is used as follows. When a modulus value is present, the serial number is reduced modulo the given value before checking for presence in the range. Then, a certificate with a (reduced) serial number is considered to be within the scope of the CRL if it is:

- equal to or greater than startingNumber, and less than endingNumber, where both are present; or
- equal to or greater than startingNumber, when endingNumber is not present; or
- less than endingNumber when startingNumber is not present.

The subjectKeyIdRange component element, if present, is interpreted in the same way as the serialNumberRange, except that the number used is the value in the certificate's subjectKeyIdentifier extension. The DER encoding of the BIT STRING (omitting the tag, length and unused bits octet) is to be regarded as the value of the DER encoding of an INTEGER. If bit 0 of the BIT STRING is set, then an additional zero octet should be prepended to ensure the resulting encoding represents a positive INTEGER. e.g.:

03 02 01 f 7 (represents bits 0-6 set)

maps to

02 02 00 f 7 (i.e., decimal 247)

The nameSubtrees component field, if present, uses the same conventions for name forms as specified in the nameConstraints extension.

The baseRevocationInfo component field, if present, indicates that the CRL is a dCRL with respect to the certificates covered by that PerAuthorityScope construct. Use of the crlScope extension to identify a CRL as a dCRL differs from use of the deltaCRLIdentifier extension in the following way. In the crlScope case, the information in the baseRevocationInfo component indicates the point in time from which the CRL containing this extension provides updates. Although this is done by referencing a CRL, the referenced CRL may or may not be one that is complete for the applicable scope, whereas the deltaCRLIdentifier extension references an issued CRL that is complete for the applicable scope. However, the updated information provided in a dCRL containing the crlScope extension are updates to the revocation information that is complete for the applicable scope regardless of whether or not the CRL referenced in baseRevocationInfo was actually issued as one that is complete for that same scope. This mechanism provides more flexibility than the deltaCRLIndicator extension since users can be constructing full CRLs locally and be constructing based on time rather than issuance of base CRLs that are complete for the applicable scope. In both cases, a dCRL always provides updates to revocation status for certificates within a given scope since a specific point in time. However, in the deltaCRLIndicator case, that point in time shall be one for which a CRL that is complete for that scope was issued and referenced. In the crlScope case, that point in time may be one for which the referenced CRL that was issued may or may not be one that is complete for that scope.

Depending on the policy of the responsible authority, several dCRLs may be published before a new base CRL is published. dCRLs containing the crlscope extension to reference their building point need not necessarily reference the crlnumber of the most recently issued base CRL in the BaseRevocationInfo field. However, the crlnumber referenced in the BaseRevocationInfo field of a dCRL shall be less than or equal to the crlnumber of the most recently issued CRL that is complete for the applicable scope.

Note that the <code>issuingDistributionPoint</code> extension and <code>crlScope</code> extension can conflict with each other and are not intended to be used together. However, if the CRL contains both an <code>issuingDistributionPoint</code> extension and a <code>crlScope</code> extension, then a public-key certificate falls within the scope of the CRL if and only if it meets the criteria of both extensions. If the CRL contains an <code>AAissuingDistributionPoint</code> extension, but does not contain an <code>issuingDistributionPoint</code> or <code>crlScope</code> extension, then the scope does not include public-key certificates. If the CRL does not contain an <code>issuingDistributionPoint</code>, <code>AAissuingDistributionPoint</code>, or <code>crlScope</code> extension, then the scope is the entire scope of the authority, and the CRL may be used for any certificate from that authority. Similarly, the <code>AAissuingDistributionPoint</code> extension and <code>crlScope</code> extension can conflict with each other and are not intended to be used together. However, if the CRL 45tmv contains both an <code>AAissuingDistributionPoint</code> extension and a <code>crlScope</code> extension, then an attribute certificate falls within the scope of the CRL if and only if it meets the criteria of both extensions. If the CRL contains an <code>issuingDistributionPoint</code> extension, but does not contain an <code>AAissuingDistributionPoint</code> or <code>crlScope</code> extension, then the scope does not include attribute certificates. If the CRL does not contain an <code>issuingDistributionPoint</code>, <code>AAissuingDistributionPoint</code>, or <code>crlScope</code> extension, then the scope is the entire scope of the authority, and the CRL may be used for any certificate from that authority. (mixed public-key and attribute)

When a relying party uses a CRL that contains a **crlScope** extension to check the status of a certificate, it should check that the certificate and reason codes of interest fall within the scope of the CRL as defined by the **crlScope** extension, as follows:

- a) The relying party shall check that the certificate falls within the scope indicated by the intersection of the serialNumberRange, subjectKeyIdRange, and nameSubtrees scopes, and is consistent with distributionPoint, and onlyContains if present, for the relevant PerAuthorityScope construct.
- b) If the CRL contains an onlySomeReasons component in the crlScope extension, then the relying party shall check that the reason codes covered by this CRL are adequate for the purposes of the application. If not, additional CRLs may be required. Note that if the CRL contains both a crlScope extension and an issuingDistributionPoint extension, and both contain an onlySomeReasons component, then only those reason codes included in the onlySomeReasons components of both extensions are covered by this CRL.

#### Annex M

## **Directory concepts**

(This annex does not form an integral part of this Recommendation | International Standard.)

#### M.1 Scope

This Specification makes use of several directory concepts that are defined in other part of the of the ITU-T X.500 series of Recommendations | ISO/IEC 9594 (all parts). As this Specification should as far as possible be self-contained minimizing references to other parts of the Directory Specifications, a short introduction to directory concepts in provided in this annex.

#### M.2 The directory attribute concept

Rec. ITU-T X.501 | ISO/IEC 9594-2 provides the formal specification for directory attributes. Figure M.1 is a simplified representation of the specification sufficient within PKI/PMI.

NOTE – The formal attribute specification has an optional feature, the concept of context to tag the attribute values with additional information. That reflects an unnecessary complication not needed here.

An attribute as illustrated in Figure M.1 consists of an indication of the type of attribute and then one or more values of that type.

The attribute type is indicated by an object identifier, while the values have a syntax determined by the attribute type.

Attributes of certain attribute types may have only a single value.

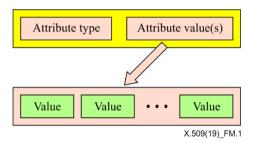


Figure M.1 – Directory attribute concept

#### M.3 Basic directory concepts

Objects to be represented in a directory typically have a hierarchical relationship, e.g., country, town, street, house number and person. Directory objects can represent almost anything. They can be physical objects or an abstract objects, like passwords. Objects in a directory are represented by directory entries, where the entries have the same hierarchical relationships as the objects themselves.

Information about an object is stored as attributes in its corresponding entry. Figure M.2 is a simple example of a hierarchical structure of entries representing information about objects. The set of entries within a directory form a tree. This tree is referred to as the directory information tree (DIT).

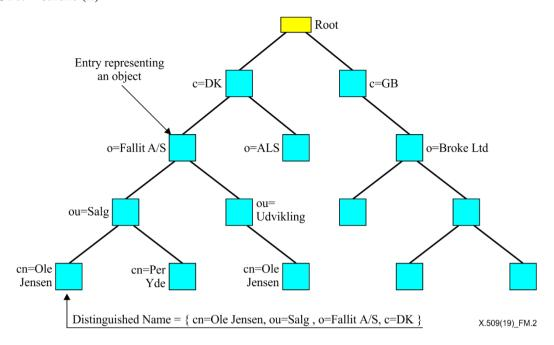


Figure M.2 – Simple directory structure example

Names of entries reflecting this hierarchy are called distinguished names and are further discussed in clause M.5.

The concept of DIT is also used outside a strict directory context, e.g., for definition of subtrees and for distinguished names used for naming in general.

#### M.4 Subtrees

A subtree is a part of a DIT that has its root, also called the base, somewhere within the DIT. The subtree then consists of the base plus all distinguished names subordinate to the base. This concept is used to identify a group of entities that might have the same characteristics or interests. In a PKI context the concept is used to restrict the name used in public-key certificates.

#### M.5 Directory distinguished names

An object and its corresponding entry has a (directory) distinguished name that identifies its position within the DIT as described above. Such a distinguished name consists of sequence name components called relative distinguished names (RDNs).

The distinguished name of the root of the DIT is an empty sequence. Distinguished names just below the root consist of a single RDN. At the next level, the distinguished names consist of two RDNs, etc.

A distinguished name is supposed to be globally unique and unambiguous.

NOTE 1 – It cannot be assumed, that there is a naming authority that can assure such uniqueness.

NOTE 2 – In a directory context distinguished names are associated with directory entries holding information about the represented entities.

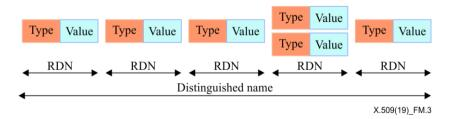


Figure M.3 – Structure of distinguished name

Figure M.3 illustrates the structure of a distinguished name. Each RDN is constructed from one or more attributes by combining the attribute type with an appropriate attribute value. A complication was added by allowing a set of attribute types and values to make up a single RDN. That capability should not be used in a PKI context.

In several situation two presented distinguished names have to be checked for equality. The matching rule for distinguished names is given in Rec. ITU-T X.501 | ISO/IEC 9594-2. It is a little complicated:

- a) The number of RDNs shall be the same for the two distinguished names.
- b) Corresponding RDNs have the same number of attribute type and value pairs;
- c) Corresponding attribute values have to match for equality according to the equality matching rules for the individual attribute types.

It is clear that the size of a distinguished name and the processing for equality matching can be greatly reduced by having very short distinguished names consisting as an example of a single RDN.

## M.6 Directory schema

To ensure consistency in a directory, the structure of directory information is specified by a directory schema.

Objects having common characteristics form an object class. An object class is identified by an object identifier and as part of its definition, it is specified what type of information shall and which information may be included in an entry for an object of this object class.

Information about an object is modelled as attributes. Attributes with common characteristics form an attribute type. Examples of attribute types are country name, given name, organization name, etc. An attribute type is identified by an object identifier. The specification of an attribute type includes the syntax for a value of that attribute type. Some attribute types allow multiple values to be included in an attribute of that type, while other types only allow a single value.

This Specification defines in clauses 13 and 19 schema elements for storing PKI and PMI related information in a directory.

#### Annex N

## Considerations on strong authentication

(This annex does not form an integral part of this Recommendation | International Standard.)

#### N.1 Introduction

Strong authentication makes use of PKI as specified by this Specification, which provides the basic approach to authentication. However, many authentication procedures employing this approach are possible. In general, it is the business of a specific application to determine the appropriate procedures, so as to meet the security policy of the application. This annex describes five particular authentication procedures that may be found useful across a range of applications (see ISO/IEC 9798-3 for more information on entity authentication mechanisms using PKI techniques).

NOTE – This Specification does not specify the procedures in the detail required for implementation. However, additional standards could be envisaged that would do so, either in an application-specific or in a general-purpose way.

The five procedures involve different numbers of entities and exchanges of authentication information, and consequently provide different types of assurance to their participants. Specifically:

- a) One-way authentication, described in clause N.2, involves a single transfer of information from one user (A) intended for another (B), and establishes the following:
  - the identity of A, and that the authentication token actually was generated by A;
  - the identity of B, and that the authentication token actually was intended to be sent to B;
  - the origin, integrity and timeliness (the property of not having been sent two or more times) of the authentication token being transferred.

The latter properties can also be established for arbitrary additional data accompanying the transfer.

- b) Two-way authentication, described in clause N.3, involves, in addition, a reply from B to A. It establishes, in addition, the following:
  - that the authentication token generated in the reply actually was generated by B and was intended to be sent to A;
  - the origin, integrity and timeliness of the authentication token sent in the reply;
  - (optionally) the mutual confidentiality of part of the tokens.
- c) Three-way authentication, described in clause N.4, involves, in addition, a further transfer from A to B. It establishes the same properties as the two-way authentication, but does so without the need for association timestamp checking.
- d) five-way authentication initiated by A, described in clause N.5, involves five transfers of information among the trust broker, A and B. It establishes the following without the need for association timestamp checking:
  - the identity of A, and the authentication token originating from A addressing B;
  - the identity of B, and the authentication token originating from B addressing A;
  - the identity of the trust broker, and that the authentication tokens originating from the trust broker addressing A and B, respectively;
  - the origin, integrity and timeliness of the authentication tokens being transferred.
- e) five-way authentication initiated by B, described in clause N.6, also involves five transfers of information among the trust broker, A and B. It establishes the same properties without the need for association timestamp checking as the five-way authentication initiated by A, but initiates the authentication procedure by B.

In each case of a), b) and c), where strong authentication is to take place, A shall obtain the public key of B, and the return certification path from B to A, prior to any exchange of information. In cases d) and e), A and B shall possess a reliable copy of the public key of the trust broker. A's public-key certificate PKC-A and B's public-key certificate PKC-B will be contained in the information exchange.

The checking of timestamps as mentioned in clauses N.2 to N.6 only applies when either synchronized clocks are used in a local environment or if clocks are logically synchronized by bilateral agreements. In any case, it is recommended that Coordinated Universal Time be used. In five-way authentication procedures, timeliness is controlled by generating and checking a random number (see Annex B of ISO/IEC 9798-1).

For each of the first three authentication procedures described below, it is assumed that party A has checked the validity of all of the certificates in the certification path. In five-way authentication procedures, there is no such assumption and the trust broker acts on behalf of the relying party in validating certificates and certificate chains.

Note - Some relying parties may not have enough resources to check the validity of a public-key certificate, or evaluate the certificate policy or the trust broker policy in a certain security domain. Then, in order to decrease the implementation complexity of the end entities, the trust broker may be deployed to provide a central validation service of public-key certificates for relying parties in both open and closed public-key infrastructures.

## N.2 One-way authentication

The following steps are involved, as depicted in Figure N.1:

- 1) A generates r<sup>A</sup>, a non-repeating number, which is used to detect replay attacks and to prevent forgery.
- 2) A sends the following message to B:

$$BA, A\{t^A, r^A, B\}$$

where t<sup>A</sup> is a timestamp. t<sup>A</sup> consists of one or two dates: the generation time of the token (which is optional) and the expiry date. Alternatively, if data origin authentication of "sgnData" is to be provided by the digital signature:

In cases where information is to be conveyed which will subsequently be used as a private key (this information is referred to as "encData"):

The use of "encData" as a private key implies that it shall be chosen carefully, e.g., to be a strong key for whatever cryptosystem is used as indicated in the "sgnData" field of the token.

- 3) B carries out the following actions:
  - a) obtains Ap from BA, checking that A's public-key certificate has not expired;
  - b) verifies the digital signature, and thus the integrity of the signed information;
  - c) checks that B itself is the intended recipient;
  - d) checks that the timestamp is "current";
  - e) optionally, checks that r<sup>A</sup> has not been replayed. This could, for example, be achieved by having r<sup>A</sup> include a sequential part that is checked by a local implementation for its value uniqueness.

 $r^A$  is valid until the expiry date indicated by  $t^A$ .  $r^A$  is always accompanied by a sequential part, which indicates that A shall not repeat the token during the timerange  $t^A$  and therefore that checking of the value of  $r^A$  itself is not required.

In any case, it is reasonable for party B to store the sequential part together with timestamp  $t^A$  in the clear and together with the hashed part of the token during timerange  $t^A$ .

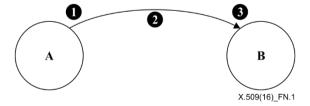


Figure N.1 – One-way authentication

#### N.3 Two-way authentication

The following steps are involved, as depicted in Figure N.2:

- 1) as for clause N.2;
- 2) as for clause N.2;
- 3) as for clause N.2;

- 4) B generates r<sup>B</sup>, a non-repeating number, used for similar purpose(s) to r<sup>A</sup>;
- 5) B sends the following authentication token to A:

$$B\{t^B, r^B, A, r^A\}$$

where t<sup>B</sup> is a timestamp defined in the same way as t<sup>A</sup>.

Alternatively, if data origin authentication of "sgnData" is to be provided by the digital signature:

$$B\{t^B, r^B, A, r^A, sgnData\}$$

In cases where information is to be conveyed which will subsequently be used as a private key (this information is referred to as "encData"):

The use of "encData" as a private key implies that it shall be chosen carefully, e.g., to be a strong key for whatever cryptosystem is used as indicated in the "sgnData" field of the token.

- 6) A carries out the following actions:
  - a) verifies the signature, and thus the integrity of the signed information;
  - b) checks that A is the intended recipient;
  - c) checks that the timestamp t<sup>B</sup> is "current";
  - d) optionally, checks that r<sup>B</sup> has not been replayed [see clause N.2, step 3), d)].

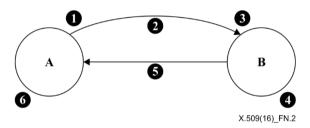


Figure N.2 - Two-way authentication

## N.4 Three-way authentication

The following steps are involved, as depicted in Figure N.3:

- 1) as for clause N.3;
- 2) as for clause N.3, timestamp t<sup>A</sup> may be zero;
- 3) as for clause N.3, except that the timestamp need not be checked;
- 4) as for clause N.3;
- 5) as for clause N.3, timestamp t<sup>B</sup> may be zero;
- 6) as for clause N.3, except that the timestamp need not be checked;
- 7) A checks that the received r<sup>A</sup> is identical to the r<sup>A</sup> which was sent;
- 8) A sends the following authentication token to B:

$$A\{r^B,B\}$$

- 9) B carries out the following actions:
  - a) checks the signature and thus, the integrity of the signed information;
  - b) checks that the received r<sup>B</sup> is identical to the r<sup>B</sup> which was sent by B.

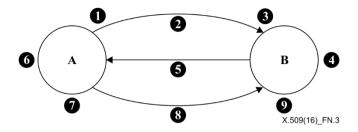


Figure N.3 – Three-way authentication

## N.5 Five-way authentication (initiated by A)

The following steps are involved, as depicted in Figure N.4:

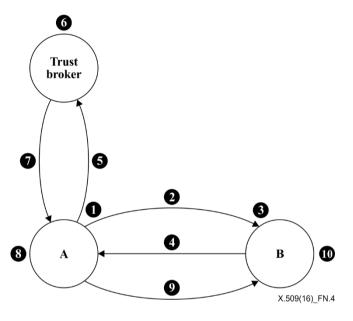


Figure N.4 - Five-way authentication (initiated by A)

- 1) A generates r<sup>A</sup>, a non-repeating random number, which is used to detect replay attacks and to prevent forgery.
- 2) A sends the following message to B:

$$A\{ r^A, PKC-A \}$$

- 3) B generates r<sup>B</sup>, a non-repeating random number, used for similar purpose(s) to r<sup>A</sup>.
- 4) B sends the following authentication token to A:

Where, "sgnData1" is to be provided by the digital signature of B for data origin authentication and the data shall contain rA, rB, PKC-A and PKC-B.

5) A sends the following authentication token to the trust broker:

- 6) the trust broker carries out the following actions:
  - a) checks the validity of PKC-A and PKC-B.
  - b) optionally, checks the CRL extensions.
  - c) optionally, checks the applicability of certificate policy.
- 7) the trust broker sends the following authentication token to A:

Where, "sgnData2" is to be provided by the digital signature of the trust broker for data origin authentication and the data shall contain rA, rB, ResA and ResB. Moreover, "ResA" and "ResB" are (PKC-A, Status) and

(PKC-B, Status), respectively. According to the result of the certificate validation checked by the trust broker, the "Status" shall be set to True or False or Error.

- 8) A carries out the following actions:
  - a) Verify the authentication token from the trust broker by checking the signature of "sgnData2" contained in the token and checking that the r<sup>A</sup>, r<sup>B</sup>, PKC-A and PKC-B contained in "sgnData2" are equal to the r<sup>A</sup>, r<sup>B</sup>, PKC-A and PKC-B sent to the trust broker in Step 5).
  - b) Obtain the public-key certificate validation result of B from ResB.
  - Obtain Bp from PKC-B in Step 2), verify the authentication token received in Step 4) by checking the signature of "sgnData1" contained in the token and checking that the random number r<sup>A</sup>, sent to B in Step 2), is the same as the random number r<sup>A</sup> contained in Step 4).
- 9) A sends the following authentication token to B:

Where, "sgnData3" is to be provided by the digital signature of A for data origin authentication and the data shall contain rB, rA, PKC-B and PKC-A.

- 10) B carries out the following actions:
  - a) Verify the authentication token from the trust broker by checking the signature of "sgnData2" contained in the token and checking that the r<sup>A</sup>, r<sup>B</sup>, PKC-A and PKC-B contained in "sgnData2" are equal to the r<sup>A</sup>, r<sup>B</sup>, PKC-A and PKC-B in Step 2) and Step 4), respectively.
  - b) Obtain the certificate validation result of A from ResA.
  - c) Obtain Ap from PKC-A in Step 2), verify the authentication token by checking the signature of "sgnData3" in the token and checking that the random number r<sup>B</sup> contained in "sgnData3" is equal to the random number r<sup>B</sup> sent to A in Step 4).

In addition, addition texts such as the certificate path, special information for the transaction can be included into the exchange message and the digital signature.

#### N.6 Five-way authentication (initiated by B)

The following steps are involved, as depicted in Figure N.5.

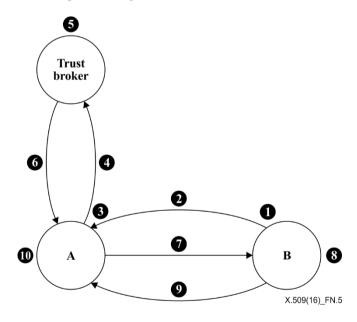


Figure N.5 – Five-way authentication (initiated by B)

- 1) as for step 3) in N.5.
- 2) B sends the following message to A:

- 3) as for step 1) in N.5.
- 4) as for step 5) in N.5.

- 5) as for step 6) in N.5.
- 6) as for step 7) in N.5.
- 7) as for step 9) in N.5, PKC-A shall also be included.
- 8) B carries out the following actions:
  - a) Verify the authentication token from the trust broker by checking the signature of "sgnData2" contained in the token and checking that the r<sup>A</sup>, r<sup>B</sup>, PKC-A and PKC-B contained in "sgnData2" are equal to the r<sup>A</sup>, r<sup>B</sup>, PKC-A and PKC-B in Step 2) and Step 7), respectively.
  - b) Obtain the certificate validation result of A from ResA.
  - c) Obtain Ap from PKC-A in step 7), verify the authentication token by checking the signature of "sgnData3" in the token and checking that the random number r<sup>B</sup> contained in "sgnData3" is equal to the random number r<sup>B</sup> sent to A in step 2).
- 9) as for step 4) in N.5, except that PKC-B shall not included.
- 10) A carries out the following actions:
  - a) Verify the authentication token from the trust broker by checking the signature of "sgnData2" contained in the token and checking that the r<sup>A</sup>, r<sup>B</sup>, PKC-A and PKC-B contained in "sgnData2" are equal to the r<sup>A</sup>, r<sup>B</sup>, PKC-A and PKC-B sent to the trust broker in step 2).
  - b) Obtain the certificate validation result of B from ResB.
  - c) Obtain Bp from PKC-B in Step 2), verify the authentication token received in step 9) by checking the signature of "sgnData1" contained in the token and checking that the random number r<sup>A</sup>, sent to B in step 7), is the same as the random number r<sup>A</sup> contained in step 9).

In addition, addition texts such as the certificate path, special information for the transaction can be included into the exchange message and the digital signature.

## Annex O

## Alphabetical list of information item definitions

(This annex does not form an integral part of this Recommendation | International Standard.)

This annex provides an alphabetical index to the definitions of certificate and CRL formats, certificate extensions, object classes, name forms, attribute types and matching rules defined in this Specification.

Item	Clause
Basic data types	
Attribute certificate format	14.1
Authorization and validation list format	11.3
Certificate revocation list format	7.10
Public-key certificate format	7.2
Certificate, CRL & CRL entry extensions	
AA issuing distribution point extension	17.2.2.2
Acceptable certificate policies extension	17.5.2.3
Acceptable privilege policies extension	17.1.2.4
Allowed attribute assignments extension	17.6.2.1
Alternative signature algorithm extension	9.8.3
Alternative signature value extension	9.8.4
Attribute descriptor extension	17.3.2.2.2
Attribute mappings extension	17.6.2.2
Authority attribute identifier extension	17.5.2.4.1
Authority key identifier extension	9.2.2.1
Authorization and validation extension	9.2.2.8
Base update time extension	9.6.2.5 and 17.2.2.4
Basic attribute constraints extension	17.5.2.1.1
Basic constraints extension	9.4.2.1
Certificate issuer extension	9.6.2.3 and 17.2.2.3
Certificate policies extension	9.2.2.6
CRL distribution points extension	9.6.2.1 and 17.2.2.1
CRL number extension	9.5.2.1 and 17.2.2.8
CRL scope extension	Annex L
CRL stream identifier extension	9.5.2.3 and 17.2.2.10
Delegated name constraints extension	17.5.2.2.1
Delta CRL indicator extension	96.2.4 and 17.2.2.4
Delta information extension	9.5.2.5 and 17.2.2.12
Expired certificates on CRL extension	9.5.2.8 and 17.2.2.13
Extended key usage extension	9.2.2.4
Freshest CRL extension	9.6.2.6 and 17.2.2.6
Group attribute certificate extension	17.1.2.6
Holder name constraints extension	17.6.2.3
Hold instruction code extension	9.5.3.2 and 17.2.3.2
Indirect issuer extension	17.5.2.5
Inhibit any policy extension	9.4.2.4
Invalidity date extension	9.5.3.3
Issued on behalf of extension	17.5.2.6
Issuer alternative name extension	9.3.2.2
Issuing distribution point extension	9.6.2.2
Key usage extension	9.2.2.3

Item	Clause
Name constraints extension	9.4.2.2
No assertion extension	17.5.2.7
No revocation information available extension	17.2.2.7
Ordered list extension	9.5.2.4 and 17.2.2.11
Policy constraints extension	9.4.2.3
Policy mappings extension	9.2.2.7
Private key usage period extension	9.2.2.5
Reason code extension	9.5.3.1 and 17.2.3.1
Revoked group of certificates extension	9.5.2.7 and 17.2.2.15
Role specification certificate identifier extension	17.4.2.1.1
Single use extension	17.1.2.5
SOA identifier extension	17.3.2.1.1
Status referral extension	9.5.2.2 and 17.2.2.9
Subject alternative name extension	9.3.2.1
Subject alternative public key information extension	9.8.2
Subject key identifier extension	9.2.2.2
Subject directory attributes extension	9.3.2.3
Targeting information extension	17.1.2.2
Time specification extension	17.1.2.1.1
To be revoked extension	9.5.2.6 and 17.2.2.14
User notice extension	17.1.2.3
Object classes and name forms	17.1.2.5
Attribute certificate CRL distribution point object class	19.1.4
Certificate policy and CPS object class	13.1.5
CRL distribution points object class and name form	13.1.3
Delta CRL object class	13.1.4
PKI CA object class	13.1.2
PKI certification path object class	13.1.6
PKI user object class	13.1.1
PMI AA object class	19.1.2
PMI delegation path	19.1.5
PMI SOA object class	19.1.3
PMI user object class	19.1.1
Privilege policy object class	19.1.1
Protected privilege policy object class	
	19.1.7
Directory attributes  AA certificate attribute	10.2.2
	19.2.2
AA certificate revocation list attribute	19.2.6
Attribute certificate attribute	19.2.1
Attribute certificate revocation list attribute	19.2.4
Attribute descriptor certificate attribute	19.2.3
CA certificate attribute	13.2.2
CA revocation list attribute	13.2.6
Certification practice statement attribute	13.2.9
Certificate policy attribute	13.2.10
Cross-certificate pair attribute	13.2.3
Delegation path attribute	19.2.7
Delta revocation list attribute	13.2.7
End-entity attribute certificate revocation list attribute	19.2.5
End-entity public-key certificate revocation list attribute	13.2.5

Item	Clause
Permission attribute	16.8.1
PKI path attribute	13.2.11
Privilege policy attribute	19.2.8
Protected privilege policy attribute	19.2.9
Public-key certificate revocation list attribute	13.2.4
Role attribute	16.5.1
Supported algorithms attribute	13.2.8
Supported public-key algorithms attribute type	13.2.1
User certificate attribute	13.2.1
XML privilege information attribute	16.7
XML Protected privilege policy attribute	19.2.10
Matching rules	
AA identifier match	17.5.2.4.2
Acceptable certificate policies match	17.5.2.3.2
Algorithm identifier match	13.3.7
Attribute certificate exact match	19.3.1
Attribute certificate match	19.3.2
Attribute descriptor match	17.3.2.2.2
Basic attribute constraints match	17.5.2.1.2
Certificate exact match	13.3.1
Certificate list exact match	13.3.5
Certificate list match	13.3.6
Certificate match	13.3.2
Certificate pair exact match	13.3.3
Certificate pair match	13.3.4
Delegated name constraints match	17.5.2.2.2
Delegation path match	19.3.4
Dual string match	16.8.2
Enhanced certificate match	13.3.10
Extension presence match	19.3.5
Holder issuer match	19.3.3
PKI Path match	13.3.9
Policy match	13.3.8
Role specification certificate ID match	17.4.2.1.2
SOA identifier match	17.3.2.1.2
Time specification match	17.1.2.1.2
PKI directory syntax definitions	17.1.2.1.2
X.509 Algorithm Identifier syntax	13.4.11
X.509 Algorithm Identifier Syntax  X.509 Certificate Assertion	13.4.6
X.509 Certificate Assertion  X.509 Certificate Exact Assertion	13.4.5
	13.4.10
X.509 Certificate List Assertion syntax X.509 Certificate List Exact Assertion syntax	
•	13.4.9
X.509 Certificate List syntax	13.4.2
X.509 Certificate Pair Assertion	13.4.8
X.509 Certificate Pair Exact Assertion	13.4.7
X.509 Certificate Pair syntax	13.4.3
X.509 Certificate syntax	13.4.1
X.509 Supported Algorithm	13.4.4

## Annex P

## Amendments and corrigenda

(This annex does not form an integral part of this Recommendation | International Standard.)

This edition of this Specification includes the following amendments that were balloted and approved by ISO/IEC:

Amendment 1 on General updates.

This edition of this Specification includes the following technical corrigenda correcting the defects documented in Defect Reports against the eight edition of this Specification:

- Technical Corrigendum 1 (covering Defect Reports 426, 427, 428, 429 and 430);

## **Bibliography**

- Recommendation CCITT X.509 (1988) | ISO/IEC 9594-8:1990, The Directory Authentication Framework.
- Recommendation ITU-T X.509 (1993) | ISO/IEC 9594-8:1993, Information technology Open Systems Interconnection – The Directory: Authentication Framework.
- Recommendation ITU-T X.509 (1997) | ISO/IEC 9594-8:1998, Information technology Open Systems Interconnection The Directory: Authentication Framework.
- Recommendation ITU-T X.509 (2000) | ISO/IEC 9594-8:2001, Information technology Open Systems Interconnection The Directory: Public-key and attribute certificate frameworks.
- Recommendation ITU-T X.509 (2005) | ISO/IEC 9594-8:2005, Information technology Open Systems Interconnection The Directory: Public-key and attribute certificate frameworks.
- Recommendation ITU-T X.509 (2008) | ISO/IEC 9594-8:2008, Information technology Open Systems Interconnection – The Directory: Public-key and attribute certificate frameworks.
- Recommendation ITU-T X.509 (2012) | ISO/IEC 9594-8:2014, Information technology Open Systems Interconnection – The Directory: Public-key and attribute certificate frameworks.
- Recommendation ITU-T X.509 (2016) | ISO/IEC 9594-8:2017, Information technology Open Systems Interconnection The Directory: Public-key and attribute certificate frameworks.
- Recommendation ITU-T X.691 (2015) | ISO/IEC 8825-2:2015, Information technology ASN.1 encoding rules: Specification of Packed Encoding Rules (PER).
- ISO 4217:2015, Currency codes.
- ISO/IEC 9798-1;2010, Information technology Security techniques Entity authentication Part 1: General.
- ISO/IEC 9798-3:1998, Information technology Security techniques Entity authentication Part 3: Mechanisms using digital signature techniques.
- ISO/IEC 10646:2012, Information technology Universal Coded Character Set (UCS).
- ISO/IEC 11770-1:2010, Information technology Security techniques Key management Part 1: Framework.
- IETF RFC 2460, Internet Protocol, Version 6 (IPv6) Specification.
- Diffie, W., Hellman, M.E. (1976). New directions in cryptography, *IEEE Transactions on Information Theory*, IT-22, No. 6.

# SERIES OF ITU-T RECOMMENDATIONS

Series A	Organization of the work of ITU-T
Series D	Tariff and accounting principles and international telecommunication/ICT economic and policy issues
Series E	Overall network operation, telephone service, service operation and human factors
Series F	Non-telephone telecommunication services
Series G	Transmission systems and media, digital systems and networks
Series H	Audiovisual and multimedia systems
Series I	Integrated services digital network
Series J	Cable networks and transmission of television, sound programme and other multimedia signals
Series K	Protection against interference
Series L	Environment and ICTs, climate change, e-waste, energy efficiency; construction, installation and protection of cables and other elements of outside plant
Series M	Telecommunication management, including TMN and network maintenance
Series N	Maintenance: international sound programme and television transmission circuits
Series O	Specifications of measuring equipment
Series P	Telephone transmission quality, telephone installations, local line networks
Series Q	Switching and signalling, and associated measurements and tests
Series R	Telegraph transmission
Series S	Telegraph services terminal equipment
Series T	Terminals for telematic services
Series U	Telegraph switching
Series V	Data communication over the telephone network
Series X	Data networks, open system communications and security
Series Y	Global information infrastructure, Internet protocol aspects, next-generation networks, Internet of Things and smart cities
Series Z	Languages and general software aspects for telecommunication systems